

# Department of Education & Workforce

## CAREER TECHNICAL PLANNING DISTRICT REPORT CARD

### **Data Resources**

## JESSICA LAURIC

Office of Accountability
Ohio Department of Education & Workforce

January 2024





## **DATA RESOURCES**







Report Card Page

**Download Data** 

Secure Data Center





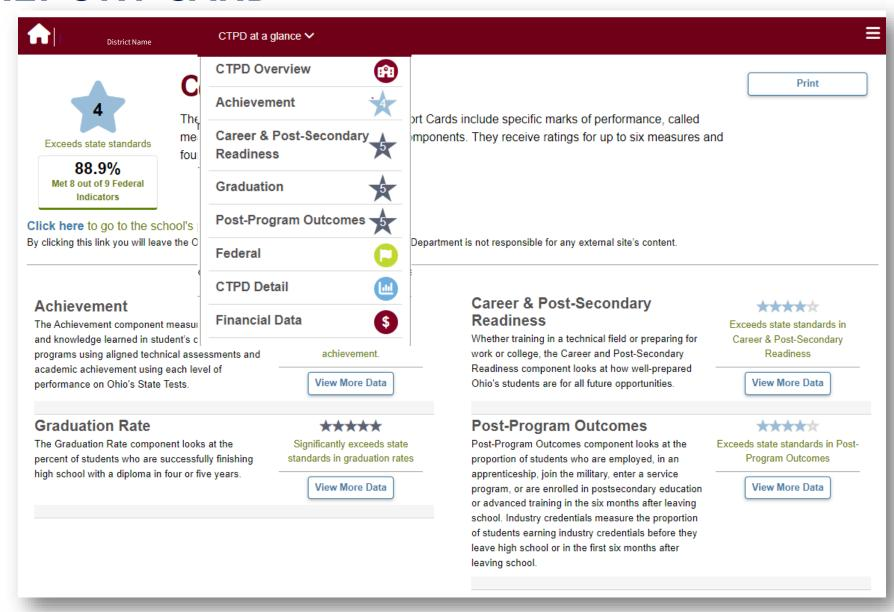
http://reportcard.education.ohio.gov

## REPORT CARD PAGE



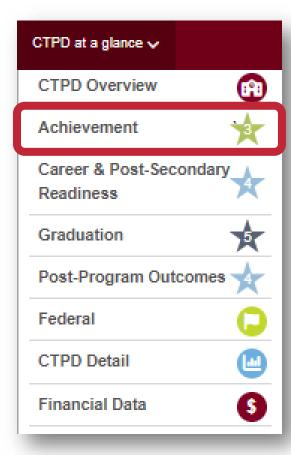


## CTPD REPORT CARD





## **ACHIEVEMENT**





Meets state standards in technical and academic achievement.

#### **Achievement**

The Achievement component measures the skills and knowledge learned in student's career-technical programs using aligned technical assessments and academic achievement using each level of performance on Ohio's State Tests.

#### **Technical Skill Attainment**

Technical Skill Attainment measures the proportion of students passing technical assessments. These assessments are designed to measure the skills and knowledge learned in a student's career-technical program.

71.4%
Overall Assessment Passage Rate

Participation Rate 96.1%

#### Performance Index

The Performance Index measures the test results of every student, not just those who score proficient or higher. This includes results in English language arts, mathematics, science and social studies. There are seven levels on the index and CTPDs receive points for every CTE concentrator who takes a test. The higher the achievement level, the more points awarded in the CTPD's index. This rewards CTPDs for improving the performance of all students, regardless of achievement level.

**70.9%**85.1 of a possible 120.0

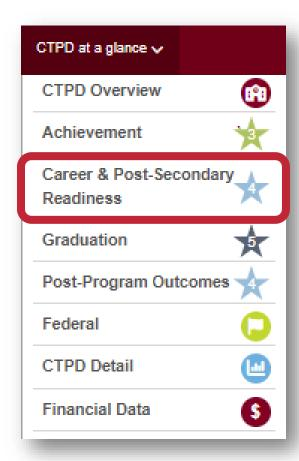
Calculation Pie Chart

Achievement Level	Pct of Students		Points for this Level		Points Received
Advanced Plus	8.0	Х	1.3	=	1
Advanced	13.4	X	1.2	=	16.1
Accomplished	15.2	x	1.1	=	16.7
Proficient	34.8	x	1.0	=	34.8
Basic	20	X	0.6	=	12
Limited	15.3	x	0.3	=	4.6
Untested	0.6	X	0.0	=	0.0

85.1



## CAREER & POST SECONDARY READINESS



#### \*\*\*\*

Exceeds state standards in Career & Post-Secondary Readiness

#### **Career & Post-Secondary Readiness**

Whether training in a technical field or preparing for work or college, the Career and Post-Secondary Readiness component looks at how well-prepared Ohio's students are for all future opportunities.

	Student Numbers		Points Earned
Number of students that completed one or more items from the Career & Post-Secondary List.	664	1	664.00
The number of "bonus" students that count an additional 0.33 bonus points each because they did the above and also completed at least one item from the Work-Based and Service Learning List.	115	0.33	37.95
The number of students that earned a combination of three emerging readiness measures from the following two categories with at least one measure completed from each category:  Career Tech & Advanced Coursework  Work-Based & Service Learning	83	1	83.00
The number of "bonus" students that count an additional 0.33 bonus points each because they completed three emerging readiness measures from the categories above and completed one additional measure from either list	69	0.33	22.77
The number of students that earned a combination of two emerging readiness measures from the two categories above.	544	0.67	364.48
The number of students that earned one emerging readiness measure from either of the categories above.	198	0.33	65.34
T.1.1 B.1.1			

\*\*\*\*

78.5%

**Graduation Cohort** 

1576

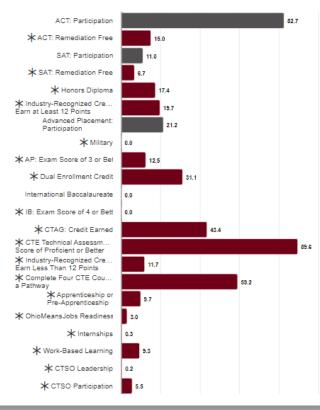
**Total Points** 

1,237.54

#### Graduation Ready College Ready

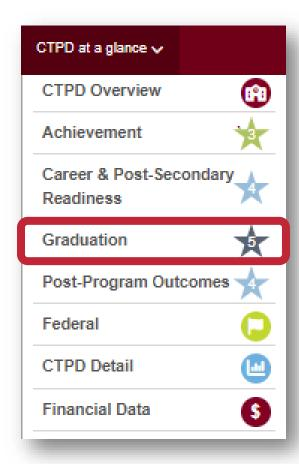
#### How Prepared was the Class of 2022?

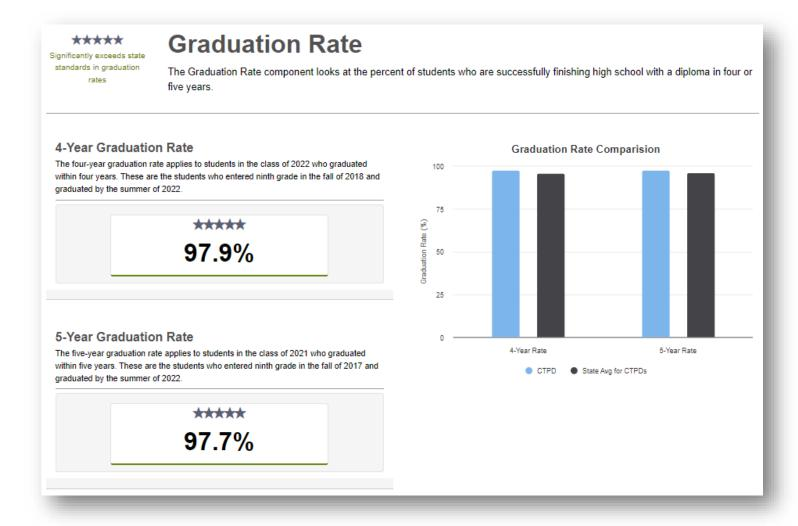
The measures that are included in the Career & Post-Secondary Readiness Component Percentage are indicated with a **n** bar and an asterisk. All other measures are reported for informational purposes only.





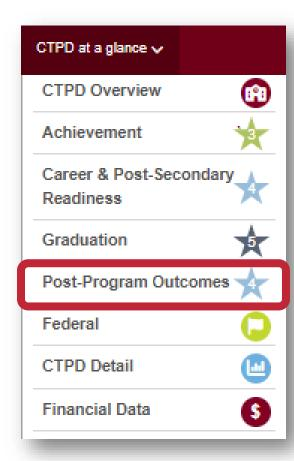
## **GRADUATION**

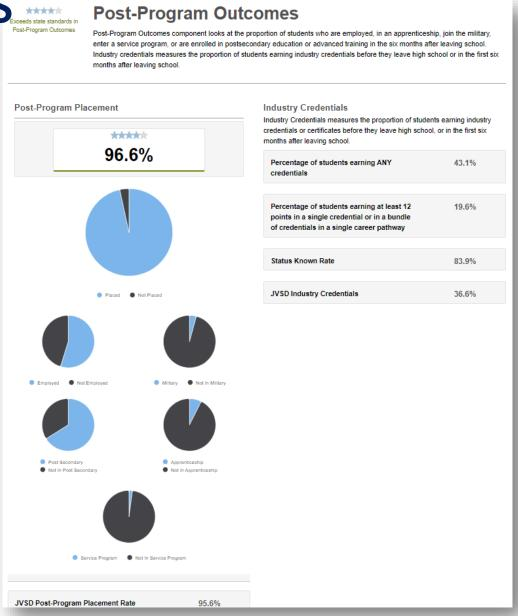






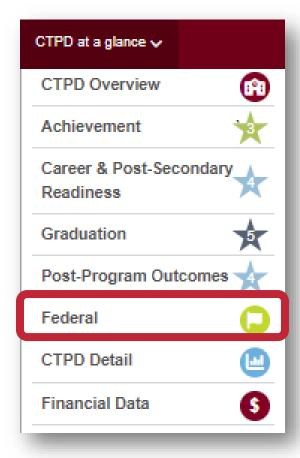
## POST PROGRAM OUTCOMES \*\*\*\*







### **FEDERAL**



#### **Federal Accountability Results**

Career-Technical Planning Districts are accountable to the U.S. Department of Education for nine measures as required by the Carl D. Perkins Career and Technical Education Act. Career-Technical Planning Districts have local targets for each of these measures. Full descriptions of the measures can be found on the Office of Career-Technical Education website.

#### Overview

88.9%

Met 8 out of 9 Federal Indicators

CTPD	Met/Not Met		
1S1: Four-Year Graduation Rate	97.9%	$\odot$	
1S2: Extended Graduation Rate	97.7%	$\odot$	
2S1: Academic Proficiency in	90.4	<b>⊘</b>	
English Language Arts	75.3%		
2S2: Academic Proficiency in	69.4	$\bigcirc$	
Mathematics	57.9%		
2S3: Academic Proficiency in	90.1	$\bigcirc$	
Science	75.1%		
3S1: Postsecondary Placement	98.6%	$\odot$	
4S1: Non-traditional Program Enrollment	20.9%	$\odot$	
5S3: Participated in Work- Based Learning	11.2%	$\otimes$	
5S4: Technical Skill Attainment	71.4%	<b>⊘</b>	

JVSD	
1S1: Four-Year Graduation Rate	97.9%
1S2: Extended Graduation Rate	97.0%
2S1: Academic Proficiency in English	85.5
Language Arts	71.2%
	61.3
2S2: Academic Proficiency in Mathematics	51.0%
	85.7
2S3: Academic Proficiency in Science	71.4%
3S1: Postsecondary Placement	95.6%
4S1: Non-traditional Program Enrollment	14.2%
5S3: Participated in Work-Based Learning	18.2%
5S4: Technical Skill Attainment	84.9%

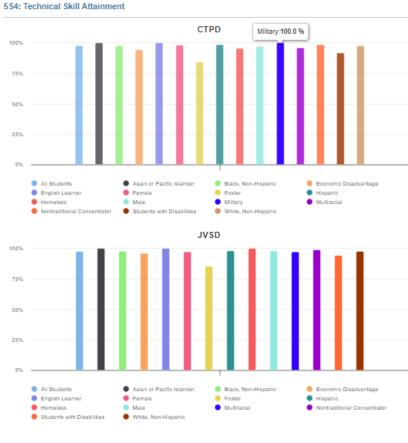
#### **Details of Measures**

1S1: Four-Year Graduation Rate 1S2: Extended Graduation Rate

2S1: Academic Proficiency in English Language Arts 2S2: Academic Proficiency in Mathematics

2S3: Academic Proficiency in Science 3S1: Postsecondary Placement

4S1: Non-traditional Program Enrollment | 5S3: Participated in Work-Based Learning





## DOWNLOAD DATA

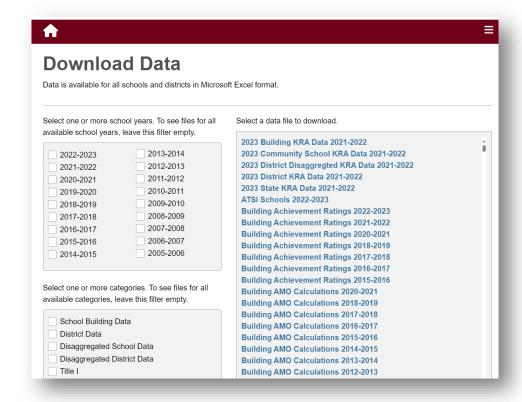




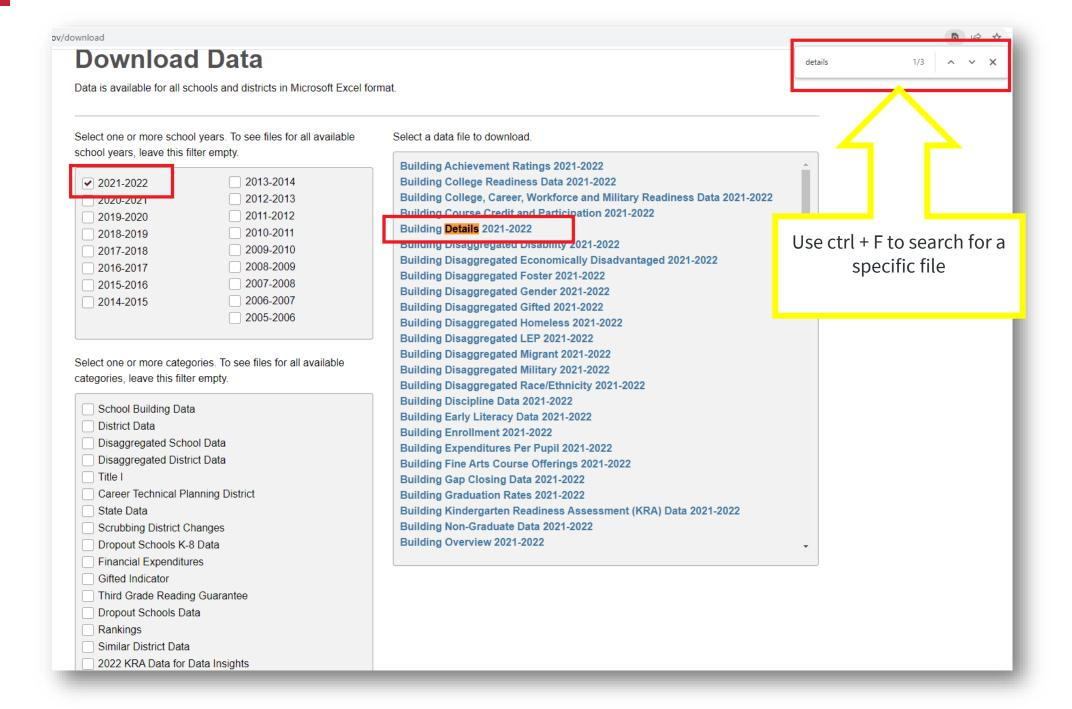
## **L** DOWNLOAD DATA

#### What is on the Download Data Page?

- Downloadable excel file for the past 18 years
- Ohio Report Card data for
  - Buildings
  - Districts
  - Community Schools
  - Career Technical Education
  - Dropout Prevention and Recovery Schools
- Federal Report Card data (used for federal school identification purposes)
- Similar district data, financial data, Kindergarten Readiness data, etc.









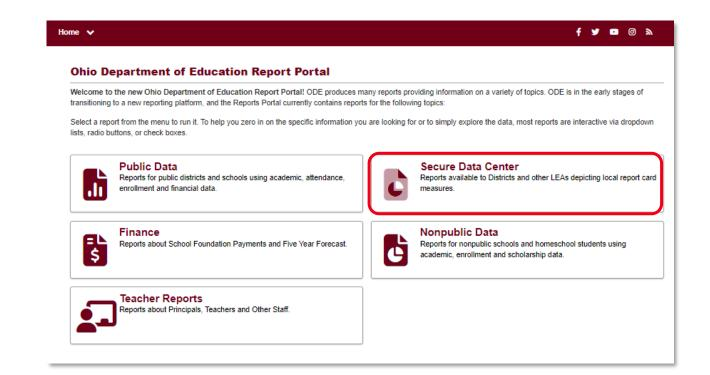
#### **Download Data** Data is available for all schools and districts in Microsoft Excel format. Select one or more school years. To see files for all available Select a data file to download. school years, leave this filter empty. CTE Grade Summary 2022-2023 2013-2014 CTE Grade Summary 2021-2022 2022-2023 CTE Grade Summary 2018-2019 2012-2013 2021-2022 CTE Grade Summary 2017-2018 2011-2012 2020-2021 CTE Grade Summary 2016-2017 2010-2011 2019-2020 CTE Grade Summary 2015-2016 2009-2010 2018-2019 **CTE Ratings 2022-2023** 2017-2018 2008-2009 **CTE Ratings 2021-2022** 2007-2008 2016-2017 CTE Ratings 2020-2021 2006-2007 2015-2016 CTE Ratings 2019-2020 2005-2006 2014-2015 CTE Ratings 2018-2019 **CTE Ratings 2017-2018** CTE Ratings 2016-2017 Select one or more categories. To see files for all available CTE Ratings 2015-2016 categories, leave this filter empty. CTE Ratings 2014-2015 CTE Ratings 2013-2014 School Building Data **CTE Ratings 2012-2013** District Data JVSD Rating Data 2012-2013 Disaggregated School Data Disaggregated District Data Title I Career Technical Planning District State Data



## **SECURE DATA CENTER**

#### What is on the Secure Data Center?

- A way for staff to review data submitted to the department
- Updated earlier than public data
- Available to school and district staff
- Accessed through OH|ID portal
- Must be assigned appropriate OEDS role





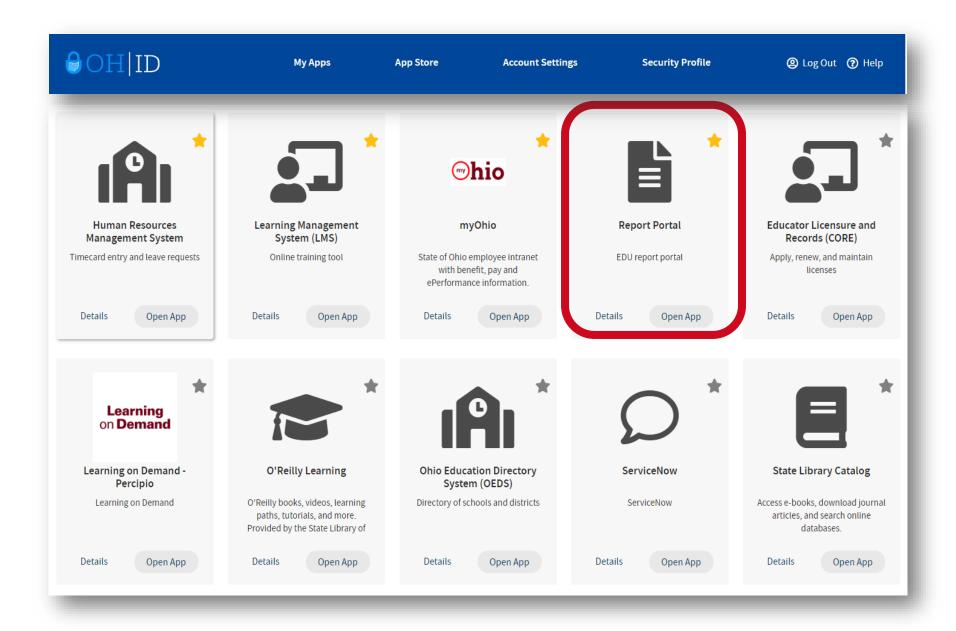


- Accessed through OH|ID portal
  - % OH ID Portal Help
- Must be assigned appropriate OEDS role
  - **Assigning Roles in OEDS**

New EMIS Coordinator Training
Resources

In-Person Training Day	Thursday, Aug. 10	Presentation (pdf)
EMIS Basics	Monday, Aug. 14	Recording
Data Collector	Wednesday, Aug. 16	Recording
Data Collector Reports	Wednesday, Aug. 16	Recording
Ohio District Data Exchange (ODDEX)	Friday, Aug. 18	Recording
Secure Data Center (SDC)	Monday, Aug. 21	Recording
Pulling It All Together	Tuesday, Aug. 22	Recording







## **SECURE DATA CENTER**

#### **Ohio Department of Education Report Portal**

**Welcome to the new Ohio Department of Education Report Portal!** ODE produces many reports providing information on a variety of topics. ODE is in the early stages of transitioning to a new reporting platform, and the Reports Portal currently contains reports for the following topics:

Select a report from the menu to run it. To help you zero in on the specific information you are looking for or to simply explore the data, most reports are interactive via dropdown lists, radio buttons, or check boxes.



#### **Public Data**

Reports for public districts and schools using academic, attendance, enrollment and financial data.



#### **Secure Data Center**

Reports available to Districts and other LEAs depicting local report card measures.



#### Finance

Reports about School Foundation Payments and Five Year Forecast.



#### Nonpublic Data

Reports for nonpublic schools and homeschool students using academic, enrollment and scholarship data.



#### **Teacher Reports**

Reports about Principals, Teachers and Other Staff.



### CTPD LOCAL REPORT CARD



#### **District Local Report Card**

District report depicting report card measures.



#### District Local Report Card (ITC)

District report depicting report card measures.



#### School Local Report Card

School report depicting report card measures.



#### School Local Report Card (ITC)

School report depicting report card measures.



#### **Dropout Recovery Program Report Card**

Dropout Recovery Program depicting report card measures for Dropout Recovery Community Schools.



#### Dropout Recovery Program Report Card (ITC)

Dropout Recovery Program depicting report card measures for Dropout Recovery Community Schools.



#### CTPD Local Report Card

CTPD report depicting report card measures.



#### School Local Report Card (Sponsors)

School report depicting report card measures.



#### **Similar Districts**

Ohio's Local Report Card starts with any given district and identifies up to 20 districts that are most similar according to certain criteria.

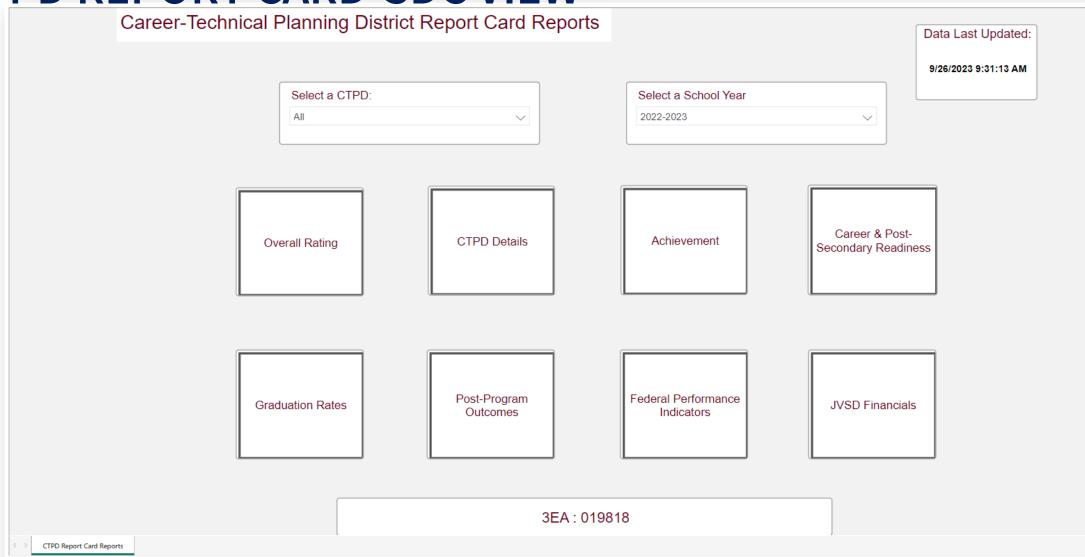


## Dropout Recovery Program Report Card (Sponsors)

Dropout Recovery Program depicting report card measures for Dropout Recovery Community Schools.

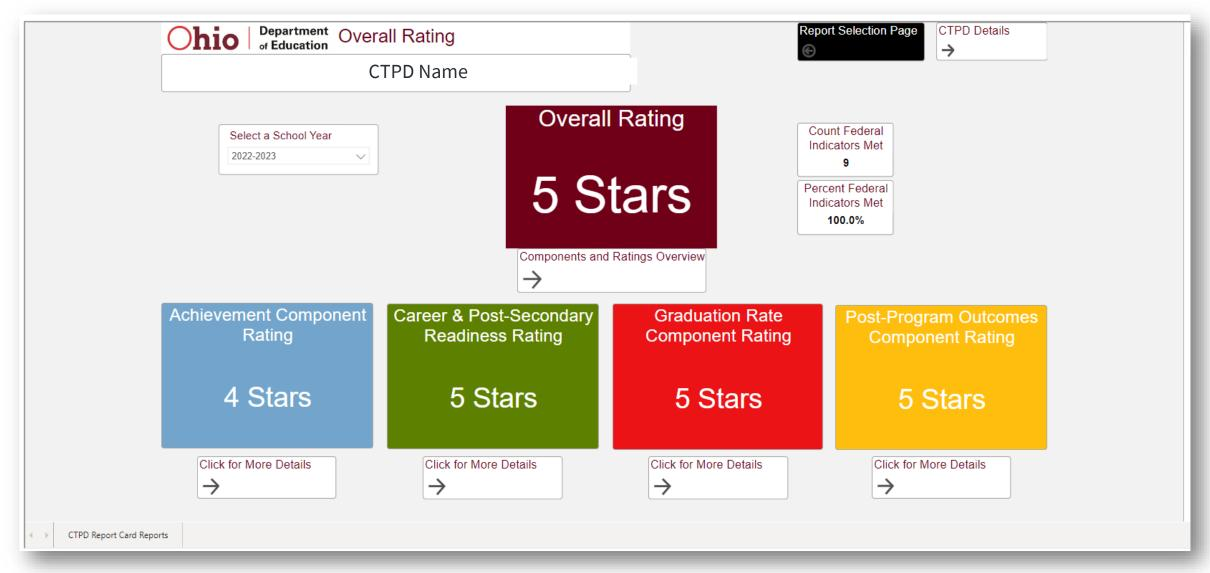


## **CTPD REPORT CARD-SDC VIEW**





## **OVERALL RATING- SDC VIEW**





## SDC REPORTS AND STATUS OF REPORTS

- Status Is report ready?
- Notes- What school year's data available

#### **SDC Reports and Status of Reports**

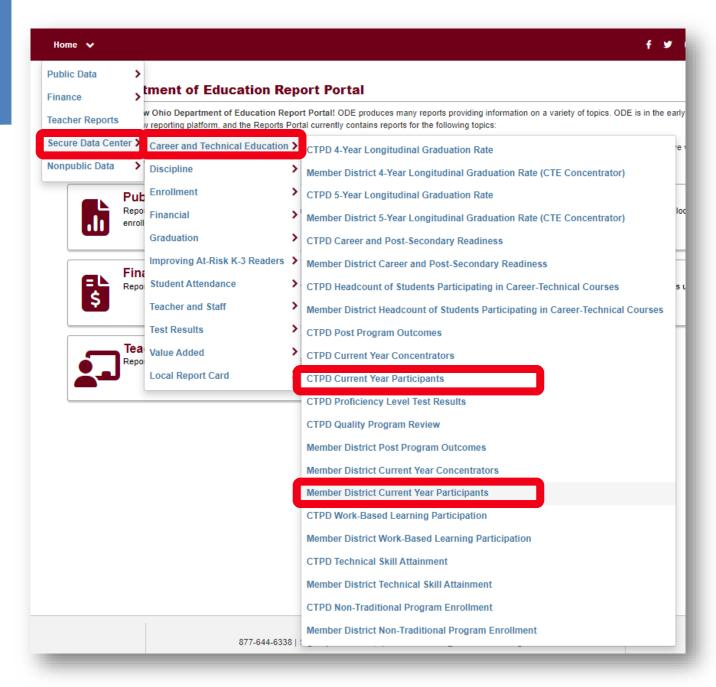
Reports listed below are available through the Ohio Department of Education's Report Portal.

Report Status Last Updated: September 21, 2023

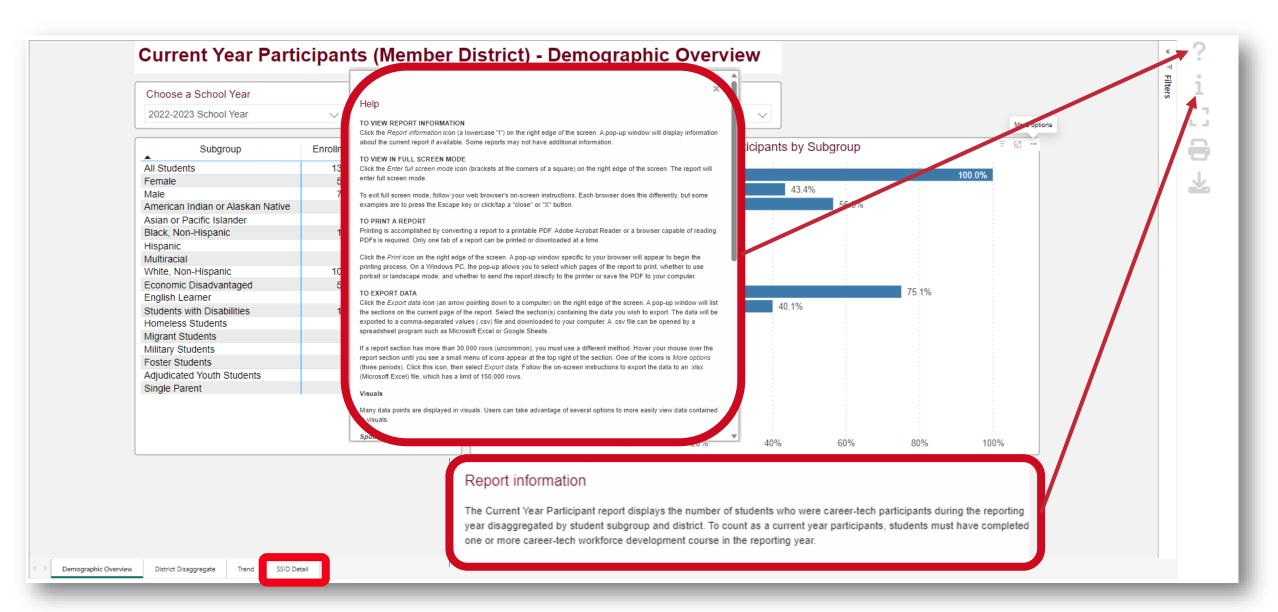
Tile Name	Report Name	Status	Notes	
Local Report Card	District Local Report Card	Ready		
	School Local Report Card	Ready	Data from 2019 - 2023	
	Dropout Recovery Program Report Card	Ready		
	CTPD Local Report Card	Ready	Data from 2019 - 2023	
Student Attendance	District Absenteeism and Attendance	Ready	-Data from 2019 - 2023	
	School Absenteeism and Attendance	Ready		
Enrollment	District Enrollment	Ready		
	School Enrollment	Ready		
	District Gifted Enrollment	Ready	Data from 2019- 2023	
	School Gifted Enrollment	Ready		
Financial	District Expenditures	Ready	-Data from 2019 - 2022	
	School Expenditures	Ready	Data (1011) 2019 - 2022	
	Revenue	Not Ready		
	.1		I .	



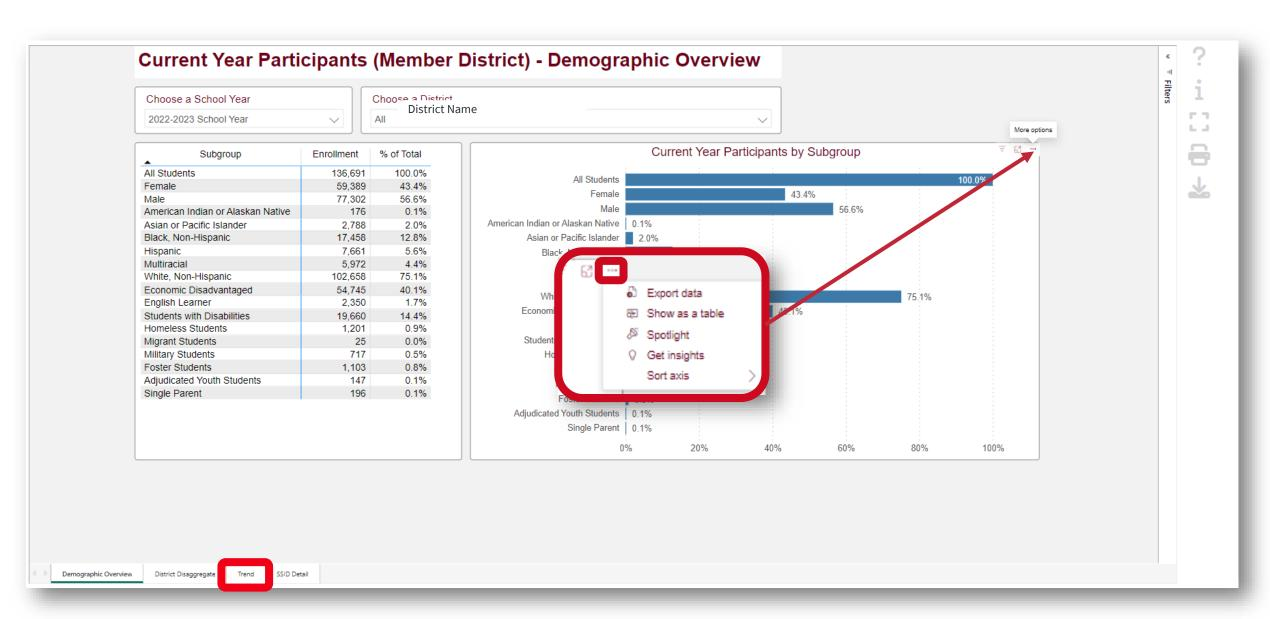
## **Student Populations**





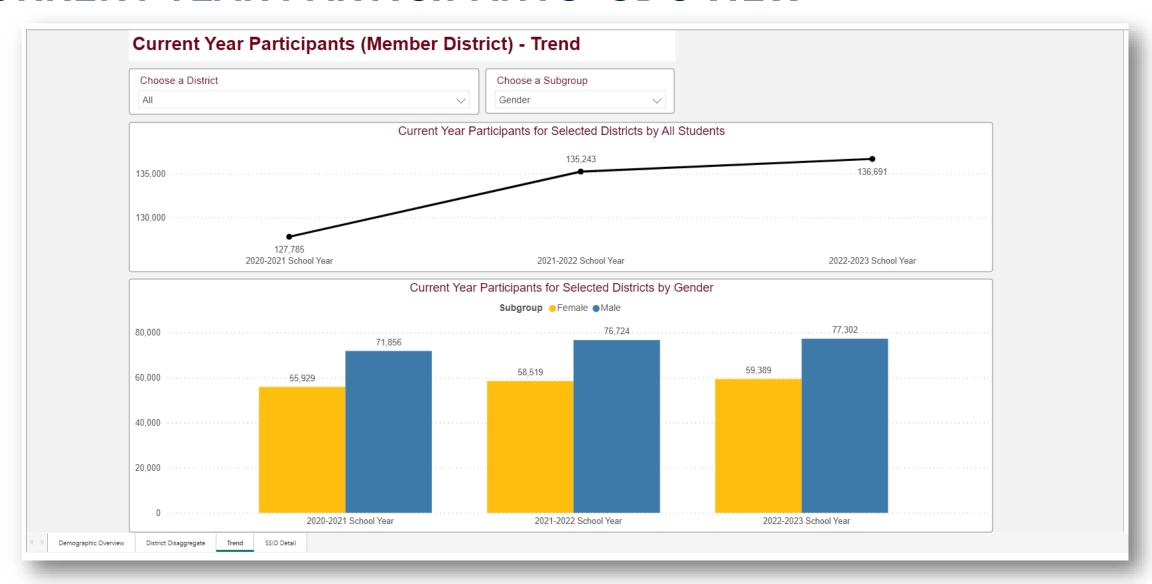






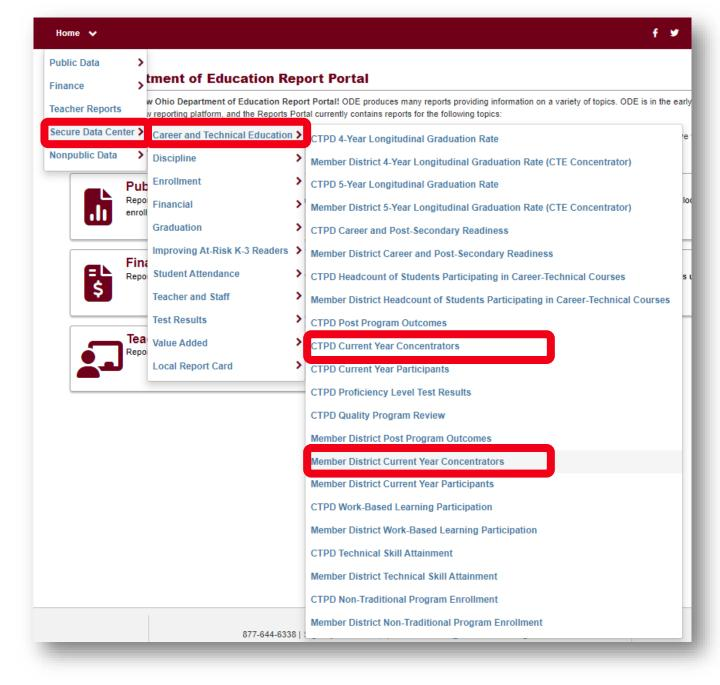


## **CURRENT YEAR PARTICIPANTS- SDC VIEW**



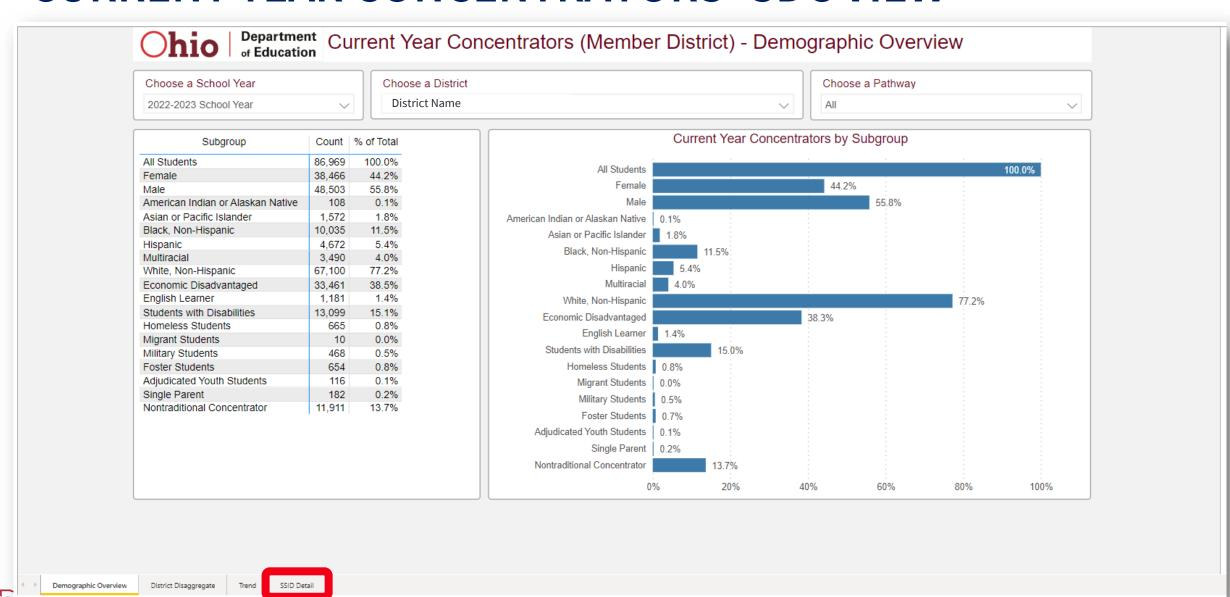


## CURRENT YEAR CONCENTRATORS

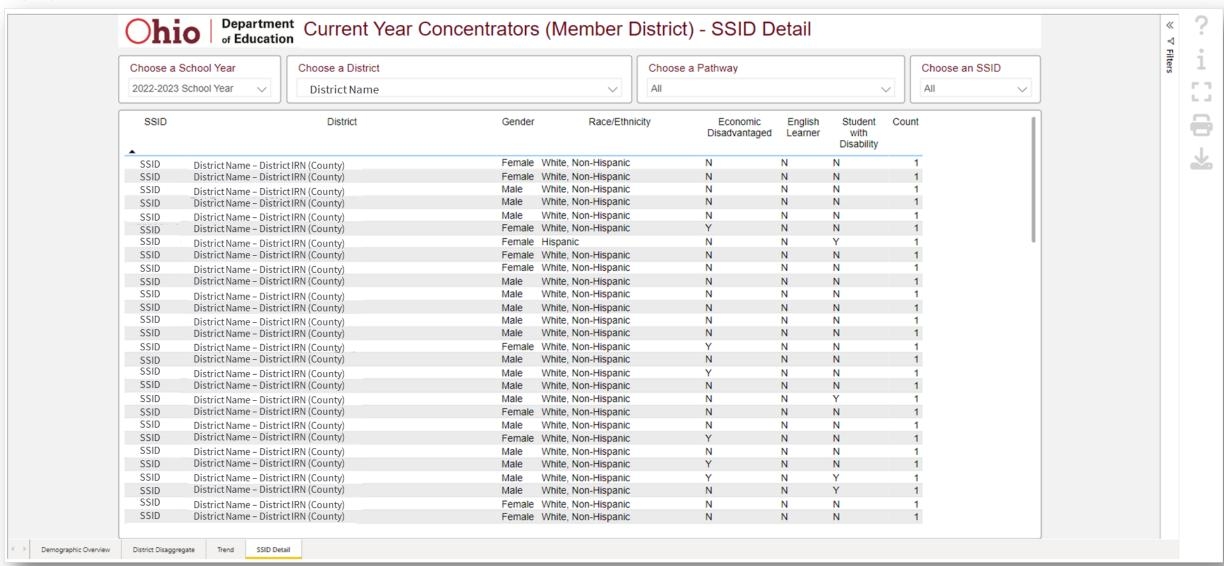




## **CURRENT YEAR CONCENTRATORS- SDC VIEW**

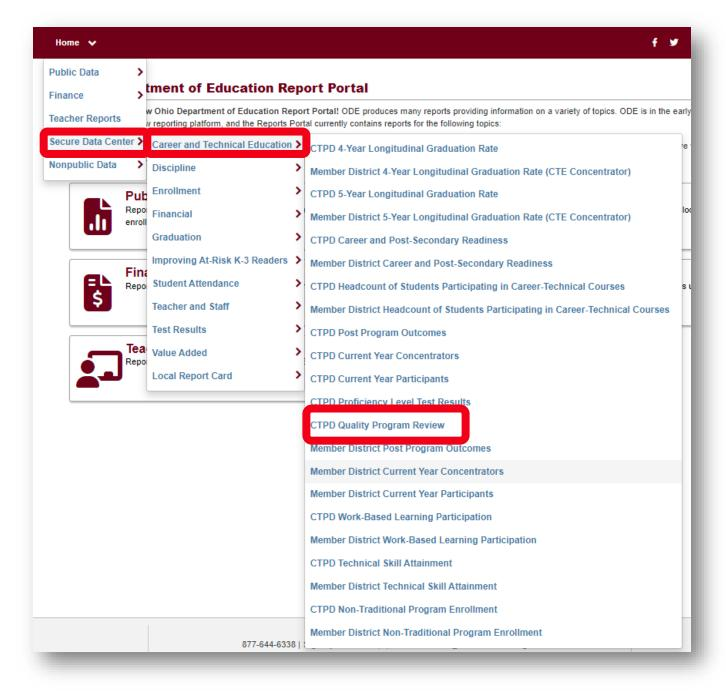


## **SSID DETAIL**



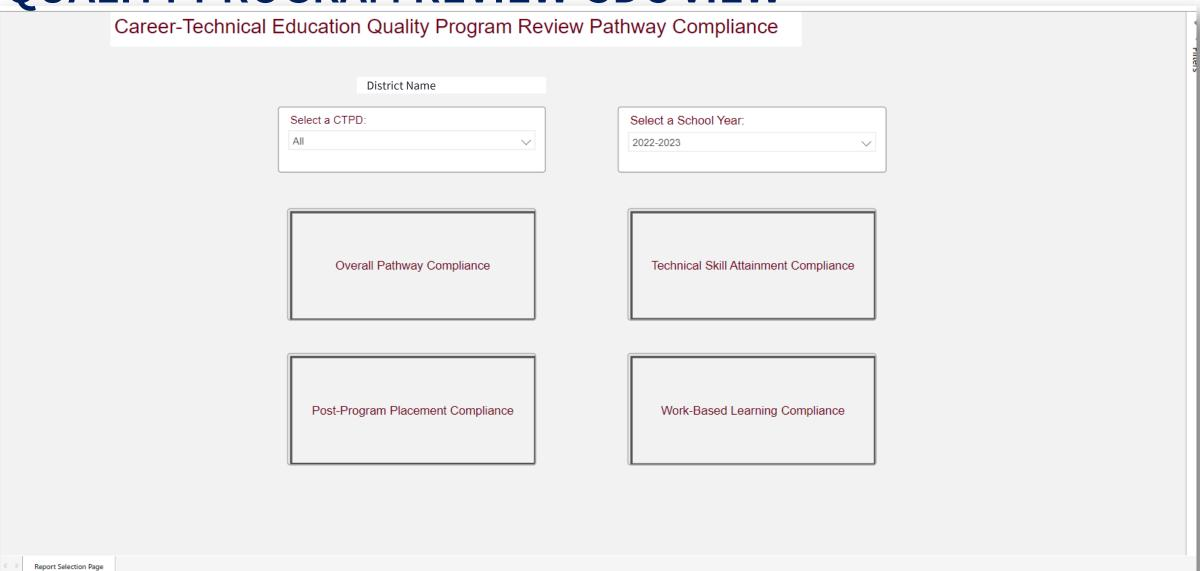


## CTPD QUALITY PROGRAM REVIEW





## **QUALITY PROGRAM REVIEW-SDC VIEW**





## **DATA RESOURCES**







Report Card Page	Download Data	Secure Data Center
Public Access	Public Access	No Public Access
View report card for any district or building.	View data for every district/building for a single year.	Access through OH ID: Report Portal. Critical to check for report card purposes. Access student level information.





## **LINKS**

- Report Card Website
- **Report Card Resources**
- **Download Data**
- % OH ID Portal Help
- % Assigning Roles in OEDS
- % New EMIS Coordinator Training Resources
- % How to Get Help with EMIS Reporting



## CONTACT

Please contact the Office of Accountability with additional

questions: accountability@education.ohio.gov



