

Department of Education & Workforce

SUPPORT SCHOOLS TOOL

Office of School and District Improvement

January 2024



WELCOME TO THE SUPPORT SCHOOLS TOOL WEBINAR

- Welcome and Introductions
- Why the Support Schools Tool?
- User Updates
- Who and When
- How to Access
- Resources and Questions




OFFICE OF SCHOOL AND DISTRICT IMPROVEMENT

- Bryan Hoynacke- Associate Director
- Rachel Hand- Continuous Improvement Coordinator
- Case Managers
 - Shelley Beard
 - Phil Latessa
 - Kate Schaefer
 - Pamela Szegedy
 - Steve Tate

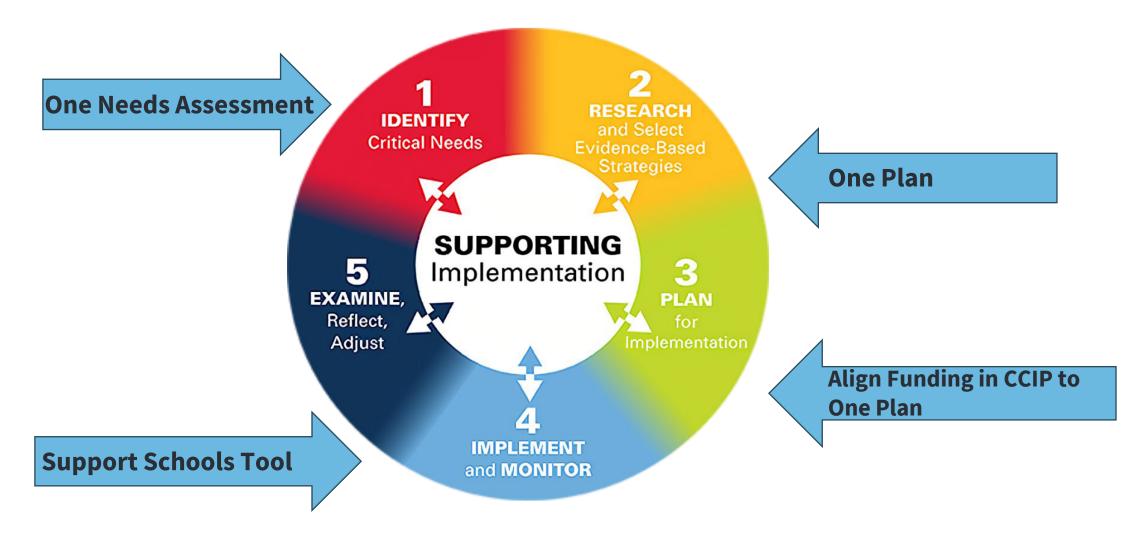


THE WHY OF THE SUPPORT SCHOOLS TOOL





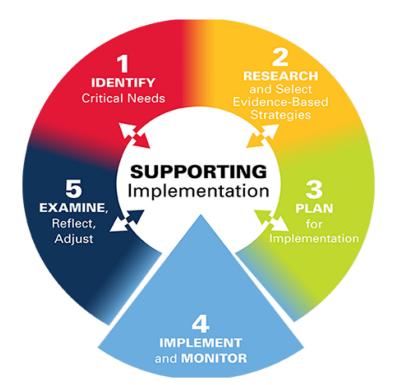
OIP AND ED STEPS





THE WHY OF THE SUPPORT SCHOOLS TOOL

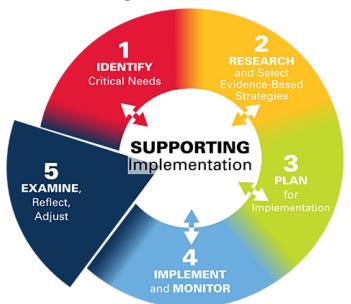
- Using the tool helps teams to:
 - Use data to track the implementation of their One Plan.





THE WHY OF THE SUPPORT SCHOOLS TOOL

- Using the tool helps teams to:
 - Identify what's working to improve student outcomes.
 - Identify where to make adjustments.





CRITICAL COMPONENTS

 Authentic reflection by leadership teams about the implementation of the One Plan they developed in the Spring of 2022.

 Meaningful and high-quality feedback from districts and Sponsors to their identified CSI Schools and from State Support Teams and the Department collaboratively that will support CSI identified schools in making additional progress.



RECENT USER UPDATES

- Tool can be accessed from the ED STEPS Dashboard.
- Alignment of reflection questions more directly to the One Plan.
- Two Separate Surveys for Grants Monitoring and One Plan Monitoring as seen in the Monitoring Tile: "Improvement and Innovation Grants and Support Schools Tool".



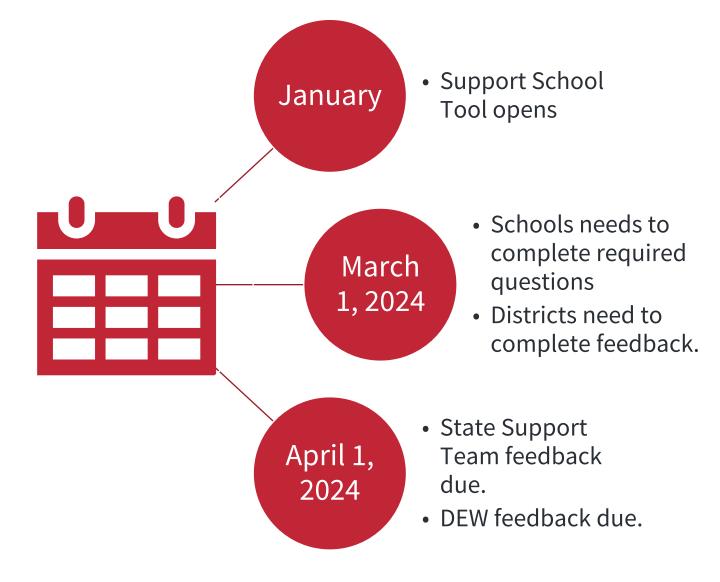
WHO IS REQUIRED TO COMPLETE THE SUPPORT SCHOOL TOOL?

- Any school or district may use the Support Schools Tool.
- Cohort 2 CSI identified schools are required to respond to all survey questions.
- Cohort 2 ATSI identified schools who were also previously identified as Focus and Warning have 5 required questions but may answer all questions.
- Districts with a CSI identified school(s) are required to provide feedback for those school's responses.
- Sponsors are encouraged to provide feedback to CSI identified community school responses.



WHAT IS THE DEADLINE FOR THE SUPPORT SCHOOLS

TOOL?





TECHNICAL NAVIGATION



OEDS Roles



Access Support Schools Tool



Navigation and Submitting

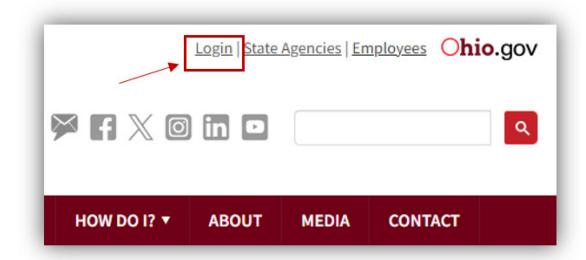


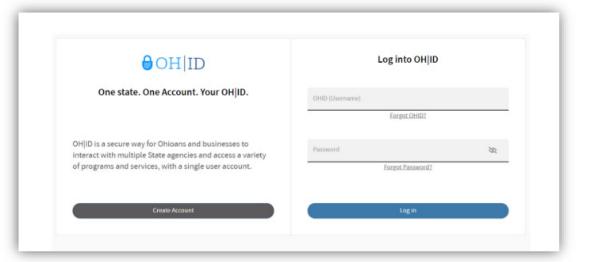
OEDS ROLES

- Superintendent grants access via district's OEDS Organization Administrator
- <u>District Level Roles</u>
 - Data Entry- Compliance or Data View- Compliance
 - Superintendent or Superintendent Designee
- School Level Roles
 - Principal
 - Assistant Principal
 - Data Entry-Compliance
 - Data View-Compliance
- Community School Roles
 - Primary Contact School Sponsorship
 - Secondary Contact School Sponsorship




HOW TO ACCESS THE SUPPORT SCHOOLS TOOL








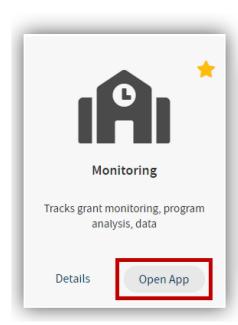
OPTION 1: ED STEPS TILE ACCESS



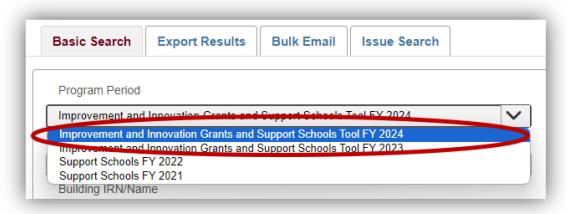




OPTION 2: MONITORING TILE ACCESS

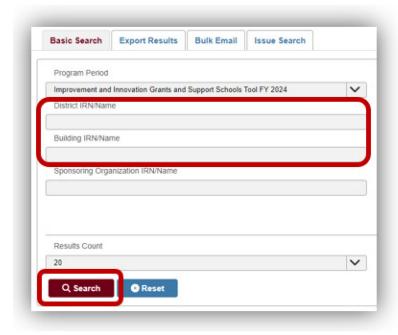


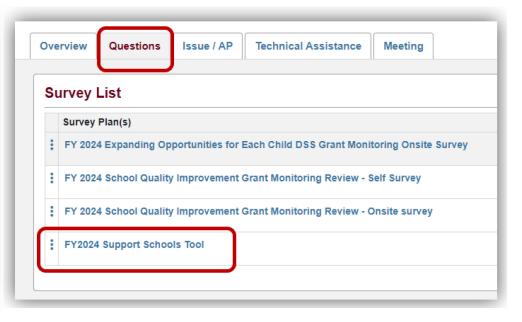






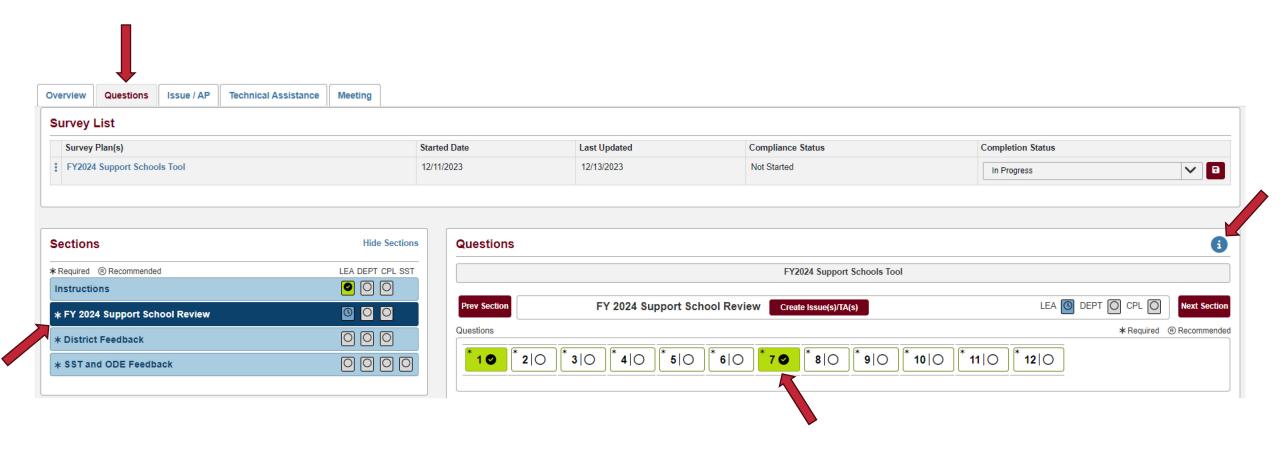
OPTION 2: MONITORING TILE ACCESS





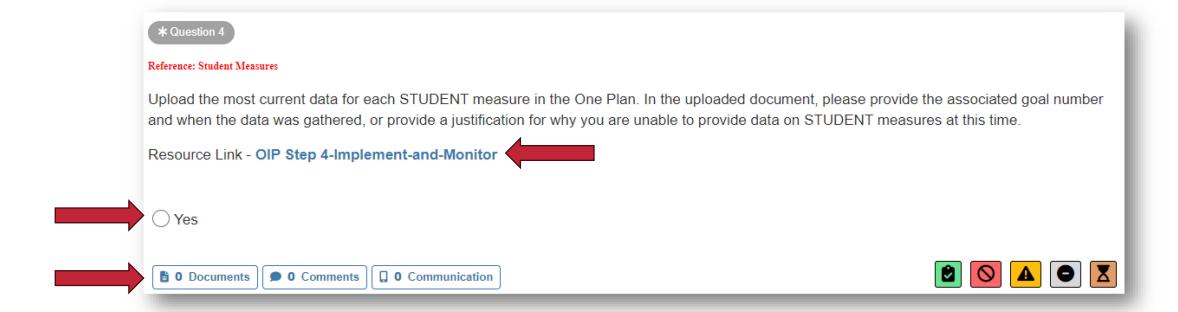


NAVIGATING THE TOOL



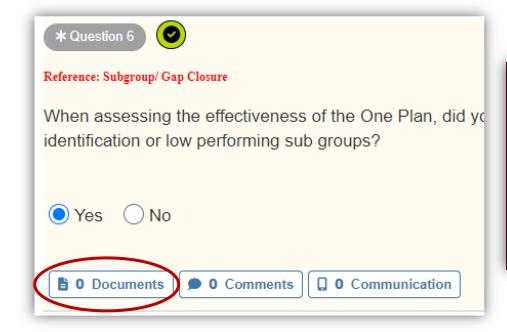


QUESTIONS





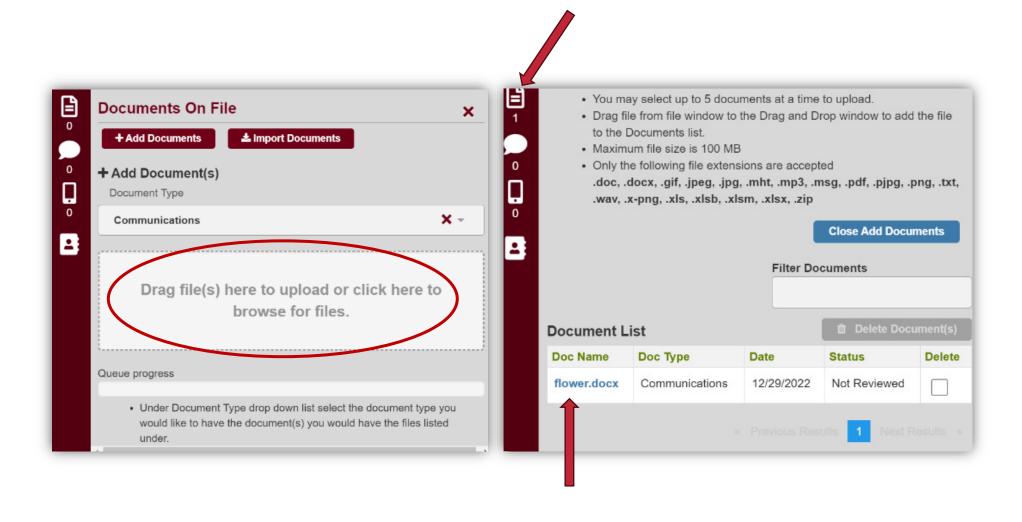
UPLOADING DOCUMENTS





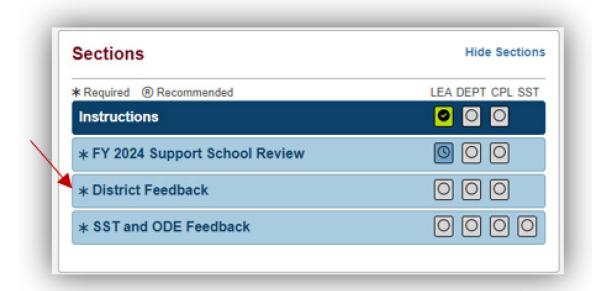


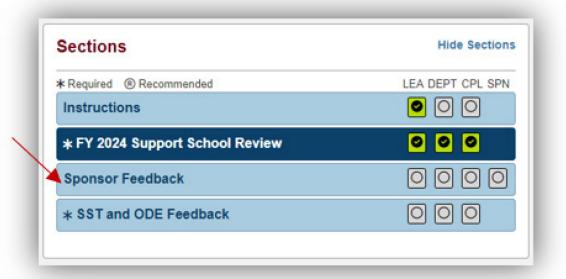
UPLOADING DOCUMENTS





DISTRICT AND SPONSOR FEEDBACK







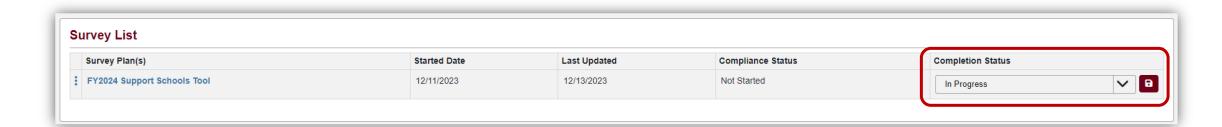
DISTRICT OR SPONSOR FEEDBACK EXAMPLE

Describing the method for evaluating literacy and math curriculum and instruction would have been beneficial to capture the expectations and what's next from the building leadership review that was uploaded. (Great reflective piece!) Data from Achieve 3000 is used to evaluate the effectiveness of the literacy program. Students have made significant gains utilizing the program. Data from Imagine Learning is used to evaluate the effectiveness of the math program. Teachers utilize individualized, peer-to-peer and small group instruction, graphic organizers, note-taking/summarizing and supplemental text to further support and monitor students' performance in online programming for both reading and math. A data analysis was presented on student growth identify which grade levels performed at or above projected growth. What adult indicators are used to analyze the progress of the program? Based on the math and data strategies, students are not making the significant gains compared to reading, so what adjustments will be made to increase student achievement for math? What other strategies are discussed in the BLT? What professional development opportunities are made available to teachers to help assist in the fundamental development of students? How will the professional development strategies be monitored and evaluated for effectiveness? The BLT has captured a data review for each side, a discussion of the effectiveness of strategies, gaps in the online programming, aligning lessons to OST blueprints and a reflection and adjustment to team processes.



SUBMITTING THE SUPPORT SCHOOLS TOOL

- Don't forget to save and submit.
- Schools will not be able to submit if:
 - a) Required questions are not completed.
 - b) A Priority School's district team has not provided feedback.





REMINDERS FOR LEADERSHIP TEAMS

- Complete the tool collaboratively with variety of stakeholders.
- Gather data related to each area addressed in the tool.
- Provide documentation to support multiple responses.
- Have the One Plan printed or on a separate screen.
- Upload data without personally identifiable information.



SUPPORT SCHOOLS TOOL ASSISTANCE

- Reach out to your <u>State Support Team</u>
 - Regional Specialist
- Check the Support Schools Tool website
- Open office hours on Tuesday, February 13, 2024 from 12:00 PM to 1:00 PM
 - Please register for the open office hours using this <u>link</u>.



QUESTIONS AND ANSWERS

Unmute Type in Chat Use Microsoft Form



QUESTIONS?

EDUCATION.OHIO.GOV







Department of Education & Workforce

EDUCATION.OHIO.GOV