# ENROLLMENT REPORT EXPLANATION (.TXT\_CCYYK\_STU\_ENROLLMENT)

**Education Management Information System (EMIS)** 



**Revision Date February 9, 2012** 

Prepared by ITO - DATA QUALITY AND GOVERNANCE

#### **Table of Contents**

REVISION HISTORY	3
REPORT OVERVIEW	3
GENERAL DESCRIPTION AND SIGNIFICANCE	
TIPS FOR READING THIS DOCUMENT	
REPORT NAME AND TIMING	4
ODE PROCESSING	4
PROCESS DESCRIPTION	4
Data Source	
Submitted Data Used in Report	5
Report Selection Criteria	5
REPORT SAMPLE	6
HEADER INFORMATION	6
DETAIL INFORMATION	
CALCULATIONS	
STUDENT PERCENT OF TIME	
ERROR DETECTION AND CORRECTION	10
KEY DATA CHECKS	11
INDEX	



#### **Revision History**

The revisions to this document listed in the table below.

<b>Revision Date</b>	Owner/Source	Description of Change
July 17, 2006		Changed to new format, based on 2001K report
		explanation; valid for FY07 October(K) reporting
		period
November 15, 2006	IPM, ODE	Added further explanation of first section, counts by
		grade
August 13, 2007	IPM, McKeand	Added OSHAA and 1Z
October 1, 2008	IPM, ODE	Removed deleted grade codes, included Feb reports, FS
		record elements
December 1, 2009	IPM, ODE	Added new ethnic code, changed logo, removed Feb
February 8, 2012	DQG, ODE	Removed OHSAA count references since participation
		eligibility percentage not available for calculation,
		removed "3","4","5" AH Status codes from criteria list
		since they don't exist.

#### **Report Overview**

#### General Description and Significance

The Enrollment Report includes Enrollment Head Counts and Student % of Time data for each building within a district, as well as a district summary. The STUDENT % OF TIME element indicates the average percentage of time during the district's count week the student participates in any instruction provided *by the district*. Student enrollment is a head count of all students enrolled during the first full week of October in reporting period K.

An **enrolled student** is defined in Division C of Section 3317.03 of the Ohio Revised Code as: "For purposes of state funding, "enrolled" persons are only those pupils who are attending school, those who have attended school during the current school year and are absent for authorized reasons, and those handicapped children currently receiving home instruction."

This report is created for district/buildings to verify student enrollment data during the October count week, as reported to ODE via EMIS. The accuracy of these data is critical. Districts should report data that accurately reflect what is occurring in a building/district.



In October, the currently reported student headcount and FTE is compared to the prior year's data.

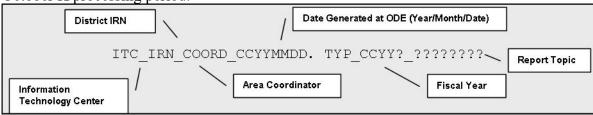
#### Tips for Reading This Document

- EMIS data elements are written in SMALL CAPITAL LETTERS.
- Report field names are written in **BOLD SMALL CAPITAL LETTERS**.
- Options (values) for each data element are indicated in *ITALICIZED CAPITAL LETTERS* and are enclosed in quotation marks .
- Record names are displayed in *italicized bold letters*.
- File names are displayed in **CAPITALIZED BOLD LETTERS**.
- CCYYP denotes the century and year and processing period.

#### Report Name and Timing

The file name for the report is:

(ITC\_IRN\_COORD\_CCYYMMDD.TXT\_CCYYK\_STU\_ENROLLMENT); its components are described below. Reports are produced for all city, exempted village, and local school districts, community schools, Joint Vocational School Districts, and Educational Service Centers (ESCs) based on data submitted via EMIS during the October K processing period.



ODE Processing

#### **Process Description**

These data are submitted by the districts as *student demographic* and *student standing*, *student attributes—effective date*, *student attributes—no effective date* records. The aggregation produces the **ASSG** file and does processing such as determining if the student is enrolled or not enrolled, computing FTE and age factors. Fatal or warning error messages are generated for invalid combinations of data.

#### Data Source

The student demographic and student standing, student attributes—effective date, student attributes—no effective date records as aggregated into the ASSG file furnish this year's report data. The prior year's data come from a files maintained by ODE. OEDS is used for describing the building and district attributes listed at the top of each report page.



#### **Submitted Data Used in Report**

<b>Element Name</b>	Record Field #	File Name	Special Notes
BUILDING IRN	FS160	Student standing	ASSG:A1030
LEGAL DISTRICT OF	FS150	student standing	<b>ASSG:</b> A1055
RESIDENCE		_	
EFFECTIVE END DATE	FS090	student standing	
WITHDRAW REASON	FS100	student standing	
GRADE LEVEL	FD090	student attributes-effective	ASSG: A1250
		date	
RACE	GI090	student demographic	<b>ASSG</b> : A1260
GENDER	GI080	student demographic	<b>ASSG</b> : A1270
STUDENT PERCENT OF	FS120	student standing	
TIME			
HOW RECEIVED	FS180	student standing	<b>ASSG</b> : A1050, 2 <sup>nd</sup>
			character
HOW RECEIVED IRN	FS190	student standing	<b>ASSG:</b> A1051
INDICATOR			
SENT REASON	FS200 or FS230	student standing	
SENT TO IRN	FS210 or FS240	student standing	
BUILDING NAME		OEDS	
DISTRICT NAME		OEDS	
DISTRICT COUNTY		OEDS	
AREA COORDINATOR		OEDS	
ITC		OEDS	

#### **Report Selection Criteria**

The aggregation process applies the following criteria:

- Students with ADMISSION DATE <= last day of count week and WITHDRAWAL DATE (EFFECTIVE END DATE <> "000000000" AND WITHDRAW REASON <> "\*\*") = 0
  OR
- WITHDRAWAL DATE <= ADMISSION DATE

OR

 WITHDRAWAL DATE => ADMISSION DATE and WITHDRAWAL DATE => first day of week are included

The report program itself uses the following selection criteria: Beginning with FY09, these named elements will be created from the FS, FD, FN records. Students who:

- Have a STATE EQUIVALENT GRADE LEVEL = "PS", "KG", "01", "02", "03", "04", "05", "06", "07", "08", "09", "10", "11", "12", "13", "23" AND;
- Have [Student Percent of Time > 0] **OR** resident students attending an ESC, JVS or a post-secondary institution [ATTENDING/HOME DISTRICT IRN INDICATOR = "23", "24", "25", "33", "34", and "35"], **AND**
- Have [Attending Home status=1X]
- EXCEPT omit 16, 1F and 1I.



#### **Report Sample**

Each building in a district will have a report page. Once all of these have been created, the district summary page will be created. See <u>Report</u> Sample.

#### Header Information

The first area of the header describes information about the report generation. The upper left section names the program from which the report was generated. The middle information identifies the producer of the report and the report title. The upper right section states the page number and the date on which the report was generated.

The second area of the header pertains to the recipient of the report. It identifies the district for which the report was produced, its IRN and COUNTY, the ITC and AREA COORDINATOR of the district.

That is followed by column headers indicating the data described on each detail line.

#### **Detail Information**

After data are received at ODE, the ASSG data files from prior years are recreated, establishing the two-character Attending Home Status Codes, the Attending Home Indicator, the Attending Home IRN, and other values needed for the report criteria. Reports are generated in the following manner:

- 1. Student head count subtotals are generated in groupings by GENDER and STATE EQUIVALENT GRADE LEVEL for this school year and subtotaled by grade level only for the prior school year. The subtotals are summed to achieve a total head count or total enrollment.
- 2. Data in the Student % of Time element are subtotaled in groupings by GENDER and STATE EQUIVALENT GRADE LEVEL for the current school year; and subtotaled by grade level only for the prior school year. The subtotals are summed to achieve the total Student % of Time, which would be a sum of the average percentage of time during the district's count week each student participates in any instruction provided by *the district*.
- 3. Student head count subtotals are generated in groupings by RACIAL/ETHNIC CATEGORY for the current and prior school years. The subtotals are summed to achieve a total head count or total ethnic enrollment.
- 4. The % of students in the total student enrollment included in each ethnic category is calculated for each category. The percentages are summed. (Total should equal 100%.)
  - NOTE: If there is only one student in a category, and there is a large total enrollment, causing the % to be less than .1%, the percentage in that category will be forced to .1%



- 5. Subtotals of STUDENT % OF TIME are generated for attending students by STUDENT STATUS code.
- 6. Subtotals of STUDENT % OF TIME are generated for resident students instructed elsewhere by ATTENDING/HOME IRN INDICATOR.

Subtotals of STUDENT % OF TIME are generated for students in three-way situations by ATTENDING/HOME IRN INDICATOR.

\*Three-way situations refer to situations in which a student is instructed by personnel from more than two districts/entities

- 1. If students in grades 9, 10, or 11 are instructed in a building, a message will appear in the "information messages" section of the report that includes a total head count of students enrolled in grades 9, 10, 11 and assigned grade level "UG" by gender. There will be a separate total for females and for males.
- 2. If the total number of resident students instructed by the reporting district [STUDENT STATUS = '0'] is fewer than 80%, a warning message will appear in the "INFORMATION MESSAGES" section of the report. This is a tolerance check. The data may be correctly reported, but the likelihood is minimal for a district to have an enrollment of which fewer than 80% are resident students. If fewer than 80% of enrollment is truly resident students, disregard this message. If not, this message alerts districts to check their data.
- 3. If the total number of resident students instructed elsewhere [ATTENDING/HOME IRN INDICATOR = 1, 2, 3, 4, 5, 6, 7, 8, 9, C, E, P, S, T, W] is greater than 20% of total enrollment, a warning message will appear in the "INFORMATION MESSAGES" section of the report. This is another tolerance check. If there actually are more than 20% of resident students attending elsewhere, disregard this message. If not, this message alerts districts to check their data.

There are seven sections on each page. Each section is labeled in the diagram below with a number, and a sample page is described below.

C:\Users\10184100\Downloads\Enrollment.doc





#### the current and previous year) 3. Informational messages will appear for all buildings/districts if enrollment tolerance limits are not met. (ODE checks the data to see if 1. 2007-2008 October 2. 2006-2007 October the % of resident students enrolled in the district, and the % of resident Head count and Head count and students educated elsewhere falls within reasonable limits will appear Student % of Time by Student % of Time by for buildings with students in grades 9, 10, and 11. grade level and gender. grade level. PROGRAM: ENROLL=2001K enartment of Education PARTMENT OF EQUICATION SYSTEM SEMENT INFORMATION SYSTEM SENT - FIRST FULL WEEK OF OCTOB MINISTER MINISTER OF OCTOB LINES BEFORET EDUCATION MANAC 2007-2008 SCHOOL ENROLLI BUILDII REPORT BUILDING: XYZ Mid DISTRICT: Silver City SD IRN: 099999 COUNTY: Franklin DATA ACQUISITION SITE: Metropo IRN: 099999 F Code: ##-###-# CORD: 00 006-2007 ENROLLMENT--Head Count and % -HEAD COUNT-HEAD <- % TIME -> Time is summed to BOYS GIRLS OTHER TOTAL TOTAL COUNT TIME generate a total for Enrollment Data and KDG KDG 1st Ethnic Composition 2nd Data. 4th 5th 6th 7th 9th 10th 11th 12th 12th Ung Ung Total ETHNIC COMPOSITION ATTENDING ST STUDENTS INSTRUCTED ELSEWHERE The STUDENT ATTENDING/HOME IND 1 Non-VE Cont. <2007-2008> <2006-2007> % TIME STATUS Notes #1-3 2 VE Contract TOTAL PCT TOTAL PCT 0 Resident option "1Z" #1 AND 4 0.2 1 In-State n-Res Tuition .3 Am. Indian 50 44 3 JVS has been 1.4 2 In-State VE Contract 4 ESC Asian 289 268 apply to 1.5 Black 1.578 8.3 1.463 State Non, Res, Non-Tuit 5 Post Seco added sections #1 6 MR/DD White 16,705 88.3 17,198 Out-State, Non-Tuition .3 7 Non-Resident, Grandparent and #4 of the Hispanic 311 1.6 241 7 Other Co Multiracial Λ 0.0 0.0 8 Non-Resident, Senior R Youth Sei report. 0.0 9 Non-Resident, Open Enro Hawaii/Pac 0 0.0 9 Propriety I ) Enrollment and Ethnic Composi Notes #2 and 19,214 100.0 A Non-Resident, Employee C Foster Ca #3 apply to B Non-County Bd. Cooper F Open En resident students instructed outside of the C Foster Care M Commu all sections. district with Attending/Home Indicator St. = 3,4, or 5 and all attending students ex Student Status =6, F or I. 2) Adult levels are excluded in all counts Other means any Note #5 will ATTENDING/HOME D Direct Pay Tuition only appear IRN INDICATOR other 3) Other includes grades levels 13 H ESC Providing Instruction on buildings L Non-Res (Open Enroll-Oc than "3" or "5". that have / Title 1 S grades 9, 10, M Community School and 11. P Court Place.- not foster 3 JVS S Non-Resident (Supt) 5 Post Sed T Other Institutional Place X Other W Title 1 School Choice Z Autistic Scholarship Prog 5. Shows total STUDENT % 7. Shows total STUDENT % 4. Head count of students by 6. Shows total STUDENT % OF OF TIME for groups of OF TIME for groups of RACIAL/ETHNIC CATEGORY for the TIME for groups of resident students instructed by enrolled students in threecurrent and past school years. students attending elsewhere reporting district with the way situations. (These are with the same ATTENDING Each ethnic group is shown as a same STUDENT STATUS. students instructed by three percentage of the total enrollment. /HOME IRN INDICATOR different entities.)

Building or District Enrollment Report (This is an example report and assumes it is



When a student meets the criteria in the footnotes at the bottom left, the student is counted in the grade and ethnicity counts. This means that students who are educated at a JVS, ESC, or Post Secondary location will be included in the counts by grade and by ethnicity as well as those students who are educated entirely by the district submitting the data.

When the student is partially educated by the reporting district, the assumption is that the student spends 100% of time between the reporting district and the JVS, ESC, or Post-Secondary location. The student is counted once in the headcount and attributed a full FTE or 100% of time.

The bottom right section is the one that separates the time the student is not educated at the reporting district. If you add the percents of time under the "ATTENDING STUDENTS BY DISTRICT" to the "STUDENTS INSTRUCTED ELSEWHERE" for the JVS, ESC, and Post Secondary percentages (lines 3, 4, 5), they should add up to the total percent of time in the first section.

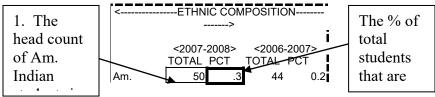
Only when a student is being educated by the reporting district less than 100% of time but not being educated elsewhere would the report show any difference between the head count and % of time. Since this is a rare occurrence, both numbers will likely be the same or nearly the same.

#### **Calculations**

## **Ethnic Composition of (Reporting Period) Head Count (% of Students in each category)**


As an example. in the sample report, to calculate the % of students in a building who are of American Indian descent:

- 1. The head count for each ethnic category is summed to achieve a total, which becomes the numerator.
- 2. The total of all students in all ethnic groups is the denominator.
- 3. Divide the head count in each ethnic category by the total students in all ethnic groups
- 4. There are 50 American Indian students, divided by the total 18,933, to get .3%. Percent is rounded to the nearest tenth. (Percent has only one decimal place.)



C:\Users\10184100\Downloads\Enrollment.doc Revision Date February 9, 2012





#### Student Percent of Time

Indicates the average percentage of time per week the student participates in any instruction provided by the district.

#### **Error Detection and Correction**

If there are discrepancies between what is on the report, and what is actually occurring in your district, there could be a coding error. Things to check include:

- ✓ Is the *ATTENDING BUILDING IRN* entered appropriately for each student?
- ✓ Is the SENT TO IRN entered appropriately for each resident student that is educated elsewhere?
- ✓ Is the STATE EQUIVALENT GRADE LEVEL entered appropriately for all students?
- ✓ Is the *ADMISSION DATE* accurate for each student?
- ✓ Are the WITHDRAWAL REASON AND EFFECTIVE END DATE accurate for each student who has withdrawn?
- ✓ Is the appropriate *RACIAL/ETHNIC CATEGORY* entered for all students?
- ✓ Are both the SENT REASON and/or HOW RECEIVED entered correctly for all students?



significantly from the prior to the current year. **Key Data Checks** The Student % of 07-2008 ENROLLMEN 2006-2007 Time for an ENROLI MENT--> HEAD COUNT HEAD % individual student For analysis purposes, BOYS GIRLS OTHER TOTAL TOTAL COUNT cannot be > 100% administrators may want to know if IN the Ethnic Composition varied PS PS 0 0 0 0 0.00 0 0.00 Make sure the Total 0.0 0 Ω 0 0 0.00 1st ٥ Total Enrollment includes residents Head Count is larger 2nd 0 0 0 0 0.00 0 3rd 3rd students instructed outside of the district 0 0.00 0 0 than or equal to or 0 4th 0 0.00 0.00 with ATTENDING/HOME IRN INDICATOR = greater than the % 5th 0 0.00 5th 0.00 3, 4, or 5 AND attending students by Time. (Total Head 6th 108 0 230 230.00 6th 219.00 7th 125 0 241 241.00 267 267.00 Student Status, except status' 6, F, or I. Count should not be 152 276.00 8th 130 282 282.00 275 So the gray shaded boxes in the two smaller than the Total 0.00 9th 0 0.00 0 sections below should add up to the total 10th 0.00 /Oth 0 0.00 % Time.) 11th 0 **1**11th 0 0.00 enrollment (other gray highlighted box.) 12th Ω 12th ٥ 0.00 0.00 Other 0 0 Ung 0.00 761.00 Total 390 363 753.00 STUDENTS BY DISTRICT STUDENTS INSTRUCTED ATTENDING/HOME IND.
% TIME 1 Non-VE Cont. % TIME The total Head <2007-2008> <2006-2007 SENT STATUS 2.00 Count should 753.00 2 VE Contract TOTAL 0.00 match the State Non-Res Tuition 0.00 3 JVS 0.00 0.00 4 ESC n-State VE Contract 0.00 Asia Total Ethnic Black In-State Non, Res, Non-Tuit. 0.00 5 Post Secondary 0.00 Count. White 674 89 679 89 2 1 Out-State, Non-Tuition 0.00 6 MR/DD 0.00 0.00 7 Other Cooperative Hispanio Non-Resident, Grandparent 0.00 Non-Resident, Senior 0.00 8 Youth Serv. 0.00 Multiracial 0.00 Non-Resident, Open Enroll. 0.00 9 Propriety Inst. 0.00 Non-Resident, Employee 0.00 C Foster Care Enrollment and Ethnic Composition includes I 0.00 E Open Enrollment B Non-County Bd. Cooperative C Foster Care resident students instructed outside of the district 0.00 with Attending/Home Indicator Status = 3,4, or 5 and all attending students secept Student Status = 6, F or I. 2) Adult levels are excluded in all counts 0.00 P Other Court
0.00 S Non-Res (Supt) D Direct Pay Tuition H ESC Providing Instruction 3) Other includes grades levels 13 and 23. T Other Institutional Place V Clev. Scholarship M Community School P court Place.- not foster 0.00 3 JVS S Non-Resident (Supt) 0.00 5 Post Secondary T Other Institutional Placement 0.00 X Other

W Title 1 School Choice Z Autistic Scholarship Program

5) Includes grades 9-11 and ungraded as per formula provided by OHSAA

1.00

C:\Users\10184100\Downloads\Enrollment.doc Revision Date February 9, 2012



For analysis purposes, administrators may want to know if the enrollment or the Student % of Time changed

#### OHIO DEPARTMENT OF EDUCATION EDUCATION MANAGEMENT INFORMATION SYSTEM

#### 2007-2008 SCHOOL ENROLLMENT - FIRST FULL WEEK OF OCTOBER

#### Data submitted 03/02/2008 BUILDING REPORT

BUILDING: Any School IRN: 111111 DISTRICT: District of Any School

IRN: 999999 CDT CODE: ##-0000-H

COUNTY: Inohio
INFORMATION TECHNOLOGY CENTER: Western Ohio Computer Organization

COORD: 02

PAGE: 1

DATE: 03/04/2008

<									<	INFORMATION MESSAG	ES
			UNT			>		용			
	BOYS	GIRLS		TOTAL	TOTAL		COUNT	TIME			
IN	0	0		0	0.0	)   IN	0	0.00	Enro	llment data has been rep	oorted in
PS	0	0		0	0.0	)   PS	0	0.00	grade	es that do not match the	e gradespai
KDG	2	1		3	1.5	)   KDG	0	0.00	repo	rted in OEDS - K,1-12,U	NG
1st	0	2		2	2.0	)   1st	1	1.00	-		
2nd	0	0		0	0.0	)   2nd	3	3.00			
3rd	3	1		4	4.0	)   3rd	0	0.00			
4th	0	0		0	0.0	)   4th	2	2.00			
5th	1	0		1	1.0	)   5th	0	0.00			
6th	2	4		6	6.0	)   6th	6	6.00			
7th	0	0		0	0.0	7th	3	3.00			
8th	2	3		5	5.0	)   8th	5	5.00			
9th	3	5		8		)   9th	5	3.26			
10th	3	4		7	7.0	)   10th	13	7.76 I			
11th	3	1		4	4.0	)   11th	8	6.19 i			
12th	1	2		3	3.0	)   12th	25	12.59 i			
Other	0	0		0	0.0	Other	0	0.00			
Total	22	23		4.5	42.5	)   Total	71	49.80 I			
<	ЕТ	HNIC COMPO	SITION			ATTENDING	S STUDENTS BY I		       ME	STUDENTS INSTRUCTED E	
<	ET				i :	ATTENDING		% TI	    ME	ATTENDING/HOME IND.	% TIME
<	ET	<2007-		<2006-2	2007>   0 1	ATTENDING STUDENT STAT Resident	rus	% TI	           	ATTENDING/HOME IND.  1 Non VE Cont.	% TIME 0.00
<	ET	<2007- HEAD	-2008>	<2006-2 HEAD	2007>   0 1	ATTENDING STUDENT STAT Resident In-State Nor	US n-Res Tuition	% TI 0. 0.	                     	ATTENDING/HOME IND.  1 Non VE Cont. 2 VE Contract	% TIME 0.00 0.00
<	ET	<2007-		<2006-2		ATTENDING STUDENT STAT Resident In-State Nor In-State VE	n-Res Tuition Contract	% TI 0. 0.		ATTENDING/HOME IND.  1 Non VE Cont. 2 VE Contract 3 JVS	% TIME 0.00 0.00 0.00
		<2007- HEAD COUNT	-2008> PCT	<2006-2 HEAD COUNT		ATTENDING STUDENT STAT Resident In-State Nor In-State VE In-State Nor	n-Res Tuition Contract n,Res, Non-Tui	% TI 0. 0. 0.		ATTENDING/HOME IND.  1 Non VE Cont. 2 VE Contract 3 JVS 4 ESC	% TIME 0.00 0.00 0.00 0.00
Am. Indi		<2007- HEAD COUNT 2	-2008> PCT 4.4	<2006-2 HEAD COUNT	2007>   0	ATTENDING STUDENT STAT Resident In-State Nor In-State VE In-State Nor Out-State, T	n-Res Tuition Contract n,Res, Non-Tui	% TI 0. 0. 0. 0. 0. 0.		ATTENDING/HOME IND.  1 Non VE Cont. 2 VE Contract 3 JVS 4 ESC 5 Post Secondary	% TIME 0.00 0.00 0.00 0.00 0.00
Am. Indi Asian		<2007- HEAD COUNT 2 0	PCT 4.4 0.0	<2006-2 HEAD COUNT 0 2	PCT   2 : 0.0   4 (2.8   5 (6.2)	ATTENDING STUDENT STAT Resident In-State Nor In-State VE In-State Nor Out-State, In Out-State, Nor	n-Res Tuition Contract A,Res, Non-Tuit Cuition Jon-Tuition	% TI 0. 0. 0. 0. 0. 0. 0.		ATTENDING/HOME IND.  1 Non VE Cont. 2 VE Contract 3 JVS 4 ESC 5 Post Secondary 6 MR/DD	% TIME  0.00 0.00 0.00 0.00 0.00 0.00
Am. Indi Asian Black		<2007- HEAD COUNT 2 0	PCT 4.4 0.0	<2006-2 HEAD COUNT 0 2	PCT   2 : 1 : 2 : 2 : 2 : 2 : 2 : 2 : 2 : 2 :	ATTENDING STUDENT STAT Resident In-State Nor In-State Nor Out-State, I Out-State, I Non-Resident	n-Res Tuition Contract n,Res, Non-Tuition Unition Non-Tuition n, Grandparent	% TI 0. 0. 0. 0. 0. 0. 0. 0. 0.		ATTENDING/HOME IND.  1 Non VE Cont. 2 VE Contract 3 JVS 4 ESC 5 Post Secondary 6 MR/DD 7 Other Cooperative	% TIME 0.00 0.00 0.00 0.00 0.00 0.00 0.00
Am. Indi Asian Black White	an	<2007- HEAD COUNT 2 0 1 41	PCT 4.4 0.0 2.2 91.2	<2006-2 HEAD COUNT 0 2 1 67	PCT   2   3   3   3   4   4   7   1   94.4   8   1	ATTENDING STUDENT STAT Resident In-State Nor In-State Nor Out-State, N Out-Resident	n-Res Tuition Contract A,Res, Non-Tuition Con-Tuition Gon-Tuition G, Grandparent G, Senior	% TI 0. 0. 0. 0. 0. 0. 0. 0. 0. 0. 0. 0.		ATTENDING/HOME IND.  1 Non VE Cont. 2 VE Contract 3 JVS 4 ESC 5 Post Secondary 6 MR/DD 7 Other Cooperative 8 Youth Serv.	% TIME  0.00 0.00 0.00 0.00 0.00 0.00 0.00 0
Am. Indi Asian Black White Hispanic	an	<2007- HEAD COUNT 2 0 1 41	PCT  4.4 0.0 2.2 91.2 0.0	<2006-2 HEAD COUNT 0 2 1 67 0	PCT   2   3   3   3   4   4   8   1   9   1   9   1   9   1   1   1   1	ATTENDING STUDENT STAT Resident In-State Nor In-State Nor Out-State, I Out-State, N Non-Resident Non-Resident	TUS  1-Res Tuition Contract 1,Res, Non-Tuition Ion-Tuition 1, Grandparent 1, Senior 1, Open Enroll	% TI 0. 0. 0. 0. 0. 0. 0. 0. 0. 0. 0. 0. 0.		ATTENDING/HOME IND.  1 Non VE Cont. 2 VE Contract 3 JVS 4 ESC 5 Post Secondary 6 MR/DD 7 Other Cooperative 8 Youth Serv. 9 Proprietary Inst.	% TIME  0.00 0.00 0.00 0.00 0.00 0.00 0.00 0
Am. Indi Asian Black White Hispanic Multirac	an	<2007- HEAD COUNT 2 0 1 41 0	PCT 4.4 0.0 2.2 91.2	<2006-2 HEAD COUNT 0 2 1 67 0	PCT   2 :   3 :	ATTENDING STUDENT STAT Resident In-State Nor In-State VE In-State, Nor Out-State, Nor Out-State, Non-Resident Non-Resident Non-Resident Non-Resident	PUS  n-Res Tuition Contract n,Res, Non-Tuit Cuition Ion-Tuition L, Grandparent L, Senior L, Open Enroll L, Employee	% TI 0. 0. 0. 0. 0. 0. 0. 0. 0. 0. 0. 0. 0.		ATTENDING/HOME IND.  1 Non VE Cont. 2 VE Contract 3 JVS 4 ESC 5 Post Secondary 6 MR/DD 7 Other Cooperative 8 Youth Serv. 9 Proprietary Inst. C Foster Care	% TIME  0.00 0.00 0.00 0.00 0.00 0.00 0.00 0
Am. Indi Asian Black White Hispanic Multirac Hawaiian	an ial /Pac Island	<2007- HEAD COUNT 2 0 1 41 0	PCT  4.4 0.0 2.2 91.2 0.0 2.2	<2006-2 HEAD COUNT 0 2 1 67 0 1	PCT   2 1 2 1 2 1 2 1 2 1 2 1 2 1 2 1 2 1 2	ATTENDING STUDENT STAT Resident In-State Nor In-State VE In-State, Nor Out-State, Non-Resident Non-Resident Non-Resident Non-Resident Non-Resident	TUS  1-Res Tuition Contract 1,Res, Non-Tuition Ion-Tuition 1, Grandparent 1, Senior 1, Open Enroll	% TI 0. 0. 0. 0. 0. 0. 0. 0. 0. 0. 0. 0. 0.		ATTENDING/HOME IND.  1 Non VE Cont. 2 VE Contract 3 JVS 4 ESC 5 Post Secondary 6 MR/DD 7 Other Cooperative 8 Youth Serv. 9 Proprietary Inst. C Foster Care E Open Enrollment	% TIME  0.00 0.00 0.00 0.00 0.00 0.00 0.00 0
Am. Indi Asian Black White Hispanic Multirac Hawaiian Total Et	an ial /Pac Island nnic	<2007- HEAD COUNT 2 0 1 41 0 1	PCT  4.4 0.0 2.2 91.2 0.0 2.2 100.0	<2006-2 HEAD COUNT 0 2 1 67 0 1 0 71 1	PCT   2   3   3   5   6   6   7   7   7   7   7   7   7   7	ATTENDING STUDENT STAT  Resident In-State Nor In-State Nor Out-State, I Out-State, Non-Resident	PUS  n-Res Tuition Contract n,Res, Non-Tuit Tuition Ion-Tuition c, Grandparent c, Senior n, Open Enroll c, Employee Bd. Cooperative	% TI  0. 0. 0. 0. 0. 0. 0. 0. 0. 0. 0. 0. 0.		ATTENDING/HOME IND.  1 Non VE Cont. 2 VE Contract 3 JVS 4 ESC 5 Post Secondary 6 MR/DD 7 Other Cooperative 8 Youth Serv. 9 Proprietary Inst. C Foster Care E Open Enrollment M Community School	% TIME  0.00 0.00 0.00 0.00 0.00 0.00 0.00 0
Am. Indi Asian Black White Hispanic Multirac Hawaiian Total Et	an ial /Pac Island nnic	<2007- HEAD COUNT  2 0 1 41 0 1	PCT  4.4 0.0 2.2 91.2 0.0 2.2	<2006-2 HEAD COUNT 0 2 1 67 0 1 0 71 1	PCT   2 :   3 :	ATTENDING STUDENT STAT  Resident In-State Nor In-State Nor Out-State, I Non-Resident Non-Resident Non-Resident Non-Resident Non-Resident Non-County E Foster Care Direct Pay I	TUS  n-Res Tuition Contract n, Res, Non-Tuit Cuition Con-Tuition n, Grandparent n, Senior n, Open Enroll n, Employee Cooperative Cuition	% TI  0. 0. 0. 0. 0. 0. 0. 0. 0. 0. 0. 0. 0.		ATTENDING/HOME IND.  1 Non VE Cont. 2 VE Contract 3 JVS 4 ESC 5 Post Secondary 6 MR/DD 7 Other Cooperative 8 Youth Serv. 9 Proprietary Inst. C Foster Care E Open Enrollment M Community School P Other Court	% TIME  0.00 0.00 0.00 0.00 0.00 0.00 0.00 0
Am. India Asian Black White Hispanic Multirac Hawaiian Total Et:	ial /Pac Island hnic lment and e	<2007- HEAD COUNT  2 0 1 41 0 1 1 45	PCT  4.4 0.0 2.2 91.2 0.0 2.2 100.0 cosition	<2006-2 HEAD COUNT  0 2 1 67 0 1 0 71 1 includes	PCT   2   3   3   3   3   3   3   3   3   3	ATTENDING STUDENT STAT  Resident In-State Nor In-State Nor Out-State, Nor Non-Resident Non-Resident Non-Resident Non-Resident State Nor	PUS  n-Res Tuition Contract n,Res, Non-Tuit Cuition Ion-Tuition c, Grandparent c, Senior c, Open Enroll c, Employee dd. Cooperative Cuition ng Instruction	% TI  0. 0. 0. 0. 0. 0. 0. 0. 0. 0. 0. 0. 0.		ATTENDING/HOME IND.  1 Non VE Cont. 2 VE Contract 3 JVS 4 ESC 5 Post Secondary 6 MR/DD 7 Other Cooperative 8 Youth Serv. 9 Proprietary Inst. C Foster Care E Open Enrollment M Community School P Other Court S Non-Res (Supt)	% TIME  0.00 0.00 0.00 0.00 0.00 0.00 0.00 0
Am. Indi Asian Black White Hispanic Multirac Multirac Total Et Total Et Total Et Total resid	ial /Pac Island hnic  lment and e	<2007- HEAD COUNT  2 0 1 41 0 1 45 ethnic comp	PCT  4.4 0.0 2.2 91.2 0.0 2.2 100.0 cosition ded outsi	<2006-2 HEAD COUNT  0 2 1 67 0 1 0 71 1	PCT   2   1   2   2   2   2   2   2   2   2	ATTENDING STUDENT STAT Resident In-State Nor In-State Nor Out-State, N Non-Resident Non-Resident Non-Resident Non-County E Foster Care Direct Pay T ESC Providing Non-Res (Ope	PUS  -Res Tuition Contract -, Res, Non-Tuit Cuition Ion-Tuition -, Grandparent -, Senior -, Open Enroll -, Employee - Cooperative Cuition - Instruction - In	% TI  0. 0. 0. 0. 0. 0. 0. 0. 0. 0. 0. 0. 0.		ATTENDING/HOME IND.  1 Non VE Cont. 2 VE Contract 3 JVS 4 ESC 5 Post Secondary 6 MR/DD 7 Other Cooperative 8 Youth Serv. 9 Proprietary Inst. C Foster Care E Open Enrollment M Community School P Other Court S Non-Res (Supt) T Other Institution	% TIME  0.00 0.00 0.00 0.00 0.00 0.00 0.00 0
Am. Indi Asian Black White Hispanic Multirac Hawaiian Total Et: 	ial /Pac Island nniclment and e ent student ict with At	<2007- HEAD COUNT  2 0 1 41 0 1 45 ethnic comp s instruct	PCT  4.4 0.0 2.2 91.2 0.0 2.2 100.0 cosition inded outsi me Indic	<2006-2 HEAD COUNT  0 2 1 67 0 1 0 71 1 includes de of the	PCT   2 :	ATTENDING STUDENT STAT Resident In-State Nor In-State Nor Out-State, I Out-State, I Non-Resident Non-Resident Non-Resident Non-Resident Non-County E Foster Care Oirect Pay I ESC Providin Non-Resident Non-Resident	PUS  1-Res Tuition Contract 1,Res, Non-Tuit Cuition Con-Tuition Co	% TI  0. 0. 0. 0. 0. 0. 0. 0. 0. 0. 42.		ATTENDING/HOME IND.  1 Non VE Cont. 2 VE Contract 3 JVS 4 ESC 5 Post Secondary 6 MR/DD 7 Other Cooperative 8 Youth Serv. 9 Proprietary Inst. C Foster Care E Open Enrollment M Community School P Other Court S Non-Res (Supt) T Other Institution V Clev. Scholarship	% TIME  0.00 0.00 0.00 0.00 0.00 0.00 0.00 0
Am. Indi Asian Black White Hispanic Multirac Hawaiian Total Eti 	ial /Pac Island nnic lment and e ent student ict with At or 5 and a	<2007- HEAD COUNT  2 0 1 41 0 1 45 ethnic comp s instruct tending/Ho	PCT  4.4 0.0 2.2 91.2 0.0 2.2 100.0 cosition index outsi me Indic ing stude	<2006-2 HEAD COUNT  0 2 1 67 0 1 0 71 1 includes de of the	PCT   2 :	ATTENDING STUDENT STAT Resident In-State Nor In-State Nor Out-State, I Out-State, I Non-Resident Non-Resident Non-Resident Non-Resident Non-County E State Care Oirect Pay I ESC Providing Non-Resident Community Sc Court Place.	PUS  1-Res Tuition Contract 1, Res, Non-Tuit Cuition Con-Tuition Con-Tuition Con-Tuition Con-Tuition Con-Tuition Con-Tuition Condition C	% TI  0. 0. 0. 0. 0. 0. 0. 0. 0. 42. 0.		ATTENDING/HOME IND.  1 Non VE Cont. 2 VE Contract 3 JVS 4 ESC 5 Post Secondary 6 MR/DD 7 Other Cooperative 8 Youth Serv. 9 Proprietary Inst. C Foster Care E Open Enrollment M Community School P Other Court S Non-Res (Supt) T Other Institution V Clev. Scholarship W Title 1 Sch Choice	% TIME  0.00 0.00 0.00 0.00 0.00 0.00 0.00 0
Am. Indi Asian Black White Hispanic Multirac Hawaiian Total Et: 1) Enrol resid distr 3, 4, Stude:	ial /Pac Island hnic lment and e ent student ict with At or 5 and a nt Status =	<2007- HEAD COUNT  2 0 1 41 0 1 45 ethnic comp s instruct tending/Ho all attendi = 6, F, or	PCT  4.4 0.0 2.2 91.2 0.0 2.2 100.0 cosition red outsi mme Indic ing stude I.	<2006-2 HEAD COUNT  0 2 1 67 0 1 0 71 1 includes de of the ator Statu	PCT   2   3   3   3   3   3   3   3   3   3	ATTENDING STUDENT STAT Resident In-State Nor In-State Nor Out-State, Non-Resident Non-Resident Non-Resident Non-Resident Non-County E Foster Care Direct Pay T ESC Providing Non-Res (Ope Community Sc Court Place.	TUS  In-Res Tuition Contract In,Res, Non-Tuit Cuition Ion-Tuition	% TI  0. 0. 0. 0. 0. 0. 0. 0. 42. 0. 0.		ATTENDING/HOME IND.  1 Non VE Cont. 2 VE Contract 3 JVS 4 ESC 5 Post Secondary 6 MR/DD 7 Other Cooperative 8 Youth Serv. 9 Proprietary Inst. C Foster Care E Open Enrollment M Community School P Other Court S Non-Res (Supt) T Other Institution V Clev. Scholarship W Title 1 Sch Choice	% TIME  0.00 0.00 0.00 0.00 0.00 0.00 0.00 0
Am. Indi Asian Black White Hispanic Multirac Hawaiian Total Et 1) Enrol resid distr 3, 4, Stude 2) Adult	ial /Pac Island nnic lment and e ent student ict with At or 5 and a nt Status = levels are	<2007- HEAD COUNT  2 0 1 41 0 1 45 ethnic compute instruct tending/Hotell attending/Hotell	PCT  4.4 0.0 2.2 91.2 0.0 2.2 100.0 cosition red outsi ome Indic ing stude I. in all c	<2006-2 HEAD COUNT  0 2 1 67 0 1 0 71 1 includes de of the ator Statu	PCT   2 :   3 :   0 :   0 :   1 :	ATTENDING STUDENT STAT Resident In-State Nor In-State VE In-State, Nor Out-State, Non-Resident Non-Resident Non-Resident Non-Resident Non-County F Soster Care Oirect Pay T Soc Providing Soc Providin	PUS  A-Res Tuition Contract  A,Res, Non-Tuit Cuition Con-Tuition C	% TI  0. 0. 0. 0. 0. 0. 0. 0. 0. 42. 0. 0. 0. 0.		ATTENDING/HOME IND.  1 Non VE Cont. 2 VE Contract 3 JVS 4 ESC 5 Post Secondary 6 MR/DD 7 Other Cooperative 8 Youth Serv. 9 Proprietary Inst. C Foster Care E Open Enrollment M Community School P Other Court S Non-Res (Supt) T Other Institution V Clev. Scholarship W Title 1 Sch Choice	% TIME  0.00 0.00 0.00 0.00 0.00 0.00 0.00 0
Am. Indi Asian Black White Hispanic Multirac Hawaiian Total Et: 1) Enrol resid distr 3, 4, Stude: 2) Adult	ial /Pac Island hnic lment and e ent student ict with At or 5 and a nt Status =	<2007- HEAD COUNT  2 0 1 41 0 1 45 ethnic compute instruct tending/Hotell attending/Hotell	PCT  4.4 0.0 2.2 91.2 0.0 2.2 100.0 cosition red outsi ome Indic ing stude I. in all c	<2006-2 HEAD COUNT  0 2 1 67 0 1 0 71 1 includes de of the ator Statu	PCT   2 :   3 :   0 :   0 :   1 :   1 :   2 :	ATTENDING STUDENT STAT  Resident In-State Nor In-State Nor Out-State, Non-Resident Non-Resident Non-Resident Non-Resident Non-Resident Non-County F Foster Care Direct Pay T ESC Providing Scommunity Scount Count Place Non-Resident Other Instit	PUS  A-Res Tuition Contract  A,Res, Non-Tuit Cuition Con-Tuition C	% TI  0. 0. 0. 0. 0. 0. 0. 0. 0. 42. 0. 0. 0. 0. 0. 0. 0. 0. 0. 0. 0. 0. 0.		ATTENDING/HOME IND.  1 Non VE Cont. 2 VE Contract 3 JVS 4 ESC 5 Post Secondary 6 MR/DD 7 Other Cooperative 8 Youth Serv. 9 Proprietary Inst. C Foster Care E Open Enrollment M Community School P Other Court S Non-Res (Supt) T Other Institution V Clev. Scholarship W Title 1 Sch Choice	% TIME  0.00 0.00 0.00 0.00 0.00 0.00 0.00 0

PROGRAM: ENROLL-2008K

## OHIO DEPARTMENT OF EDUCATION EDUCATION MANAGEMENT INFORMATION SYSTEM 2007-2008 SCHOOL ENROLLMENT - FIRST FULL WEEK OF OCTOBER

Data submitted 03/02/2008
BUILDING REPORT

BUILDING: Another School

IRN: 222222 COUNTY: InOhio

INFORMATION TECHNOLOGY CENTER: Western Ohio Computer Organization

DISTRICT: District of Any School

PAGE: 2

DATE: 03/04/2008

IRN: 999999 CDT CODE: ##-0000-H

ter Organization COORD: 02

<								6-2007 ENROLLM		<information messages=""></information>
	<	HEAD C	OUNT	>	<-% T	IME->		HEAD	%	
	BOYS	GIRLS		TOTAL	TO	TAL	 	COUNT	TIME	
IN	0	0		0		0.00	I I IN	0	0.00	Enrollment data has been reported in
PS	0	0		0		0.00	PS	0	0.00	grades that do not match the gradespar
KDG	2	1		3		1.50	KDG	0	0.00	reported in OEDS - K,1-12,UNG
1st	0	2		2		2.00	1st	1	1.00	
2nd	0	0		0		0.00	2nd	3	3.00	
3rd	3	1		4		4.00	3rd	0	0.00	
4th	0	0		0		0.00	4th		2.00	
5th	1			1		1.00	5th	0	0.00	
6th	2			6		6.00	Stn   6th   7+h	6	6.00	
7th	0			0		0.00	/ (11	5	3.00	
8th	2	3		5			8th	5	5.00	
9th	3			8		8.00	9th   10th	5	3.26	
10th	3	4		7		7.00	10th	13	7.76	
11th				4		4.00	11th	8 25	6.19	
12th		2		3					12.59	
Other				0		0.00	Other	0	0.00	
Total	22	23		45		42.50	Total	71	49.80	
		<2007 HEAD	-2008>	<2006- HEAD		   0 Resi		JS -Res Tuition	0.	ME   ATTENDING/HOME IND. % TIME   00   1 Non VE Cont. 0.00   0   2 VE Contract 0.00
		COUNT	PCT	COUNT				Contract		00   3 JVS 0.00
						3 In-8	State Non	Res, Non-Tuit	0.0	00   4 ESC 0.00
Am. India	an	2			0.0	4 Out-	-State, Ti	uition	0.0	00   5 Post Secondary 0.00
Asian		0	0.0	2	2.8	5 Out-	-State, No	on-Tuition	0.	00   6 MR/DD 0.00
Black		1	2.2	1	1.4	7 Non-	-Resident	, Grandparent , Senior , Open Enroll.	0.0	00   7 Other Cooperative 0.00
White		41	91.2	67	94.4	8 Non-	-Resident	, Senior	0.	00   8 Youth Serv. 0.00
Hispanic		0	0.0	0	0.0	9 Non-	-Resident	, Open Enroll.	0.0	00   9 Proprietary Inst. 0.00
Multirac		, 1	2.2	1	1.4	A Non-	-Resident,	, Employee d. Cooperative	0.0	00   C Foster Care 0.00
	/Pac Islar		4000	0	0.0	B Non-	-County Bo	d. Cooperative		00   E Open Enrollment 0.00
Total Eth	nnic	45	100.0	/ 1	100.0	C Fost	ter Care	tit til	0.0	00   M Community School 0.00
1) Dans						D Dire	ect Pay Ti	uition	0.0	00   P Other Court
I) Enrol.	iment and	eruure com	position	includes		H ESC	Providing	g Instruction	0.0	00   S Non-Res (Supt)
distr	ent studen	lts Illstruc	cea outsi	ae or the	::::0 =	M Comr	-kes (Opei	n Filtott-Occ)	42	00   T Other Institution
arstr.	or 5 and	actenaing/n	ing stude	nts over	.us –	I D Com	nunity sci	- not fostor	42.	00   W Title 1 Sch Choice 0.00
Stude	nt Status	= 6, F, or	T Scude	encs excep	76	I S Non-	-Resident	(Supt)	0.1	00
		e excluded		nounts						00  Non-Residents Instructed Elsewhere
		grades 13						rship		00  3 JVS 0.00
0, 001101	111014465	914400 10	a 20.							00  5 Post Secondary 0.00
										00  X Other 0.00
						,			·· · ·	, 0001

COUNTY: AnOhio

## OHIO DEPARTMENT OF EDUCATION EDUCATION MANAGEMENT INFORMATION SYSTEM

2007-2008 SCHOOL ENROLLMENT - FIRST FULL WEEK OF OCTOBER
Data submitted 03/02/2008

DISTRICT REPORT

DISTRICT: District of Any School

PAGE: 3

DATE: 03/04/2008

IRN: 999999 CDT CODE: ##-0000-H

INFORMATION TECHNOLOGY CENTER: Western Ohio Computer Organization COORD: 02

<										<	INFORMATION MESSAG	ES>
		HEAD CO	UNT				l	HEAD	용			
	BOYS	GIRLS		TOTAL	TO	TAL	 	COUNT	TIME			
IN	0	0		0		0.00	I IN	0	0.00	i		
PS	0	0		0		0.00	l PS	0	0.00	i		
KDG	2	1		3		1.50	KDG	0	0.00	i		
1st	0	2		2		2.00	1st	1	1.00	İ		
2nd	0	0		0		0.00	2nd	3	3.00	1		
3rd	3	1		4		4.00	3rd	0	0.00	İ		
4th	0	0		0		0.00	4th	2	2.00	1		
5th	1	0		1		1.00	5th	0	0.00	1		
6th	2	4		6		6.00	6th	6	6.00	1		
7th	0	0		0		0.00	7th	3	3.00	1		
8th	2	3		5		5.00	8th	5	5.00			
9th	3	5		8		8.00	9th	5	3.26	1		
10th	3	4		7		7.00	10th	13	7.76	1		
11th	3	1		4		4.00	11th	8	6.19			
12th	1	2		3		3.00	12th	25	12.59			
Other	0	0		0		0.00	Other	0	0.00			
Total	22	23		45		42.50	Total	71	49.80			
		<2007- HEAD	2008>	<2006- HEAD		   0 Res:   1 In-		-Res Tuition			   1 Non VE Cont.   2 VE Contract	0.00
		COUNT	PCT	COUNT	PCT	2 In-	State VE		(	0.00	3 JVS   4 ESC	0.00
Am. India	an	2	4.4	0	0.0	4 Out	-State, T	uition	(	0.00	5 Post Secondary	0.00
Asian		0	0.0	2	2.8	5 Out	-State, N	on-Tuition	(	0.00	6 MR/DD	0.00
Black		1	2.2	1	1.4	7 Non-	-Resident	, Grandparent	. (	0.00	7 Other Coop.	0.00
White								, Senior			8 Youth Services	0.00
Hispanic			0.0	0				, Open Enroll			9 Proprietary Inst.	0.00
Multiraci		1	2.2					, Employee			C Foster Care	0.00
	/Pac Islan			0				d. Cooperativ			E Open Enrollment	0.00
Total Eth	nnic	45	100.0	71	100.0	C Fost	ter Care				M Community School	0.00
											P Other Court	0.00
								g Instruction			S Non-Res (Supt)	0.00
reside								en Enroll-Oct			T Other Institution	0.00
4.5								hool			V Clev. Scholarship	0.00
	3, 4, or 5 and all attending students except		nts excep							W Title 1 Sch Choice 	0.00	
3, 4,		_ 6 T						· •				
3, 4, Studer	nt Status			ount c				- ·	,	0.0	Non-Posidonts Trat	
3, 4, Studer	nt Status			ounts.		T Oth	er Instit	ution Enroll			Non-Residents Instruct	ed Elsewhere
3, 4, Studer 2) Adult	nt Status levels ar		in all c			T Othe	er Instit v. Schola	ution Enroll	(	0.00	Non-Residents Instruct   3 JVS   5 Post Secondary	

### **INDEX**

A
Admission Date5, 10
B
Building IRN5, 10
$\boldsymbol{C}$
Calculation
D
Data Source4
$\boldsymbol{E}$
Error Detection
F
FTE4
G
Gender 5. 6. 7

Grade Level
H
How Received
L
Legal District of Residence 5
R
Racial/Ethnic Category
S
Selection Criteria       5         Significance       3         State Equivalent Grade Level       6         Student Percent of Time       5, 10         Student Status       7, 12, 13, 14
Student Status/, 12, 13, 14