STAFF DEMO_JOB
.TXT_CCYY?_STF_DEMO_JOB_CERT
.CSV_CCYY?_STF_DEMO_JOB_CERT
.TXT_CCYY?_STF_DEMO_JOB_CLASS
.CSV_CCYY?_STF_DEMO_JOB_CLASS
REPORT EXPLANATION

Education Management Information System (EMIS)



Revision Date February 2, 2012

Prepared by Office of Information Policy and Management

Table of Contents

REVISION HISTORY	3
REPORT OVERVIEW	3
GENERAL DESCRIPTION AND SIGNIFICANCETIPS FOR READING THIS DOCUMENTREPORT NAME AND TIMING	4
ODE PROCESSING	5
PROCESS DESCRIPTION DATA SOURCE Submitted Data Used in Report Derived Data Used in Report Report Selection Criteria	
REPORT SAMPLES, .TXT FILES	7
Header Information Detail Information	9 9
REPORT LAYOUT/SAMPLE	11
Sample, Certificated StaffSample, Classified Staff	
REPORT SAMPLES, .CSV FILES	15
CSV FILE FORMAT, GENERAL INFORMATION HEADER INFORMATION DETAIL INFORMATION Sample, CSV File	15 16
ERROR DETECTION AND CORRECTION	19
Common Errors	
INDEX	21



Revision History

The revisions to this document listed in the table below.

Revision Date	Owner/Source	Description of Change
August 15, 2006		Created from existing documentation, program, reports; valid
		for FY07 October (K) reporting period
January 22, 2007		Modified existing documentation to make valid for FY07
		February (C) reporting period
May 10, 2007		Modified existing documentation to make valid for FY07
		Yearend (N) reporting period
June 15, 2007	IPM/McKeand	Removed white spacing, updated index and table of contents,
		revised revision dates.
October 1, 2007	IPM/McKeand	Revised for FY08K
March 14, 2008	IMP/McKeand	Revised for FY08N
April 29, 2008	IPM, McKeand	Made corrections to the Explanation.
October 20, 2008	BKM	Revised for FY09 – revised Position Status options
December 2, 2009	BKM	Revised for FY10 - Deleted C reporting period from data source
		table. Added October Position Separation Date, Position Start
		Date instructions.
March 19, 2010	Bkm	Deleted October Position Separation Date, Position Start Date
		instructions.
August 20, 2010	BKM	Revised for FY11. Changed October count week dates but no
		substantive changes.
February 2, 2012	Bkm	Revised for FY12. No changes from FY11.

Report Overview

General Description and Significance

The Staff Demo_Job Report is a summary of staff demographic and job data reported to the Ohio Department of Education via the Education Management Information System (EMIS). Reports are produced at the *district* level for all districts that submit data via EMIS. This report will be described in detail in the following pages.

There are four separate reports that are produced in this process: a standard report for certification personnel, a comma-delimited file for certification personnel, a standard report for classified personnel, and a comma-delimited file for classified personnel.

It is important for districts to verify staff data, so ODE has an accurate picture of what is actually occurring in the district. These data will be used at ODE in various ways: as a data source on the Local Report Card; on reports to policymakers; and for funding decisions. A few specific examples of how districts can use this report are: to verify staff salaries; to confirm that staff positions and assignments are accurate; and to confirm that staff are assigned to the appropriate buildings.



Tips for Reading This Document

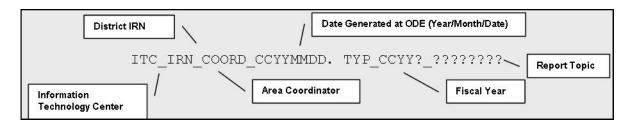
- EMIS data elements are written in SMALL CAPITAL LETTERS.
- Report field names are written in **BOLD SMALL CAPITAL LETTERS**.
- Options (values) for each data element are indicated in *ITALICIZED CAPITAL LETTERS* and are enclosed in quotation marks.
- Record names are displayed in *italicized bold letters*.
- File names are displayed in **CAPITALIZED BOLD LETTERS**.
- CCYYP denotes the century and year and processing period.

Report Name and Timing

There are four reports that are generated from the same program and distributed at the same time.

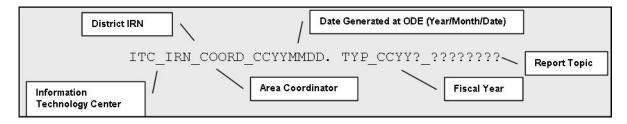
The file name for the certificated personnel standard report is:

ITC_IRN_COORD_CCYYMMDD. TXT_CCYY?_STF_DEMO_JOB_CERT; its components are described below. This report is produced during the October (K) *and* Yearend (N) reporting periods, ('?') may be used to represent the appropriate reporting period when the report is produced for multiple periods.



The file name for the comma-delimited certificated personnel report is:

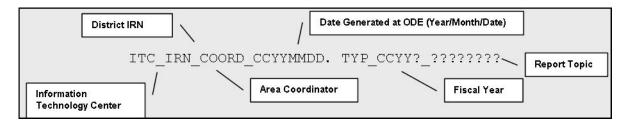
ITC_IRN_COORD_CCYYMMDD.CSV_CCYY?_STF_DEMO_JOB_CERT; its components are described below. This report is produced during the October (K) and Yearend (N) reporting periods, ('?') may be used to represent the appropriate reporting period when the report is produced for multiple periods.





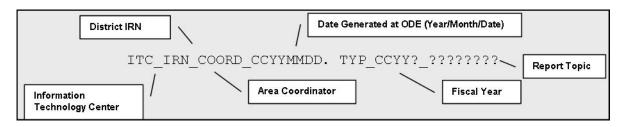
The file name for the classified personnel standard report is:

ITC_IRN_COORD_CCYYMMDD.TXT_CCYY?_STF_DEMO_JOB_CLASS; its components are described below. This report is produced during the October (K) and Yearend (N) reporting periods, ('?') may be used to represent the appropriate reporting period when the report is produced for multiple periods.



The file name for the classified personnel comma-delimited report is:

ITC_IRN_COORD_CCYYMMDD.CSV_CCYY?_STF_DEMO_JOB_CLASS; its components are described below. This report is produced during the October (K) and Yearend (N) reporting periods, ('?') may be used to represent the appropriate reporting period when the report is produced for multiple periods.



ODE Processing

Process Description

Each week during the processing cycle, a program generates reports for the district's staff data as it has been received by ODE. Any district that submits data during that week should receive all four reports through its contracted ITC.

Although this program can be run with different options, the program is first run with

Type of Position = "All"

Type of Staff = "Certificated"

Sort order = "District, School, Position Code"

The second run of the program uses the options

Type of Position = "All"

Type of Staff = "Classified"

Sort order = "District, School, Position Code"



Data Source

The *Staff Demographic* and *Staff Employment* records are the basis for this report. OEDS elements are also used to identify the recipient of the report and properly name the output files.

Submitted Data Used in Report

The following either appear directly on the report or are used in the report generation.

Element Name	Record Field #	File Name	Special Notes
EMPLOYEE ID	CI050	Staff Demographic	•
EMPLOYEE NAME	CI060	Staff Demographic	
DATE OF BIRTH	CI070	Staff Demographic	
RACIAL/ETHNIC	CI080	Staff Demographic	
CATEGORY		33 6 1	
GENDER	CI090	Staff Demographic	
EDUCATION LEVEL	CI100	Staff Demographic	
SEMESTER HOURS	CI110	Staff Demographic	
ATTENDANCE DAYS	CI140	Staff Demographic	
ABSENCE DAYS-TOTAL	CI150	Staff Demographic	
ABSENCE DAYS—LONG	CI155	Staff Demographic	
TERM ILLNESS			
AUTHORIZED	CI200	Staff Demographic	
EXPERIENCE YEARS			
TOTAL EXPERIENCE	CI210	Staff Demographic	
YEARS			
ASSIGNMENT AREA	CK220	Staff Employment	
POSITION STATUS	CK070	Staff Employment	
POSITION START DATE	CK080	Staff Employment	
BUILDING IRN	CK090	Staff Employment	
POSITION FTE	CK100	Staff Employment	
POSITION FUND SOURCE	CK130	Staff Employment	
POSITION FUND SOURCE	CK120	Staff Employment	
PERCENT			
POSITION TYPE	CK140	Staff Employment	
TYPE OF APPOINTMENT	CK150	Staff Employment	
LENGTH OF WORKDAY	CK160	Staff Employment	
SCHEDULED WORKDAYS	CK170	Staff Employment	
PAY TYPE	CK180	Staff Employment	
PAY AMOUNT/RATE	CK190	Staff Employment	
EXTENDED SERVICE	CK210	Staff Employment	
POSITION SEPARATION	CK300	Staff Employment	
DATE			
POSITION SEPARATION	CK230	Staff Employment	
REASON			
LOCAL CONTRACT CODE	CK250	Staff Employment	
GRADE LEVELS	CK260	Staff Employment	
Assigned-Low			
GRADE LEVELS	CK270	Staff Employment	
ASSIGNED-HIGH			
DISTRICT NAME		OEDS	
BUILDING NAME		OEDS	



Element Name	Record Field #	File Name	Special Notes
COUNTY		OEDS	
AREA COORDINATOR		OEDS	
ITC		OEDS	

Derived Data Used in Report

The following elements appear on the CSV reports only, not on the standard reports.

Element Name	Record Field #	File Name	Value	Criteria
APPROVED UNITS		Staff Job at ODE		Value added to Staff Job file during intake of aggregated files, from approved units file
CREATED BY ODE FLAG		Staff Job at ODE	"N" if district submitted the record, "Y" if ODE created it	Value established during intake of aggregated files
CONTRACTOR FLAG		Staff Job at ODE	"N" initially, may = "Y" in contracted staff edit program	Value established during intake of aggregated files
SUBMITTED TO ODE DATE		From program	Processing date	From system date when files are processed

Report Selection Criteria

- Staff with Position Status = "P" or "U" are not included in the report.
- For the certificated personnel report, TYPE OF APPOINTMENT must be "1", "3", "4", or "5".
- For October Reporting only, Staff with POS_START_DATE > 20111007 are not included in the report
- For October Reporting only, Staff with JOB_POS_SEPARATION_DATE < 20111003 are not included in the report
- For the classified personnel report, TYPE OF APPOINTMENT must be "2".

Annual salary is calculated for both certified and classified employees. Classified employees have Type of Appointment = '2' AND Position Type = 'R' (Regular). Certified employees have Type of Appointment = "1", "2", "3", "4," OR "5", and Position Type = 'R' (Regular), Salary ranges are checked against the state averages for last year. If the annual salary <u>is not</u> greater than or equal to the state average minimum for last year, AND/OR if the annual salary <u>is not</u> less than or equal to the state average maximum for last year, a flag appears. (Even though a flag appears, these data may not be wrong, but a flag for districts to double check the data.)

Report Samples, .TXT files

Both standard format reports have the same structure.



The report is organized by building (BUILDING IRN). Within a building, staff are organized by position (POSITION CODE). Within each position, employees are organized by State ID (EMPLOYEE ID). The length of report will depend on the number of buildings/positions/staff within a district.

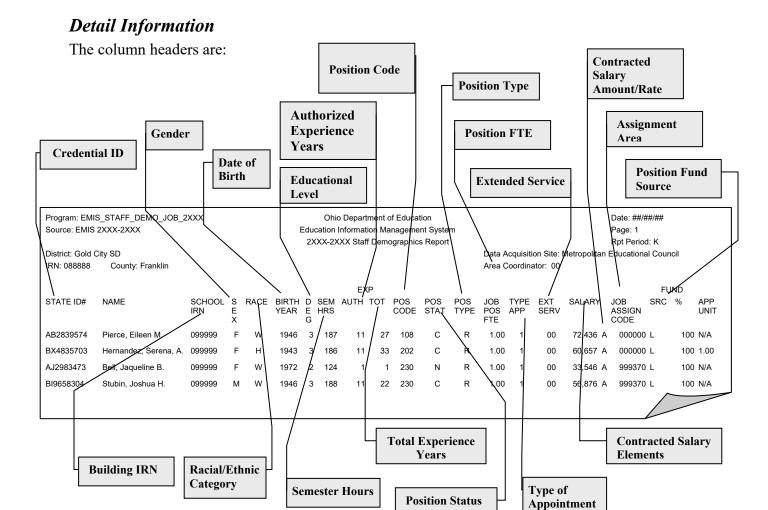
Header Information

The first area of the header describes information about the report generation. The upper left section names the program from which the report was generated and the data source. The middle information identifies the producer of the report and the report title. The upper right section states the date on which the report was generated, the page number, and the reporting period to which the report belongs (in the example shown, a '?' may be used to represent a reporting period when the report is applicable to more than one reporting period).

The second area of the header pertains to the recipient of the report. It identifies the district for which the report was produced, its IRN and COUNTY, the ITC and AREA COORDINATOR of the district.

That is followed by column headers indicating the data described on each detail line.





Calculations

Salary calculations are as follows:

If PAY TYPE = 'A', hourly salary is calculated using the following formula:

HOURLY SALARY = (PAY RATE/SCHEDULED WORK DAYS)/LENGTH OF WORK DAY

If PAY TYPE = 'H', annual salary is calculated using the following formula:

ANNUAL SALARY = PAY RATE * LENGTH OF WORK DAY (in hours)* SCHEDULE WORK

ANNUAL SALARY = PAY RATE * LENGTH OF WORK DAY (in hours)* SCHEDULE WORK
DAYS

Multiple Records

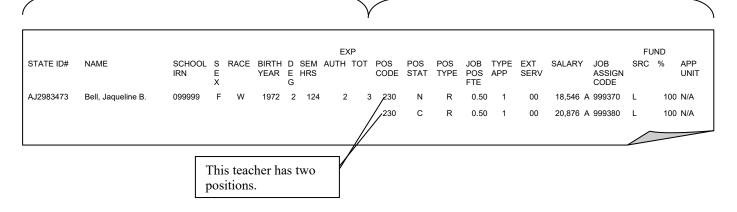
One person may have multiple positions. One position may have multiple fund source codes.



Multiple Positions

These columns include staff demographics. Each person will have only one demographic record, so there will be one line under these columns, per staff person.

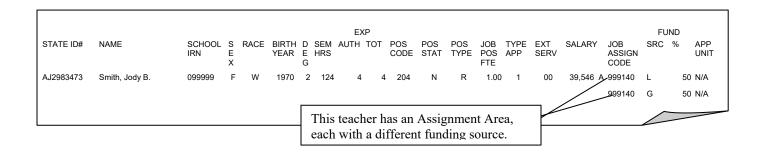
Data in these columns describe the position. One Staff Employment record is reported for each position for which a staff person is employed by the reporting district. There will be one line under these columns, for each position.



Multiple Funding Sources

of Education

A position may have multiple fund sources. Though the FTE for a position may be 1.0 or less, all positions are funded a total of 100%.





Report Layout/Sample

Sample, Certificated Staff

Program: EMIS_STAFF_DEMO_JOB_2XXX Ohio Department of Education Date: 06/28/2XXX
Source: EMIS_2XXX-2XXX Office of Data Services Page: 1
Education Management Information System Rpt Period: ?

Education Management Information System
Staff Data submitted to ODE as of MM/DD/2XXX
2XXX-2XXX Certified/Licensed Staff Demographics Report

District: Favorite Local SD Information Technology Center: TRECA IRN: 010101 County: Morrow Area Coordinator: 00

Building: Favorite High School

IRN: 010101

State ID#	NAME	GENDER RAC	BIRTH E YEAR	D E G	SEM HRS	YEARS AUTH EXP	POS CODE	POS STAT	JOB POS TYPE	POS FTE	TYPE APP	EXT SERV	SALARY	JOB ASSIGN CODE	FUI SRC		APP UNT
50000 151	111111111111111111111111111111111111111	02112211 1410		Ü	11110	110 111 2111	0022	01111				02111	01121111			Ü	01.1
OS0123456	ROSS, BETSY .	F W	1964	2	191	04	101	С	R	1.00	1	00	32,585	000000	L	100	N/A
OH1234567	ADAMS, ABIGAL	F W	1968	3	244	09	116	С	R	1.00	1	40	43,357	000000	L	100	N/A
AU2345678	REVERE, PAUL	M W	1957	3	254	00	230	N	S	1.00	1	00	38.85	999370	L	100	N/A
ОНЗ456789	HALE, NATHAN	M W	1976	3	172	00	230	N	S	1.00	1	00	38.85	999370	L	100	N/A
OH4567890	JEFFERSON, THOMAS	M W	1977	2	150	00	230	N	S	1.00	1	00	37.00	999370	L	100	N/A
OH5678901	WASHINGTON, MARTHA	F W	1971	2	135	00	230	N	S	1.00	1	00	38.85	999370	L	100	N/A
ОН6789012	ADAMS, SAMUEL	M W	1968	2	124	00	230	N	S	1.00	1	00	38.85	999370	L	100	N/A
OS7890123	WASHINGTON, GEORGE	M W	1953	2	155	00	230	N	S	1.00	1	00	38.85	999370	L	100	N/A
UD8901234	FRANKLIN, BENJAMIN	M W	1968	2	130	00	239	N	S	1.00	1	00	50.00	999370	L	100	N/A
UF9012345	HAMILTON, ALEXANDER	M W	1958	3	195	00	230	N	S	1.00	1	00	38.85	999370	L	100	N/A

When checking the errors under the Salary/Rate field, please note the following:

- @ denotes a missing VALUE for the Length of Work Day field
- # denotes a missing VALUE for the Days Scheduled field
- * denotes an error/tolerance check for the Salary/Rate field
- ! denotes a Contractor
- & denotes an ODE created Contracted Staff demo/job record



Program: EMIS_STAFF_DEMO_JOB_2XXX Ohio Department of Education Date: 06/28/2XXX
Source: EMIS_2XXX-2XXX Office of Data Services Page: 2

MIS 2XXX-2XXX Page:

Education Management Information System Rpt Period:

Staff Data submitted to ODE as of MM/DD/2XXX

2009-2010 Certified/Licensed Staff Demographics Report

District: Favorite Local SD Information Technology Center: TRECA

IRN: 010101 County: Morrow Area Coordinator: 0

Unduplicated District Head Count Total by Position Code For Favorite Local SD (010101)

Official/Administrative

101 Admin. Assistant	1
116 Community School Administrator	1
Professional - Educational	
230 Teaching Assignment	8



07

Sample, Classified Staff

Program: EMIS_STAFF_DEMO_JOB_2XXX Ohio Department of Education Date: MM/DD/2XXX Source: EMIS_2XXX-2XXX Office of Data Services Page: 2
Education Management Information System Rpt Period: ?

Staff Data submitted to ODE as of MM/DD/2XXX 2010-2011 Classified Staff Demographics Report

District: VeryBest JVSD Information Technology Center: ACCESS
IRN: 050505 County: Columbiana Area Coordinator:

Building: VeryBest Vocational School

IRN: 141414

11(11.	11111		D	JOB		JOB	
State ID#	NAME	BIRTH GENDER RACE YEAR	E SEM YEARS G HRS AUTH EX	POS POS POS TY P CODE STAT TYPE FTE AP	PE EXT P SERV SALARY		APP UNT
YU1234567	MADISON, JAMES	M W 1948 16.21(hourly	2 132 00 7) * 260(days per	113 C R 1.00 2 year) * 8.00(hours per			N/A
ОН2345678	ADAMS, JOHN	M W 1959 43,472(annual	0 000 00 .) / 260(days per	499 C R 1.00 2 year) / 8.00(hours per	,		N/A
ОН3456789	LAYFETTE, MARQUIS D.		1 000 00 v) * 260(days per	501 C R 1.00 2 year) * 8.00(hours per			N/A
ОН4567890	DAWES, WILLIAM	M W 1961 16.21(hourly	2 132 00 v) * 260(days per	501 C R 1.00 2 year) * 8.00(hours per			N/A
ОН5678901	LYTTON, BULWER .	M W 1954 12.79(hourly	1 000 00 v) * 260(days per	502 C R 1.00 2 year) * 8.00(hours per			N/A
ZC6789012	OTIS, JAMES	M W 1950 16.21(hourly	2 132 00 7) * 260(days per	502 C R 1.00 2 year) * 8.00(hours per			N/A

When checking the errors under the Salary/Rate field, please note the following:

- @ denotes a missing VALUE for the Length of Work Day field
- # denotes a missing VALUE for the Days Scheduled field
- * denotes an error/tolerance check for the Salary/Rate field
- ! denotes a Contractor
- & denotes an ODE created Contracted Staff demo/job record



Program: EMIS_STAFF_DEMO_JOB_2XXX Ohio Department of Education Date: MM/DD/2XXX

Source: EMIS 2XXX-2XXX Office of Data Services Page: 4
Education Management Information System Rpt Period: ?

Staff Data submitted to ODE as of MM/DD/2XXX 2XXX-2XXX Classified Staff Demographics Report

District: VeryBest JVSD Information Technology Center: ACCESS

IRN: 050505 County: Columbiana Area Coordinator: 07

Unduplicated District Head Count Total by Position Code For VeryBest JVSD (050505)

Official/Administrative	
113 Coordinator	1
Technical	
499 Other Technical	1
Office/Clerical	
501 Bookkeeping	2
502 Clerical	5
505 Teaching Aide	2
Service Work/Laborer	
902 Custodian	6
904 Food Service	2



Report Samples, .CSV files

There are two comma-delimited files that provide the same data as the .TXT files but allow the file to be imported into Excel or another PC application.

CSV File Format, General Information

This Comma Separated Value (CSV) format file contains a record for each staff member a district submitted during the reporting week.

In basic terms, the CSV file will contain the data element values separated by a comma to denote the end of one data element value and the start of a new one. For example, if you were to take the district IRN, its name, and county and convert it into a CSV file it would look like this:

012345, My District, Franklin

When imported into Excel, this string of comma separated values would be split into corresponding columns:

District IRN	District Name	County Name
012345	My District	Franklin

TIP: When importing data from a CSV file containing a numerical value that starts with a zero, like an IRN, it is important to import that type of data element as text and not a number in Excel. If imported as a numerical value, the first zero will be removed.

Header Information

The following is the header as it appears in the original CSV file. Note: the comma between each element name allows the data to be opened in Excel as a comma-delimited file without any additional formatting on the user's part.

The header record for the CSV file contains:

FIELD NAME
BLDG-IRN
BLDG-NAME
STATE-ID
STAFF-NAME
GENDER
RACE
BIRTH-YEAR
DEG
SEM-HOURS



YEARS-AUTH-EXP
POS-CODE
Pos-Stat
JOB-POS-TYPE
Pos-FTE
Түре-Арр
SALARY
JOB-ASSIGN-CODE
FUND-SRC
Fund-%
APP-UNIT
CREATED-BY-ODE-FLAG
CONTRACTOR-FLAG
STAFF-DATA-SUBMITTED-
TO-ODE-AS-OF

Detail Information

Each detail line in the CSV file contains data pertaining to a staff member whose records were submitted by the district. Quotes around the element protect from an inadvertent comma creating an additional field. All elements are created as string (text) elements.

ereating an additional me
FIELD NAME
BUILDING IRN
BUILDING NAME
Employee ID
EMPLOYEE NAME
GENDER
RACIAL/ETHNIC CATEGORY
BIRTH CC
BIRTH YY
EDUCATION LEVEL
SEMESTER HOURS
AUTHORIZED EXPERIENCE
POSITION CODE
POSITION STATUS
POSITION TYPE
Position FTE
TYPE OF APPOINTMENT
PAY AMOUNT
ASSIGNMENT AREA



POSITION FUND SOURCE
POSITION FUND SOURCE
PERCENT
APPROVED UNITS
CREATED BY ODE FLAG
CONTRACTOR FLAG
DATE SUBMITTED TO ODE



Sample, CSV File

Note: both CSV files look the same internally. Be sure you note the last part of the file name extension since it is the easiest way to determine what file is open.

Note: a space line was added between each record for readability. It does not appear in the file itself.

Bldg-IRN, Bldg-Name, State-ID, Staff-Name, Gender, Race, Birth-Year, Deg, Sem-Hours, Years-Auth-Exp, Pos-Code, Pos-Stat, Job-Pos-Type, Pos-FTE, Type-App, Salary, Job-Assign-Code, Fund-SRC, Fund-%, App-Unit, Created-By-ODE-Flag, Contractor-Flag, Staff-Data-submitted-to-ODE-as-of

050505, "Excellence JVSD ,902,C,R,1.00,2, 12.77,000000,L,100,N/A ,"N","N	",ZC3101020,"MACARTHUR, JAMES ",20110627	",M,W,1938,0,000,00
141414, "Excellence Vocational School ,113,C,R,1.00,2, 16.21,000000,L,100,N/A ,"N","N		",F,W,1948,2,132,00
141414, "Excellence Vocational School ,499,C,R,1.00,2, 43472.00,000000,L,100,N/A ,"N","N		",M,W,1959,0,000,00
141414, "Excellence Vocational School ,501,C,R,1.00,2, 16.21,000000,L,100,N/A ,"N","N		",F,W,1959,1,000,00
141414, "Excellence Vocational School ,501,C,R,1.00,2, 16.21,000000,L,100,N/A ,"N","N		",M,W,1961,2,132,00
141414, "Excellence Vocational School ,502,C,R,1.00,2, 12.79,000000,L,100,N/A ,"N","N		",M,W,1954,1,000,00
141414, "Excellence Vocational School ,502,C,R,1.00,2, 16.21,000000,L,100,N/A ,"N","N		",M,W,1950,2,132,00
141414, "Excellence Vocational School ,502,C,R,1.00,2, 12.79,000000,L,100,N/A ,"N","N		",M,W,1947,0,000,00
141414, "Excellence Vocational School ,502,C,R,1.00,2, 32624.00,000000,L,100,N/A ,"N","N		",M,W,1958,0,000,00
141414, "Excellence Vocational School ,502,C,R,1.00,2, 12.79,000000,L,100,N/A ,"N","N		",M,W,1948,0,000,00



Error Detection and Correction

If there are discrepancies between what is on the report, and what is actually occurring in your district, there could be a coding error. The following checklists are for the district for which the report is generated. Things to check include:

- ☑ Check to see if data elements all use valid options (included on checks listed under "ODE Processing" section of this document).
- ☑ Is the salary amount listed reflect what each employee is being paid?
- ☑ If an employee has multiple positions, does the *Position FTE* for that employee exceed 1?
- ☑ Has the appropriate JOB ASSIGNMENT CODE been used?
- ✓ Have the administrators responsible for making decisions about human and/or financial resources confirm that the appropriate *POSITION FUND SOURCES* are used AND that the *POSITION FUND SOURCES* are allocated appropriately.

Common Errors

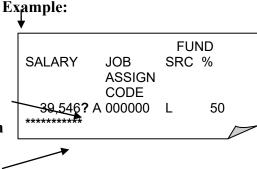
If certain data are missing from particular elements used to calculate hourly or annual salary, a flag will appear under the salary field. The type of flag will indicate the type of error. There are three types of symbols that may appear next to and under the salary field.



Explanation

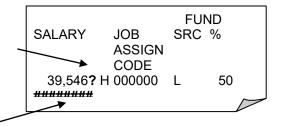
- If the annual salary is not greater than or equal to the state average minimum for last year, AND/OR
- If the annual salary <u>is not</u> less than or equal to the state average maximum for last year, a question mark (?) appears next to the data in the salary column and asterisks appear beneath the same data element.

Even though a flag appears, these data may not be wrong, but the data element in question is flagged to alert districts to verify the accuracy of the value.





If a value is missing from the SCHEDULED WORK DAYS field, a question mark "?" appears next to the data in the salary column and # symbols appear in a line beneath the same data element.







• If a value is missing from the LENGTH OF WORK DAY field, a question mark "?" appears next to the data in the salary column and @ signs appear in a line beneath the same data element. NOTE: IF there are multiple errors, the symbol for the last error checked will appear.

			FUI	VID.
	SALARY	JOB	SRC	
	O, L, III	ASSIGN	5,10	70
		CODE		
	39,546 ? A	000000	L	50
	@@@@@			
_				



INDEX

\boldsymbol{A}
Absence Days 6 Assignment Area 6, 17 Attendance Days 6 Authorized Experience Years 6
B
Building IRN6, 8, 16
C
Calculation
D
Data Source 3, 6, 8 Date of Birth 6 District IRN 15
\boldsymbol{E}
Education Level 6, 16 Employee Name 6, 16 Employee State ID 6, 8, 16 Error Detection 19 Extended Service 6
F
FTE
G
Gender6, 15, 16, 18

Grade Level 6
L
Length of Work Day 9, 11, 13, 20 Local Contract Code
P
Pay Amount/Rate 6 Pay Type 6, 9 Position Code 5, 8, 12, 14, 16 Position FTE 6, 16, 19 Position Fund Source Percent 6, 17 Position Separation Reason 6 Position Start Date 6 Position Status 6, 7, 16
Position Type
R
Racial/Ethnic Category
S
Scheduled Work Days9, 19Selection Criteria7Semester Hours6, 16
Significance
Total Experience Years

