

Department of Education & Workforce



OHIO'S SCHOOL REPORT CARDS

Analyzing and Using the Data

Office of Accountability Department of Education & Workforce

November 5, 2024






AGENDA

Report Card Resources
 Secure Data Center
 Reporting Process Timeline
 Analyzing and Using the Data



REPORT CARD RESOURCES



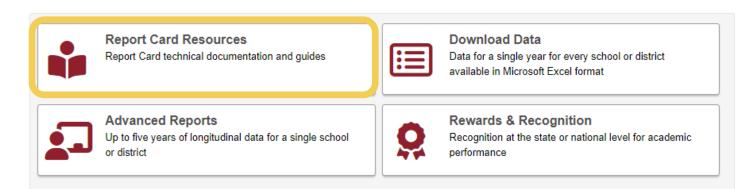


Ohio School Report Cards are required by law to provide parents, caregivers, community members, educators and policymakers information about district and school performance — to celebrate successes and identify areas for improvement. The information provides transparent reporting to drive local conversations on continuous improvement and identify schools that need intensive supports. The report cards establish high expectations for the education community while showing progress toward equitable outcomes for all Ohio students.

Report cards are only one part of Ohio's education story. To get a more complete picture, it is essential to visit schools, talk to educators, parents and students, and review school or district websites. Many great things are happening every day in Ohio's schools!

Search for a school or district...

Q



http://reportcard.education.ohio.gov



KEY RESOURCES


- > 2024 Report Card Guides: These comprehensive guides provide an overview of the performance evaluation system for districts and schools in Ohio.
 - <u>Traditional Report Card Guide</u>
 - Career Technical Planning District Report Card Guide 🔁
 - Dropout Prevention and Recovery Report Card Guide 🔂
- » Understanding Student Placement for Ohio's Differentiated Accountability

Systems This new expanded guide includes the Where Kids Count Methodology as well as definitions and business rules for the Traditional Report Card, the Career Technical Planning District report card, and Dropout Prevention and Recovery Community School Report Card.

- ➤ EMIS/Accountability Crosswalk for Administrators In the spreadsheet provides estimated timelines for the closure of EMIS collections and appeal dates, assisting districts in scheduling reviews of EMIS data within the Secure Data Center for Report Card purposes. Additionally, the 'Where Can I Find' pages offer breadcrumb trails leading to associated reports in the Download Data, Student Recovery Dashboards, Advanced Reports, and SDC.
- » Report Card Disclaimers and Release Notes: Items are available on a rolling basis.



Guide to 2023-2024 Ohio School Report Cards









Additional Technical Documentation and Resources



DEW provides resources to assist in understanding the local report cards.

- » Getting Started
- » Financial Data
- Student Enrollment and School Choice
- Student Attendance
- » Positive Behavioral

Intervention and

Supports (PBIS)

- » School Choice and Student Opportunity
 - » Wellness and Physical Education

Component Measure Inputs Goals Points Chronic Absenteeism Measure Applicable Chronic Absenteeism Percent 2022-2023 Points Points Possible Chronic Absenteeism Indicator Yes 20.20% 5 5 Previous Year Percent Change 0.0% **Gifted Measure** Applicable Performance Index Percent 2022-2023 Points Points Possible Gifted Performance Index Yes 96.5% 0 5 Star Rating Yes Not Applicable 3, 4, 5 Star Gifted Progress 0 5 Gifted Identification Percent Gifted Id and Services Yes 70.0% 5 Applicable Points Possible ELP Measure English Learner Proficiency 2022-2023 Points English Language Proficiency Improvement Indicator Yes 46.60% 0 5 Previous Year Proficiency Change Error ELA Achievement Measure Applicable Performance Index 2022-2023 Points Points Possible ELA Achievement - All Students Yes 80.94 ELA Achievement - American Indian/Alaskan Native Yes 71.26 1 ELA Achievement - Asian/Pacific Islander Yes 87.58 1 Yes ELA Achievement - Black, Non-Hispanic 57.17 Yes ELA Achievement - Hispanic 68.05 1 ELA Achievement - Multiracial Yes 73.14 0 1 ELA Achievement - White, Non-Hispanic Yes 85.09 1 Yes ELA Achievement - Economic Disadvantaged 66.10 1 ELA Achievement - Students with Disabilities Yes 53.24 1 ELA Achievement - English Learners Yes 64.57 FLA Growth Measure Annlicable 2022-2023 Points Growth Index Points Possible

Report Card Component Calculator

GETTING STARTED

- » Component Calculator for Traditional Report Cards 🗐 Presentation 🔂 Video
- Complete traditional Report Card Technical Document [A]
 - Overview Presentation 1/2 Video



≡

State Report Card

Advanced Reports

Download Data

Archives

Resources



f

Ohio School Report Cards are required by law to provide parents, caregivers, community members, educators and policymakers information about district and school performance — to celebrate successes and identify areas for improvement. The information provides transparent reporting to drive local conversations on continuous improvement and identify schools that need intensive supports. The report cards establish high expectations for the education community while showing progress toward equitable outcomes for all Ohio students.

Report cards are only one part of Ohio's education story. To get a more complete picture, it is essential to visit schools, talk to educators, parents and students, and review school or district websites. Many great things are happening every day in Ohio's schools!

	Search for a school or district		Q
Report Card Reso	urces ocumentation and guides		Download Data Data for a single year for every school or district available in Microsoft Excel format
Advanced Reports Up to five years of longit or district	s udinal data for a single school	Ö	Rewards & Recognition Recognition at the state or national level for academic performance

http://reportcard.education.ohio.gov



DATA RESOURCES

		<u>ılı.</u>		
Report Card Page	Download Data	Advanced Reports	Student Recovery Dashboard	Secure Data Center
Public Access	Public Access	Public Access	Public Access	No Public Access
View report card for any district or building.	View data for every district/building for a single year.	Up to five years of longitudinal data for a single district/building.	Longitudinal data in graph/chart format. Can disaggregate & select multiple districts or buildings.	Access through OH ID : Report Portal. Critical to check for report card purposes. Access student level information.

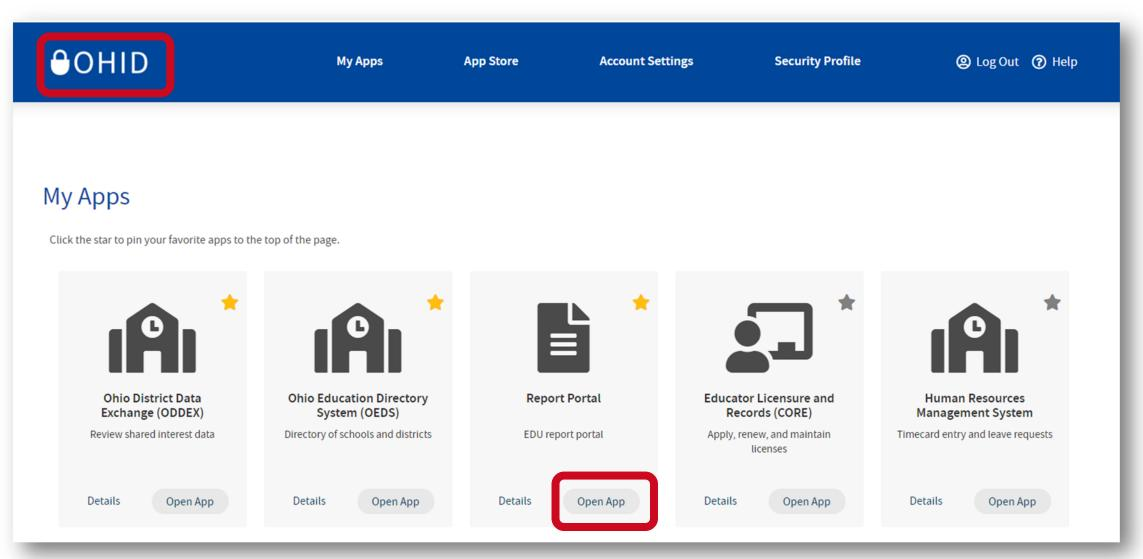


SECURE DATA CENTER ACCESS AND

PROCESSING SCHEDULE



SECURE DATA CENTER





SECURE DATA CENTER

- Available to school and district staff
- A way for staff to review data submitted to the department
- Accessed through OH ID portal
- Must be assigned appropriate OEDS role
- SDC Resources

Secure Data Center

<u>Ohio Revised Code</u> and <u>Ohio Administrative Code</u> require districts to report data to EMIS and to verify and approve all EMIS data. Data should be reviewed and verified prior to the close of the <u>different data collections</u>. This verification should include all relevant reports, including those in the Secure Data Center (SDC).

The Secure Data Center (SDC) is an interactive tool that allows districts to review data well before the data is final and the Report Cards are released. *The SDC is the main resource districts should use to review Report Card Data.*

To access the SDC, log in to <u>your OH|ID account</u> and select the Report Portal tile. If you do not have the access needed to view the SDC, work with your district's OEDS administrator.

The <u>Secure Data Center – Status of Reports</u> webpage includes a listing of the reports included in the SDC and the years for which the data is available. This is the page to review to determine which data for the coming report card is currently available.

SDC RESOURCES AND HELP

The following resources provide information about the SDC, including information about the data and reports included, how to access the SDC, and how the SDC can benefit your district.

- » New EMIS Coordinator Sessions
 - Report Portal: Secure Data Center (SDC), April 19, 2024
 - Secure Data Center (SDC), August 21, 2023
- » OAEP Presentation
 - <u>Report Portal</u>, May 7, 2024
- » Report Card Resources

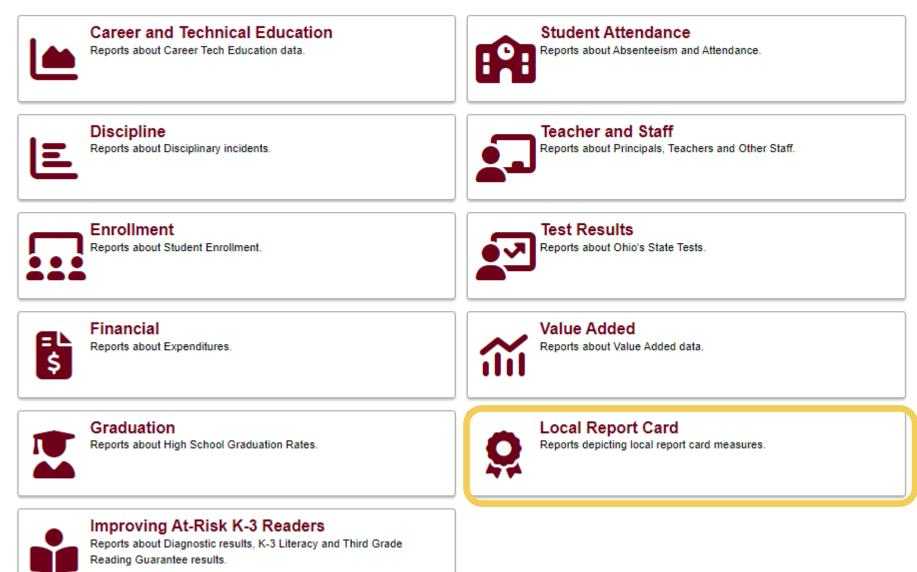
If the above resources don't answer your questions about navigating the SDC or understanding what you are seeing in the SDC, or if you have other questions about the SDC, please send an email to <u>datamanagement@education.ohio.gov</u>.

For help with EMIS reporting, work with your EMIS coordinator and the documentation posted on <u>the EMIS website</u>. For additional assistance, contact your district's Information Technology Center (ITC).



Ohio Department of Education and Workforce Report Portal

Secure Data Center



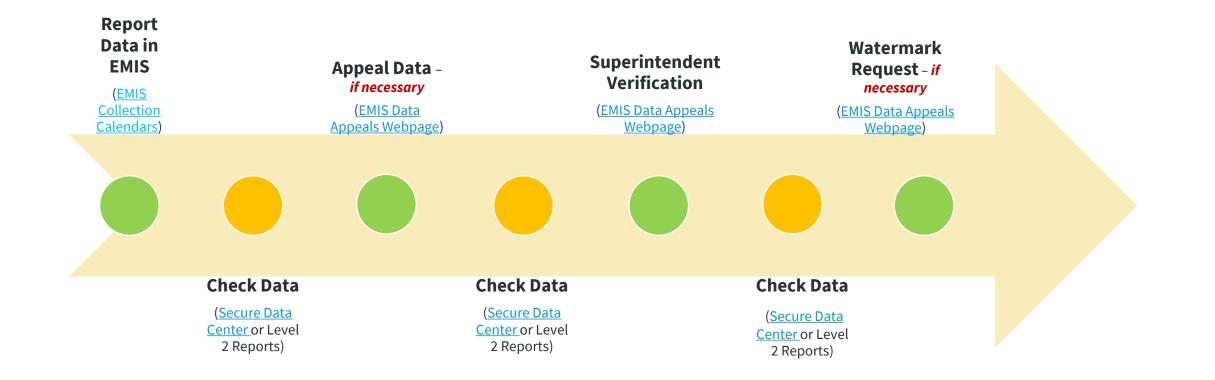
LOCAL REPORT CARD- TRADITIONAL

Department of Education & Workforce	District Loca	al Report Card Rep	orts		Data Last Updated:	
	Select a District:	~	Select a Scl 2023-2024	hool Year:	7/22/2024 7:30:14 AM	Reports depicting local report card measures.
Overall Rating	District Details	Achievement	Progress	Gap Closing	Early Literacy	
Graduation Rates	College, Career, Workforce and Military Readiness	College, Career, Workforce and Military Readiness Report Only	Gifted	Chronic Absenteeism	Student Opportunity Profiles	District Local Report Card District report depicting report card measures.
College Enrollment and Graduation	Non-Graduate Measures	Performance Indicators	Ratings and measures a all applicable EMIS colle Reports marked in gold or have very limited 202 be removed as data bec	are not final until the close of ection and appeals windows. do not currently contain data, 24 data available. Coloring will come available.	Important Information about 2023-2024 School Year Reports	School Local Report Card School report depicting report card measures.
			about 202	t Information 3-2024 School Reports		Be sure to hover and Read Important Information

REPORTING PROCESS TIMELINE



REPORTING PROCESS TIMELINE





ANALYZING AND USING REPORT CARD DATA



What does the Report Card data tell us?

- Business Rule?
- Reporting Error?
- True patterns
 - Leads to more questions about what is happening at the school/district
 - Talk with district/school personnel to determine the root cause



OHIO SCHOOL REPORT CARD: FREQUENTLY ASKED QUESTION

Why didn't my District receive X component?



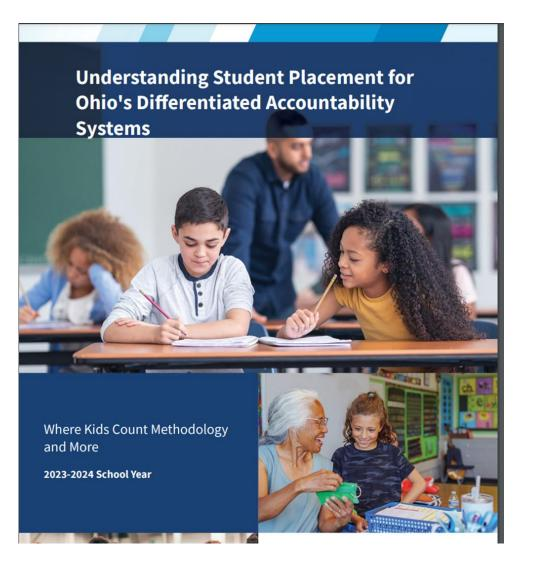
N SIZE REQUIREMENTS

- In most circumstances, it is due to not having enough **<u>accountable</u>** students
 - Most components on the Ohio School Report card need at least <u>10</u> accountable students
 - Student Groups in the Gap Closing Component need <u>15</u> accountable students
- Students can be excluded from a district's component calculation for various reasons
 - One of the most common is due to not meeting the enrollment requirements



ENROLLMENT REQUIREMENTS FOR ACCOUNTABILITY

- Measures/Components rely on <u>enrollment</u> rather than attendance
- Does not matter how many days the student is absent
- Depends on Eligibility Criteria used for the measure or component (i.e.
 Does it use the Full Academic Year or is there a different enrollment criteria?)



COMPONENT DISTRIBUTIONS

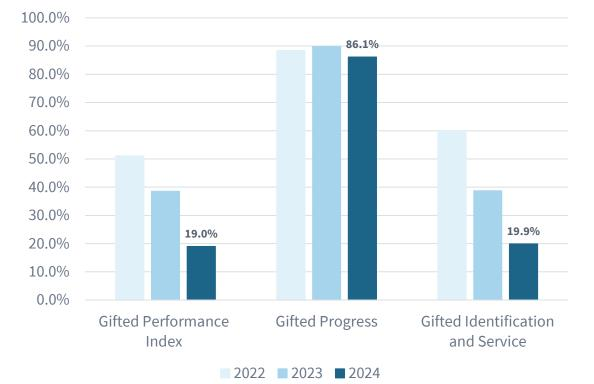
District-Level Component Rating Distribution							
	1 Star	2 Stars	3 Stars	4 Stars	5 Stars		
Achievement	1.5% (9)	13.3% (81)	34.8% (211)	35.7% (217)	14.7% (89)		
Progress	11.2% (68)	30.9% (187)	25.1% (152)	21.9% (133)	10.9% (66)		
Gap Closing	0.5% (3)	12.7% (77)	25.2% (153)	32.6% (198)	29.0% (176)		
Early Literacy	4.1% (25)	16.0% (97)	42.6% (258)	28.1% (170)	9.1% (55)		
Graduation	4.0% (24)	8.4% (51)	17.3% (105)	28.7% (174)	41.6% (252)		

School-Level Component Rating Distribution (Traditional and Community Schools)								
	1 Star	2 Stars	3 Stars	4 Stars	5 Stars			
Achievement	11.1% (344)	23.4% (725)	24.5% (758)	26.3% (814)	14.6% (452)			
Progress	6.6% (196)	24.2% (715)	33.3% (985)	22.6% (736)	11.0% (326)			
Gap Closing	6.6% (214)	17.7% (578)	22.2% (722)	27.9% (910)	25.6% (835)			
Early Literacy	24.3% (416)	19.0% (325)	30.1 (515)	20.2% (346)	6.5% (111)			
Graduation	14.8% (120)	10.2% (83)	14.2% (115)	24.7% (200)	36.0% (292)			

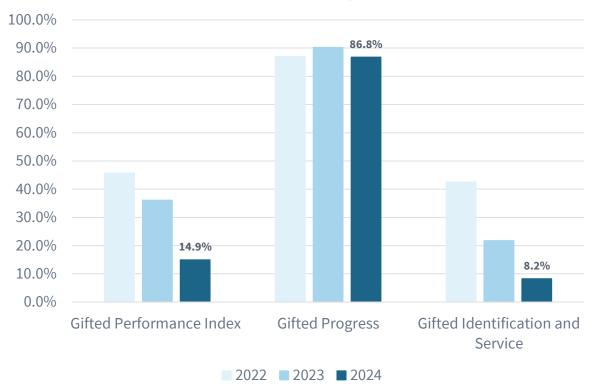


Ohio

GIFTED INDICATOR DISTRIBUTION



Percent of <u>Schools</u> Meeting The Indicator



Percent of <u>Districts</u> Meeting The Indicator

EXAMPLE 1





Overall Rating

Print

preparing for work or college.

is comprised of five rated components. The College, Career, Workforce and Military Readiness Component is report only and does not contribute to the overall rating on the 2024 Ohio School Report Cards.

Achievement Gap Closing ***** Progress ***** **** Exceeds state This component represents This component looks closely at Significant evidence Exceeds state The Gap Closing Component is a standards in standards in closing whether student performance on the growth all students are making that the school measure of the reduction in educational gaps state tests met established academic based on their past performances. exceeded student educational gaps for student growth achievement thresholds and how well students groups. View More Data expectations. performed on tests overall. View More Data Gifted View More Data College, Career, Graduation Early Literacy **** View More Data Workforce and The Graduation Component is a The Early Literacy Component is a Meets state Military Readiness View More Data measure of the four-year adjusted measure of reading improvement standards in early literacy (K-3). cohort graduation rate and the fiveand proficiency for students in This component looks at how wellyear adjusted cohort graduation kindergarten through third grade. prepared Ohio's students are for View More Data rate. future opportunities, whether training in a technical field or

Districts and schools receive an overall rating of 1 to 5 stars in half-star increments. The overall rating



COMPONENT DISTRIBUTIONS

	District-Level Component Rating Distribution							
	1 Star	3 Stars	4 Stars	5 Stars				
Achievement	1.5% (9)	13.3% (81)	34.8% (211)	35.7% (217)	14.7% (89)			
Progress	11.2% (68)	30.9% (187)	25.1% (152)	21.9% (133)	10.9% (66)			
Gap Closing	0.5% (3)	12.7% (77)	25.2% (153)	32.6% (198)	29.0% (176)			
Early Literacy	4.1% (25)	16.0% (97)	42.6% (258)	28.1% (170)	9.1% (55)			
Graduation	4.0% (24)	8.4% (51)	17.3% (105)	28.7% (174)	41.6% (252)			

School-	School-Level Component Rating Distribution (Traditional and Community Schools)							
	1 Star	2 Stars 3 Stars		4 Stars	5 Stars			
Achievement	11.1% (344)	23.4% (725)	24.5% (758)	26.3% (814)	14.6% (452)			
Progress	6.6% (196)	24.2% (715)	33.3% (985)	22.6% (736)	11.0% (326)			
Gap Closing	6.6% (214)	17.7% (578)	22.2% (722)	27.9% (910)	25.6% (835)			
Early Literacy	24.3% (416)	19.0% (325)	30.1 (515)	20.2% (346)	6.5% (111)			
Graduation	14.8% (120)	10.2% (83)	14.2% (115)	24.7% (200)	36.0% (292)			





Overall Rating

Print

Districts and schools receive an overall rating of 1 to 5 stars in half-star increments. The overall rating is comprised of five rated components. The College, Career, Workforce and Military Readiness Component is report only and does not contribute to the overall rating on the 2024 Ohio School Report Cards.

Achievement This component represents whether student performance on state tests met established thresholds and how well students performed on tests overall.	Exceeds state standards in academic achievement View More Data	Progress This component looks closely at the growth all students are making based on their past performances.	Significant evidence that the school exceeded student growth expectations.	Gap Closing The Gap Closing Component is a measure of the reduction in educational gaps for student groups.	Exceeds state standards in closing educational gaps View More Data Gifted
Graduation The Graduation Component is a measure of the four-year adjusted cohort graduation rate and the five- year adjusted cohort graduation rate.	View More Data	Early Literacy The Early Literacy Component is a measure of reading improvement and proficiency for students in kindergarten through third grade.	Meets state standards in early literacy (K-3).	College, Career, Workforce and Military Readiness This component looks at how well- prepared Ohio's students are for future opportunities, whether training in a technical field or preparing for work or college.	View More Data

Gap Closing

The Gap Closing component shows how well schools are meeting the performance expectations for our students in English language arts, math, and graduation. It also measures how schools are doing in supporting English learners to increase language proficiency, reducing chronic absenteeism for all students, and identifying gifted students and providing gifted services.

Measure/Indicator	Detail	Possible Points	Points Earned
English Language Arts Achievement	Met annual goal/individual student group level	4	4
Math Achievement	Met annual goal/individual student group level	4	4
English Language Arts Growth	Met annual goal/individual student group level	4	0
Math Growth	Met annual goal/individual student group level	4	3
Graduation	Met annual goal/individual student group level	0	0
English Learners	Meet annual goal or show improvement for prior year; English learners' performance on OELPA	0	0
Chronic Absenteeism	Met annual goal or show improvement from prior year	5	5
	Gifted Progress	0	0
Gifted Performance Indicator	Gifted Performance Index	5	0
	Gifted Identification and Services	5	0
Preliminary Points			16
Demotion Required			No
Final Points		31	16



Gifted Performance Indicator Overview

The Gifted Performance Indicator includes three elements: Gifted Performance Index, Gifted Progress, and Gifted Identification and Service. Points are awarded separately per element; they contribute 5 points to the Gap Closing Component Rating when they are met, and 0 points when they are not met. If an element cannot be calculated, it does not factor into the Gap Closing Component Rating.

Gifted Performance Index

	Gifted Performance	Maximum Gifted	Gifted Performance Index	Gifted Performance Index	Gifted Performance
	Index	Performance Index	Percentage	Percentage Goal	Index Met?
Gifted Performance Index	118.636	121.935	97.3%	97.5%	\otimes

Gifted Progress

	Gifted Progress	Gifted Progress Goal	Gifted Progress Met?
Gifted Progress	NR	3 Stars	NC

Gifted Identification and Service

	Identification and Service Points Earned	Identification and Service Points Possible	Identification and Service Percentage	Identification and Service Percentage Goal	Identification and Service Met?
Gifted Identification and Service	78	115	67.8%	80%	\bigotimes



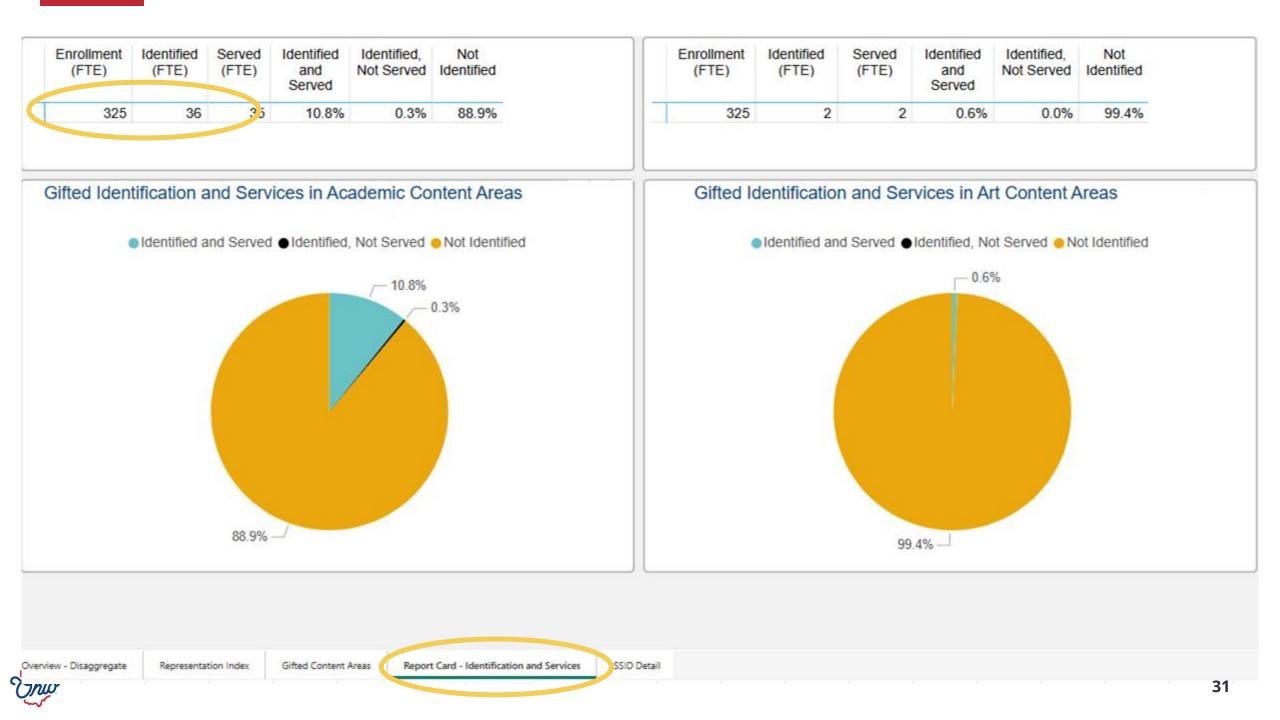
2023-2024 Gifted Performance Indicator Technical Documentation

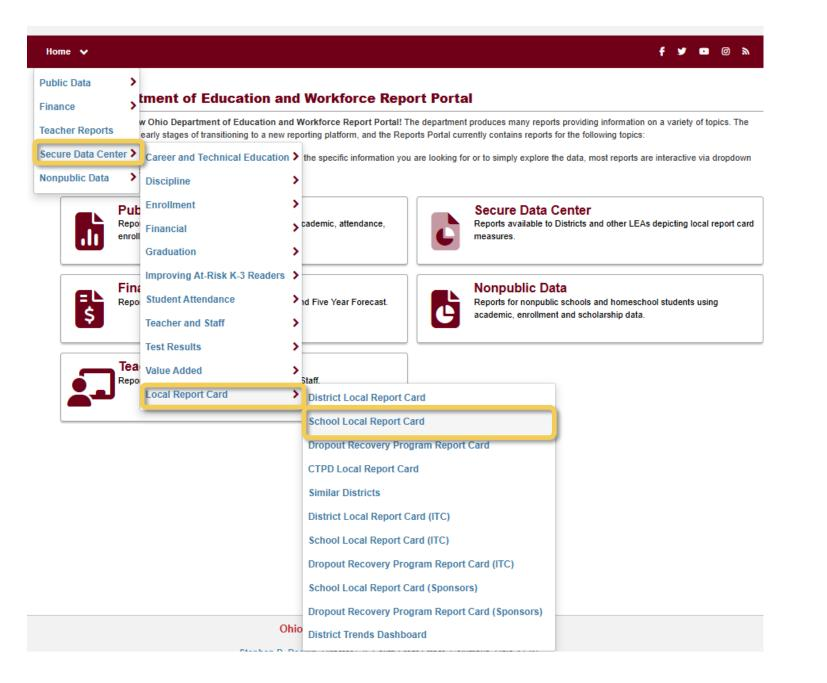
f 🔰 🖸 🚳 🔈

Finance >			Workforce Report Port						
Teacher Reports				nt produces many reports providing information on a variety of topics. The irrently contains reports for the following topics:					
Secure Data Center >	Career and Technical Education	n > t	the specific information you are looking	for or to simply explore the data, most reports are interactive via dropdowr					
Nonpublic Data 💦 📏	Discipline	>							
Pub Repo		>	District Enrollment	Secure Data Center					
	Financial	>	School Enrollment	Reports available to Districts and other LEAs depicting local report car measures.					
	Graduation	>	School Enrollment (Sponsors)						
— Fin	Improving At-Risk K-3 Readers	>	District Gifted Enrollment	Nonpublic Data					
EL Repo	Student Attendance	>	School Gifted Enrollment	Reports for nonpublic schools and homeschool students using					
\$	Teacher and Staff	>		academic, enrollment and scholarship data.					
	Test Results	>							
	Value Audeu	>	Staff.						
	Local Report Card	5							

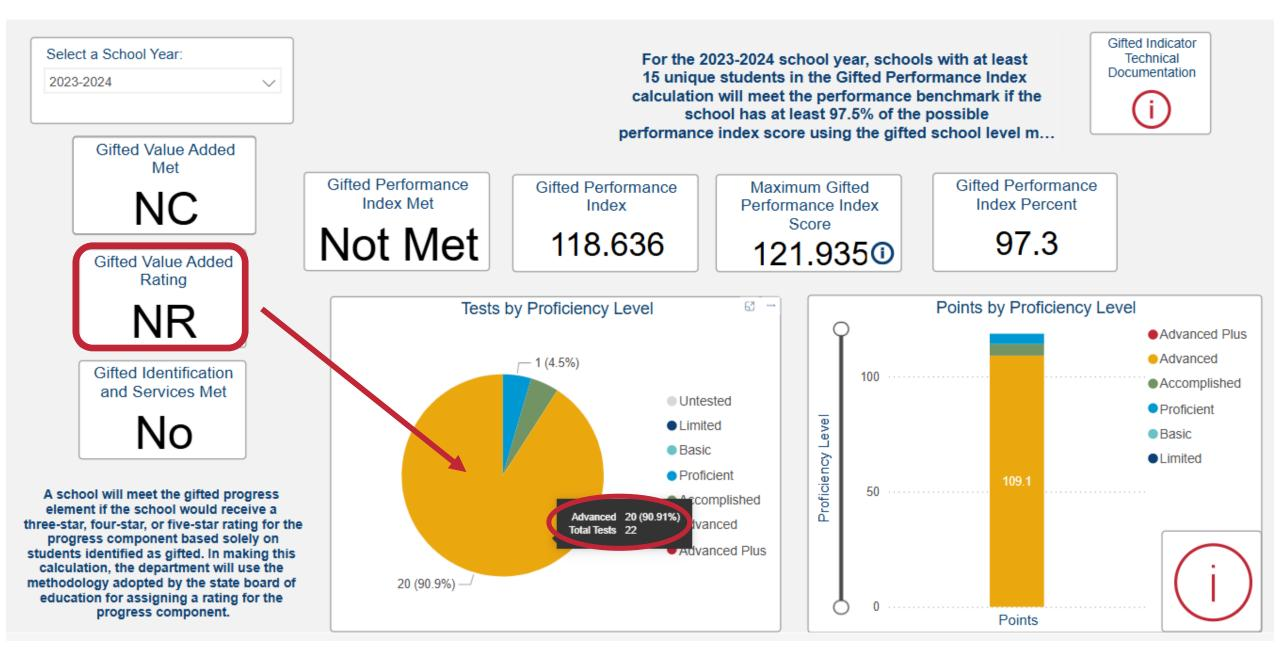


Home 👽









f У 🖸 🖉 🔈

Finance >			-						
Toachor Donorte				nt produces many reports providing information on a variety of topics. The irrently contains reports for the following topics:					
Secure Data Center >	Career and Technical Education	1 >	the specific information you are looking	for or to simply explore the data, most reports are interactive via dropdowr					
Nonpublic Data >	Discipline	>							
Put		>	District Enrollment	Secure Data Center					
Repo	Financial	>	School Enrollment	Reports available to Districts and other LEAs depicting local report car measures.					
	Graduation		School Enrollment (Sponsors)						
S Fina Repo	Improving At-Risk K-3 Readers	>	District Gifted Enrollment	Nonpublic Data					
		>	School Gifted Enrollment	Reports for nonpublic schools and homeschool students using academic, enrollment and scholarship data.					
	Teacher and Staff	>		academic, en onnen and oonendering data.					
	Test Results	>							
Tea Repo	Value Audeu	>	Staff.						
	Local Report Card	<u> </u>							



Home 👽

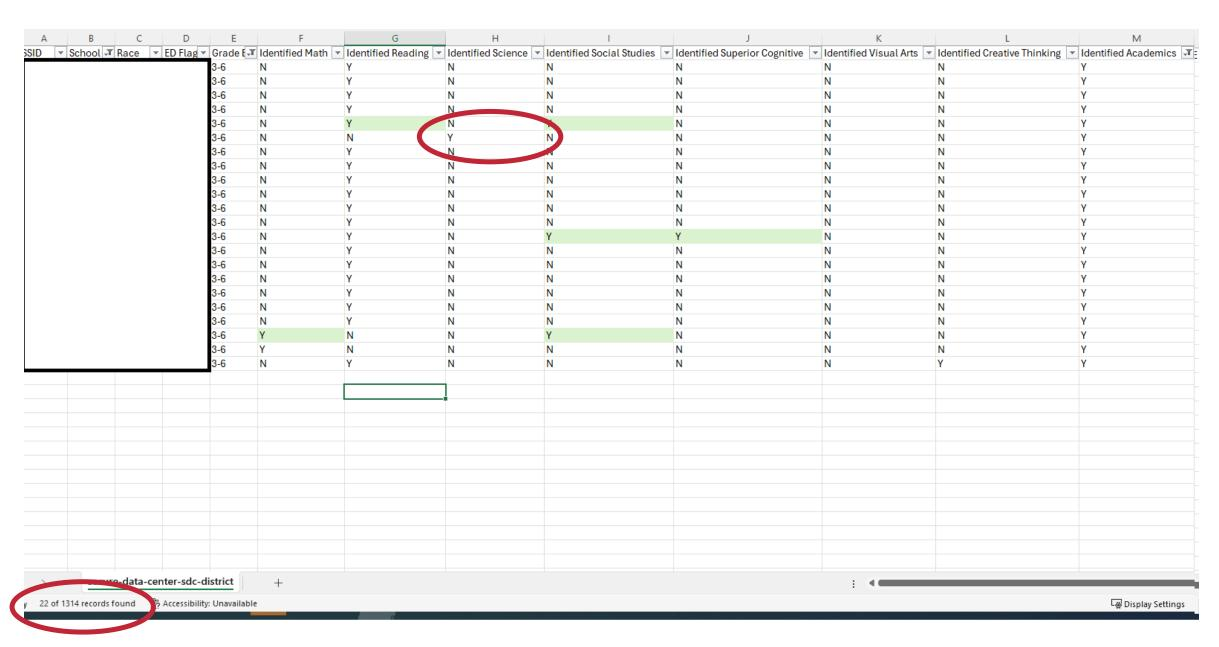
Ohiu	2' Education Workford	n & xe		Dis		inteu L	.moim	ient - t	SSID D	claiis							J		
Choose a S	chool Yea	ır			Choose	a District							hoose a C	Grade Ba	nd		Choose a	an SSID	
2023-2024 School Year 🗸 🗸			\sim	All V										$\overline{}$	All				
SSID	School IRN	Race	ED Flag	Grade Band	Identified Math	Identified Reading	Identified Science	Identified Social Studies	Identified Superior Cognitive	Identified Visual Arts	Identified Creative Thinking	Served Math	Served Reading	Served Science	Served Social Studies	Served Superior Cognitive	Served Visual Arts	Served Creative Thinking	Identi Acade
				9-12	N	N	N	N	N	N	N	N	N	N	N	N	N	N	N
				3-6	N	N	N	N	N	N	N	N	N	N	N	N	N	N	N
				9-12	N	N	N	N	N	N	N	N	N	N	N	N	N	N	N
				3-6	N	N	N	N	N	N	N	N	N	N	N	N	N	N	N
				3-6	N	N	N	N	N	N	N	N	N	N	N	N	N	N	N
				3-6	N	N	N	N	N	N	N	N	N	N	N	N	N	N	N
				7-8	N	N	N	N	N	N	N	N	N	N	N	N	N	N	N
				3-6	N	N	N	N	N	N	N	N	N	N	N	N	N	N	N
				3-6	N	N	N	N	N	N	N	N	N	N	N	N	N	N	N
				3-6	N	N	N	N	N	N	N	N	N	N	N	N	N	N	N
				3-6	N	N	N	N	N	N	N	N	N	N	N	N	N	N	N
				3-6	N	Y	N	N	N	N	N	N	Y	N	N	N	N	N	Y
				9-12	N	N	N	N	N	N	N	N	N	N	N	N	N	N	N
				3-6 3-6	N N	N	N	N	N	N	N N	N	N N	N N	N	N	N	N	N
				3-6	N	N	N	N	N	N	N	N	N	N	N	N	N	N	N
				K-2	N	N	N	N	N	N	N	N	N	N	N	N	N	N	N
				K-2	N	N	N	N	N	N	N	N	N	N	N	N	N	N	N
				3-6	N	N	N	N	N	N	N	N	N	N	N	N	N	N	N
				3-6	N	N	N	N	N	N	N	N	N	N	N	N	N	N	N
				3-6	N	N	N	N	N	N	N	N	N	N	N	N	N	N	N
				K-2	N	N	N	N	N	N	N	N	N	N	N	N	N	N	N
				9-12	N	N	N	N	N	N	N	N	N	N	N	N	N	N	N
				3-6	N	N	N	N	N	N	N	N	N	N	N	N	N	N	N
				K-2	N	N	N	N	N	N	N	N	N	N	N	N	N	N	N
				9-12	N	Y	N	N	N	N	N	N	Y	N	N	N	N	N	Y
				7-8	N	N	N	N	N	N	N	N	N	N	N	N	N	N	Ν
1				7-8	N	N	N	N	N	N	N	N	N	N	N	N	N	N	N

ag • Gradet	 Identifi 	 Identifi 	Identifi	 Identifi 	dentifi	 Identifi 	dentifi	 Served 	Served '	Served	Identified Academics	TS rved	r Identifi	 Served F 	TE				
3-6	N	Y	N	N	N	N	N	N	Y	N	N	N	N	N		1	N	N	
K-2	N	N	Y	N	N	N	N	N	N	Y	N	N	N	N	Y	Y	N	N	
3-6	N	N	N	Y	N	N	N	N	N	N	Y	N	N	N	Y	Y	N	N	
K-2	Y	Y	Y	N	N	N	N	Y	Y	Y	N	N	N	N	Y	Y	N	N	
3-6	N	N	N	Y	N	N	N	N	N	N	Y	N	N	N	Y	Y	N	N	
3-6	N	Y	N	N	N	N	N	N	Y	N	N	N	N	N	Y	Y	N	N	
3-6	N	Y	N	N	N	N	N	N	N	N	N	N	N	N	Y	N	N	N	
K-2	N	N	Y	N	N	N	N	N	N	Y	N	N	N	N	Y	Y	N	N	
K-2	N	N	Y	N	N	N	N	N	N	Y	N	N	N	N	Y	Y	N	N	
3-6	N	Y	N	N	N	N	N	N	Y	N	N	N	N	N	Y	Y	N	N	
3-6	N	Y	N	Y	N	N	N	N	Y	N	Y	N	N	N	Y	Y	N	N	
3-6	N	N	Y	N	N	N	N	N	N	Y	N	N	N	N	Y	Y	N	N	
3-6	N	Y	N	N	N	N	N	N	Y	N	N	N	N	N	Y	Y	N	N	
3-6	N	N	N	Y	N	N	N	N	N	N	Y	N	N	N	Y	Y	N	N	
3-6	N	Y	N	N	N	N	N	N	Y	N	N	N	N	N	Y	Y	N	N	
3-6	N	N	N	Y	N	N	N	N	N	N	Y	N	N	N	Y	Y	N	N	
3-6	N	Y	N	N	N	N	N	N	Y	N	N	N	N	N	Y	Y	N	N	
3-6	N	Y	N	N	N	N	N	N	Y	N	N	N	N	N	Y	Y	N	N	
K-2	Y	Y	Y	N	N	N	N	Y	Y	Y	N	N	N	N	Y	Y	N	N	
K-2	Y	Y	Y	Y	N	N	N	Y	Y	Y	Y	N	N	N	Y	Y	N	N	
3-6	N	Y	N	N	N	N	N	N	Y	N	N	N	N	N	Y	Y	N	N	
3-6	N	Y	N	N	N	N	N	N	Y	N	N	N	N	N	Y	Y	N	N	
3-6	N	Y	N	Y	Y	N	N	N	Y	N	Y	Y	N	N	Y	Y	N	N	
3-6	N	Y	N	N	N	N	N	N	Y	N	N	N	N	N	Y	Y	N	N	
3-6	N	N	N	Y	N	N	N	N	N	N	Y	N	N	N	Y	Y	N	N	
3-6	N	Y	N	N	N	N	N	N	Y	N	N	N	N	N	Y	Y	N	N	
3-6	N	Y	N	N	N	N	N	N	Y	N	N	N	N	N	Y	Y	N	N	
3-6	N	Y	N	N	N	N	N	N	Y	N	N	N	N	N	Y	Y	N	N	
3-6	N	Y	N	N	N	N	N	N	Y	N Y	N	N	N	N	Y	T V	N	N	
K-2	N	Y N	Y	N		N	N	N		Y	N	N	N	N	Y	Y	N	N	
K-2 3-6	N	Y	N	N	N	N	N	N	N Y	N	N	N	N	N	Y	Y	N	N	
3-6	Y	N	N	Y	N	N	N	Y	N	N	Y	N	N	N	Y	Y	N	N	
3-6	Y	N	N	N	N	N	N	Y	N	N	N	N	N	N	Y	Y	N	N	
K-2	N	N	Y	N	N	N	N	N	N	Y	N	N	N	N	Y	Y	N	N	
3-6	N	Y	N	N	N	N	Y	N	Y	N	N	N	N	V	V	Y	Y	Y	
0-0																			

		-	C		1		K	1	м	N	0	р	0	P	c	т		V	W	V
A B C D ▼ School ▼ Race ▼ ED Flag	E Grade F-T	 Identifi	G i z Identifi s	H Identifi T		J r Identifi v	K Identifi	L r Identifi v	M Served 💌	N Served T	0 Served T		Q Served T	R Served v	Served T		U Served •	V Identifi v		X FTE 🔽
School - hace - Lo Hag	J G	N	Y	N	N	N	N	N	N	Y	N	N	N	N	N	Y	Y	N	N	
	3-6	Ν	N	N	Y	N	N	N	N	N	N	Y	N	Ν	N	γ	Y	N	Ν	
	3-6	Ν	N	N	Υ	Ν	N	Ν	Ν	Ν	N	Υ	Ν	Ν		Υ	Y	N	Ν	
	3-6	Ν	Y	N	N	N	N	N	Ν	Y	N	N	Ν	Ν		Y	Y	Ν	Ν	
	3-6	N	Y	N	N	N	N	N	N	N	N	N	N	N		Y	N	N	N	
	3-6 3-6	N N	Y Y	N N	N Y	N N	N	N	N	Y Y	N N	N Y	N N	N N		Y Y	Y Y	N N	N N	
	3-6	N	r N	Y	r N	N	N N	N N	N N		Y	r N	N	N		Y Y	Y	N	N	
	3-6	N	Y	N	N	N	N	N	N	Y	N	N	N	N		Y	Y	N	N	
	3-6	N	N	N	Y	N	N	N	N	N	N	Y	N	N		Y	Y	N	N	
	3-6	N	Y	N	N	N	N	N	N	Y	N	N	N	N		Y	Y	N	N	
	3-6	Ν	N	N	Y	N	N	N	N	N	N	Y	N	Ν		Y	Y	N	N	:
	3-6	Ν	Y	N	Ν	Ν	Ν	Ν	N	Υ	N	Ν	Ν	Ν	N	Y	Υ	Ν	Ν	
	3-6	N	Y	N	N	N	N	N	Ν	Υ	N	N	Ν	Ν		Υ	Υ	N	Ν	
	3-6	N	Y	N	N	N	N	N	N	Y	N	N	Ν	Ν		Y	Y	N	Ν	
	3-6	N	Y	N	N	N	N	N	N	Y	N	N	N	N		Y	Y	N	N	
	3-6	N	Y	N	Y	Y	N	N	N	Y	N	Y	Y	N		Y	Y	N	N	:
	3-6 3-6	N N	Y N	N N	N Y	N	N	N	N	Y	N	N Y	N	N		Y Y	Y Y	N N	N N	
	3-6	N	Y	N	N	N N	N N	N N	N N	N Y	N N	r N	N N	N N		Y	r Y	N	N	
	3-6	N	Y	N	N	N	N	N	N	Y	N	N	N	N		Y	Y	N	N	
	3-6	N	Y	N	N	N	N	N	N	Y	N	N	N	N		Y	Y	N	N	
	3-6	N	Y	N	N	N	N	N	N	Y	N	N	N	N		Y	Y	N	N	
	3-6	N	Y	N	N	N	N	N	N	Y	N	N	Ν	Ν	N	Y	Y	N	Ν	1
		Y	N	N	Υ	Ν	N	Ν	Υ	Ν	N	Υ	N	Ν	N	Υ	Y	N	Ν	1
		Y	N	N	N	N	N	N	Υ	Ν	N	N	N	Ν		Υ	Υ	N	Ν	
	3-6	Ν	Y	N	N	N	N	Y	N	Y	N	N	N	N	Y	Y	Y	Y	Υ	
		4																		
corre-data-center-sdc-	district	+																	_	
319 records found 》於 Accessibil																		r≊ d	isplay Settings	;
uo																			37	7

С	D	E	F	G	н	I	J	К	L	М
Race	🔻 ED Flag 🔻	Grade 🖅	Identified Math 💌	Identified Reading 💌	Identified Science	Identified Social Studies 💌	dentified Superior Cognitive 💌	Identified Visual Arts 💌	Identified Creative Thinking 💌	Identified Academics 耳
W	N	3-6	N	Y	N		N	N	N	Y
W	N	3-6	N	N	N	Υ	N	N	N	Y
W	N	3-6	N	N	N	Y	N	N	N	Y
W	Y	3-6	N	Y	N	N	N	N	N	Y
W	N	3-6	N	Y	N	N	N	N	N	Y
W	N	3-6	N	Y	N	N	N	N	N	Y
W	N	3-6	N	Y	N	Y	N	N	N	Y
W	Y	3-6	N	N	Y	N	N	N	N	Y
W	N	3-6	N	Y	N	N	N	N	N	Y
W	Y	3-6	N	N	N	Y	N	N	N	Y
W	N	3-6	N	Y	N	N	N	N	N	Y
W	Y	3-6	N	N	N	Y	N	N	N	Y
W	N	3-6	N	Y	N	N	N	N	N	Y
W	Y	3-6	N	Y	N	N	N	N	N	Y
W	Y	3-6	N	Y	N	N	N	N	N	Y
W	N	3-6	N	Y	N	N	N	N	N	Y
W	N	3-6	N	Y	N	Y	Y	N	N	Y
W	Y	3-6	N	Y	N	N	N	N	N	Y
W			N	N	N	γ	N	N	N	Y
W			N	Y	N	N	N	N	N	Y
W		3-6	N	Y	N	N	N	N	N	Y
W	N	3-6	N	Y	N	N	N	N	N	Y
W	N	3-6	N	Y	N	N	N	N	N	Y
W	Y	3-6	N	Y	N	N	N	N	N	Y
W	N	3-6	Y	N	N	γ	N	N	N	Y
W	Y	3-6	Y	N	N	N	N	N	N	Y
W	N	3-6	N	Y	N	N	N	N	Y	Y







EXAMPLE 2





Districts and schools receive an overall rating of 1 to 5 stars in half-star increments. The overall rating is comprised of five rated components. The College, Career, Workforce and Military Readiness Component is report only and does not contribute to the overall rating on the 2024 Ohio School Report Cards.

Achievement This component represents whether student performance on state tests met established thresholds and how well students performed on tests overall.	Needs support to meet state standards in academic achievement.	Progress This component looks closely at the growth all students are making based on their past performances.	View More Data	Gap Closing The Gap Closing Component is a measure of the reduction in educational gaps for student groups.	Significantly exceeds state standards in closing educational gaps View More Data Gifted
Graduation The Graduation Component is a measure of the four-year adjusted cohort graduation rate and the five- year adjusted cohort graduation	View More Data	Early Literacy The Early Literacy Component is a measure of reading improvement and proficiency for students in kindergarten through third grade.	★★★★★★★★★★★★★★★★★★★★★★★★★★★★★★★★★★★★	College, Career, Workforce and Military Readiness This component looks at how well- prepared Ohio's students are for	View More Data


View More Data

rate.

41

future opportunities, whether

training in a technical field or preparing for work or college.

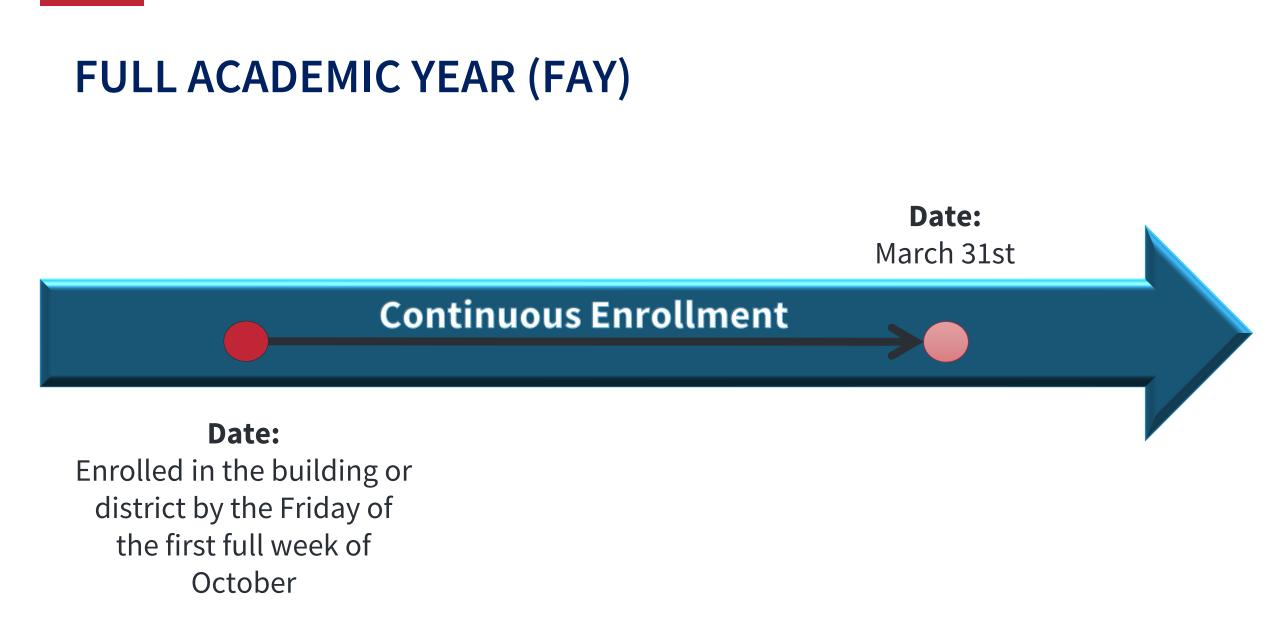


E	ARLY LITERACY	COMPONENT RATING DESCRIPTIONS
Score Range	Rating	Rating Description
From 88% to 100%	5 Stars	Significantly exceeds state standards in early literacy (K-3)
From 78% to less than 88%	4 Stars	Exceeds state standards in early literacy (K-3)
From 68% to less than 78%	3 Stars	Meets state standards in early literacy (K-3)
From 58% to less than 68% 2 Stars		Needs support to meet state standards in early literacy (K-3)
From 0% to less than 58%	1 Star	Needs significant support to meet state standards in early literacy (K-3)

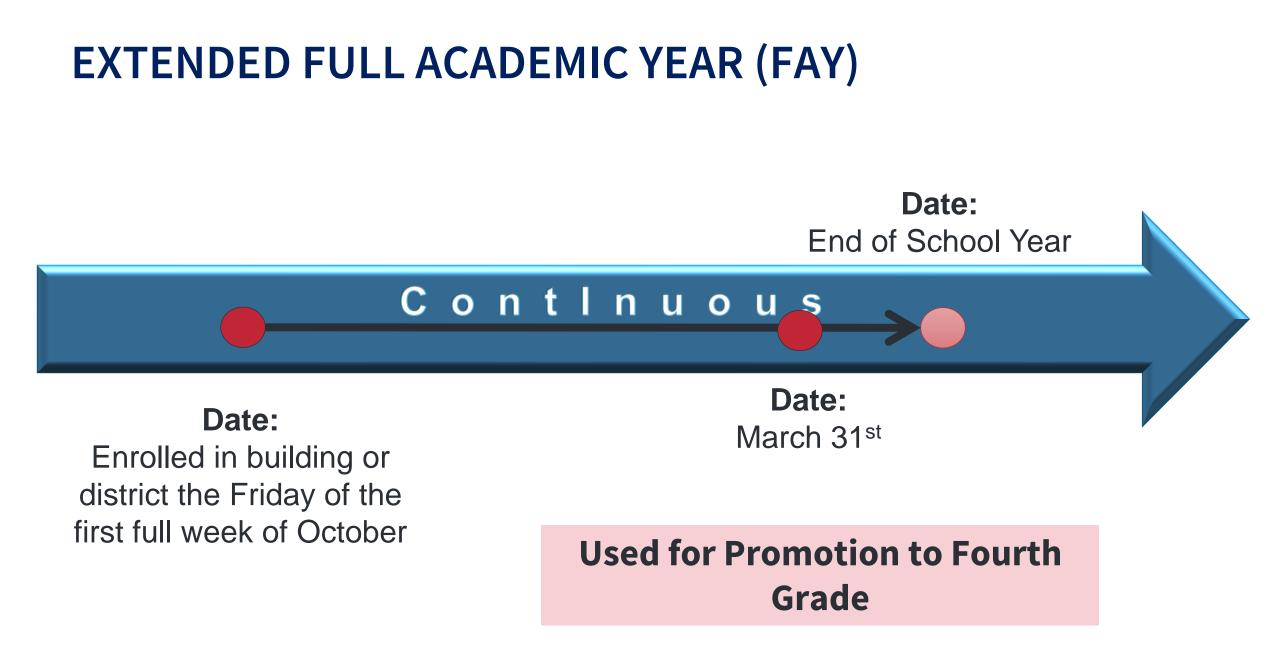






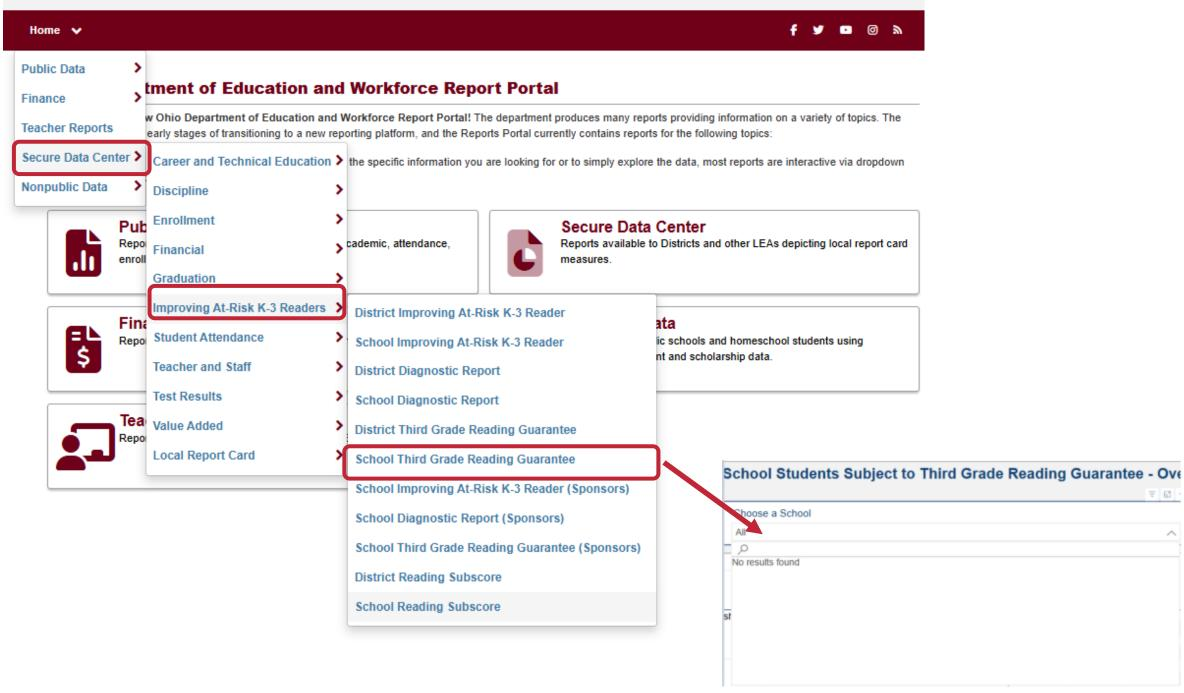






Ohio

Finance	>	ment of Education ar	nd	Workforce Repor	t Porta	al						
Teacher Reports		v Ohio Department of Education an early stages of transitioning to a new						roviding information on a variety of topics. The the following topics:				
Secure Data Cent	ter >	Career and Technical Education	1>	the specific information you an	re looking fo	or or to simply explore	e the (data, most reports are interactive via dropdown				
Nonpublic Data	>	Discipline	>									
	Pub	Enrollment	>			Secure Data	Ce	nter				
	Repo	Financial	>	cademic, attendance,		Reports available t		tricts and other LEAs depicting local report card				
.11	enroll	Graduation	>			measures.	ſ	Obudant Oreun	Destinat	Trated	Descent	
		Improving At-Risk K-3 Readers	>	District Improving At-Ris	k K.3 Rea	der		Student Group	Proficient Count	Tested Students	Percent Proficient	
	Fina	Student Attendance	>	School Improving At-Risk			a	All Students	16	_ 28	57.1	
\$						161	n	Female	9	12	75.0	
		Teacher and Staff	~	District Diagnostic Repor	rt			Male	7	16	43.8	
	-	Test Results	>	School Diagnostic Report	t			American Indian or Alaskan Native		1		
	Теа	Value Added			ading Cuara		Asian or Pacific Islander Black, Non-Hispanic Hispanic Multiracial			3	1	60.0%
	Repo	Value Audeu	1	District Third Grade Read	ling Guara	antee			1	2	50.0	
لعك		Local Report Card	>	School Third Grade Read	ling Guara	intee		1	2	100.0		
_			-					White, Non-Hispanic	11	18	61.1	
				School Improving At-Risk	K K-3 Read	ter (Sponsors)		Economic Disadvantagea	16	28	57.1	
				School Diagnostic Report	t (Sponso	rs)		English Learner		1		
				School Third Grade Read				Student with Disabilities	2	10	20.0	
				District Reading Subscore	е							
				School Reading Subscore	e							
				concerning cubecon	- -							



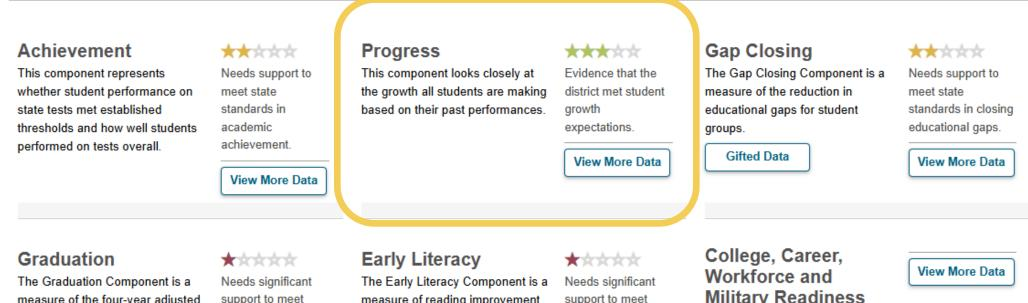
 \wedge

EXAMPLE 3





Districts and schools receive an overall rating of 1 to 5 stars in half-star increments. The overall rating is comprised of five rated components. The College, Career, Workforce and Military Readiness Component is report only and does not contribute to the overall rating on the 2024 Ohio School Report Cards.



measure of the four-year adjusted cohort graduation rate and the fiveyear adjusted cohort graduation rate.

support to meet state standards in graduation rates.

View More Data

measure of reading improvement and proficiency for students in kindergarten through third grade.

support to meet state standards in early literacy (K-3).

View More Data

Military Readiness

This component looks at how wellprepared Ohio's students are for future opportunities, whether training in a technical field or preparing for work or college.





Progress Details

These tables show the Progress scores by test grade and subject for students in grades 4-8 and some end-of-course tests, and includes up to three years of data as available.

	Progress								
Test Grade	English Language Arts	Mathematics	Science	All Tests					
All Grades									
4th Grade									
5th Grade									
6th Grade									
7th Grade									
8th Grade									

				Progress	Progress					
Test Grade	English II	Algebra	Geometry	Mathematics I	Mathematics II	Biology	American History	American Government		
High School										



PROGRESS COMPONENT

RATING SCALE FOR DISTRICTS

RATING SCALE FOR SCHOOLS

PROGRESS COM	IPONENT RATIN	NG FOR DISTRICTS
Percentage of Maximum Points Earned	Rating	Rating Description
Growth index of at least 12 and effect size of at leas <mark>t</mark> +0.1	5 Stars	Significant evidence that the district exceeded student growth expectations by a larger magnitude
Growth index of at least +2 and effect size of less than +0.1	4 Stars	Significant evidence that the district exceeded student growth expectations
Greater than or equal to -2 but less than +2	3 Stars	Evidence that the district met student growth expectations
Less than -2 and effect size of at least -0.1	2 Stars	Significant evidence that the district fell short of student growth expectations
Less than -2 and effect size of less than -0.1	1 Star	Significant evidence that the district fell short of student growth expectations by a larger magnitude

PROGRESS COM	PONENT RATIN	G FOR SCHOOLS
Percentage of Maximum Points Earned	Rating	Rating Description
Growth index of at least +2 and effect size of at least +0.2	5 Stars	Significant evidence that the school exceeded student growth expectations by a larger magnitude
Growth index of at least +2 and effect size of less than +0.2	4 Stars	Significant evidence that the school exceeded student growth expectations
Greater than or equal to -2 but less than +2	3 Stars	Evidence that the school met student growth expectations
Less than -2 and effect size of at least -0.2	2 Stars	Significant evidence that the school fell short of student growth expectations
Less than -2 and effect size of less than -0.2	1 Star	Significant evidence that the school fell short of student growth expectations by a larger magnitude

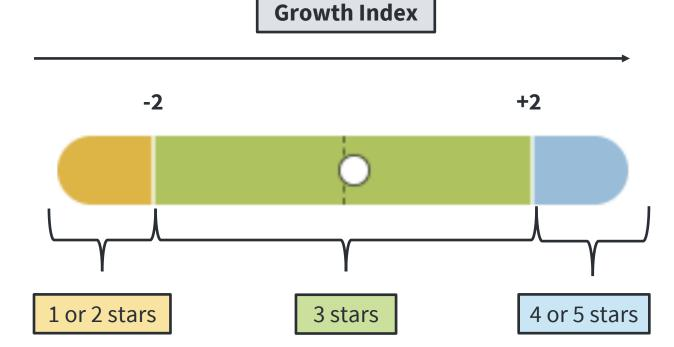
2023-2024 Progress Component Technical Documentation



TWO STEPS TO ASSIGN COMPONENT RATING

• Step 1

- Use the growth index to determine if there is statistical evidence that the observed growth is above or below the growth expectation
- Every measure starts at 3 stars, and then either stays at 3 stars, or moves up or down at this step

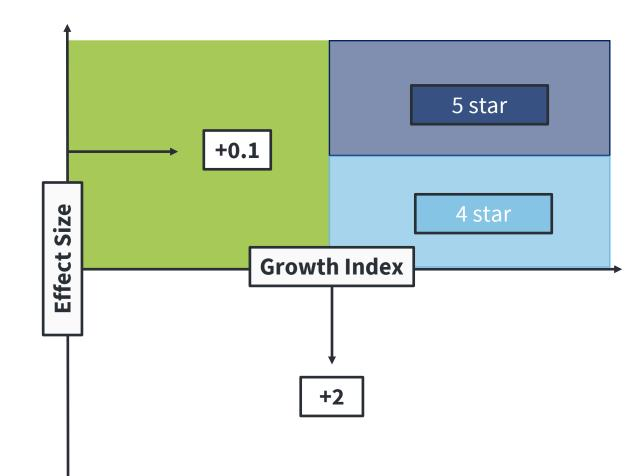




TWO STEPS TO ASSIGN COMPONENT RATING

• Step 2

- Use the effect size to determine if the magnitude of growth was large enough for...
 - Schools and districts showing *above* expected growth to be considered *5 stars*

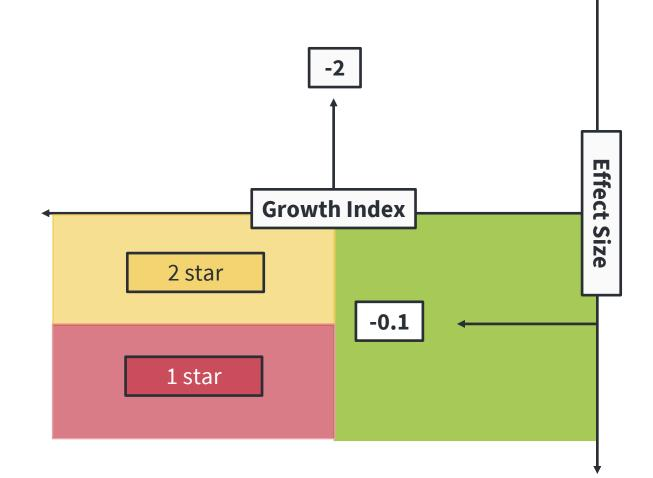




TWO STEPS TO ASSIGN COMPONENT RATING

• Step 2

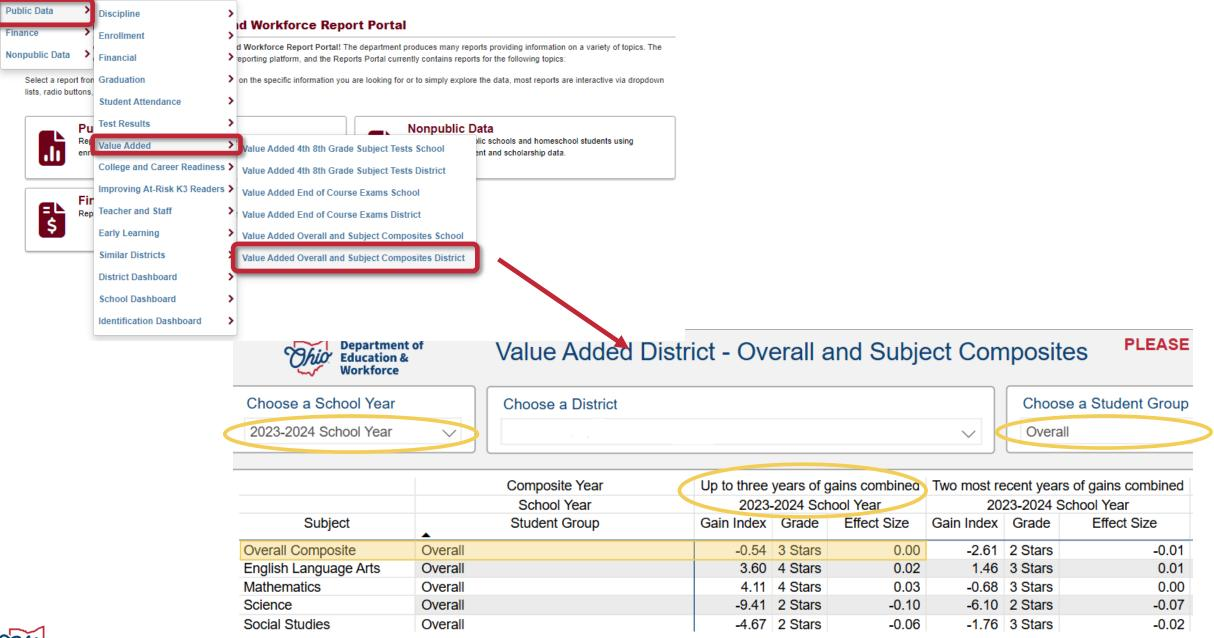
- Use the effect size to determine if the magnitude of growth was large enough for...
 - Schools and districts showing below expected growth to be considered 1 star





Home 🗸

f 🔰 🖬 🚳 🔈



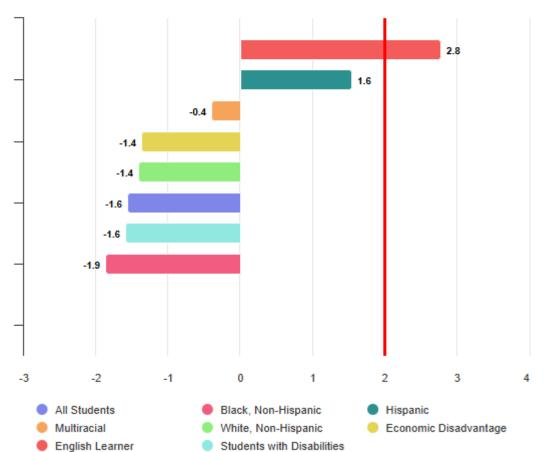
Gap Closing

The Gap Closing component shows how well schools are meeting the performance expectations for our students in English language arts, math, and graduation. It also measures how schools are doing in supporting English learners to increase language proficiency, reducing chronic absenteeism for all students, and identifying gifted students and providing gifted services.

Measure/Indicator	Detail	Possible Points	Points Earned
English Language Arts Achievement	Met annual goal/individual student group level	10	0
Math Achievement	Met annual goal/individual student group level	10	0
English Language Arts Growth	Met annual goal/individual student group level	8	1
Math Growth	Met annual goal/individual student group level	8	0
Graduation	Met annual goal/individual student group level	8	0
English Learners	Meet annual goal or show improvement for prior year; English learners' performance on OELPA	5	5
Chronic Absenteeism	Met annual goal or show improvement from prior year	5	5
	Gifted Progress	5	5
Gifted Performance Indicator	Gifted Performance Index	5	0
	Gifted Identification and Services	5	0
Preliminary Points			16
Demotion Required			No
Final Points		69	16

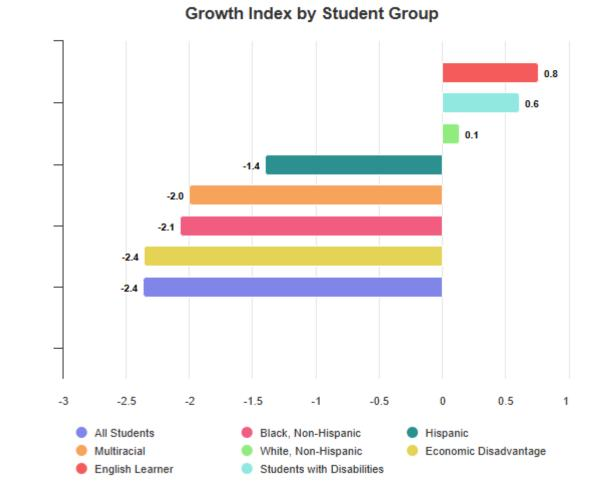


English Language Arts Growth



Growth Index by Student Group

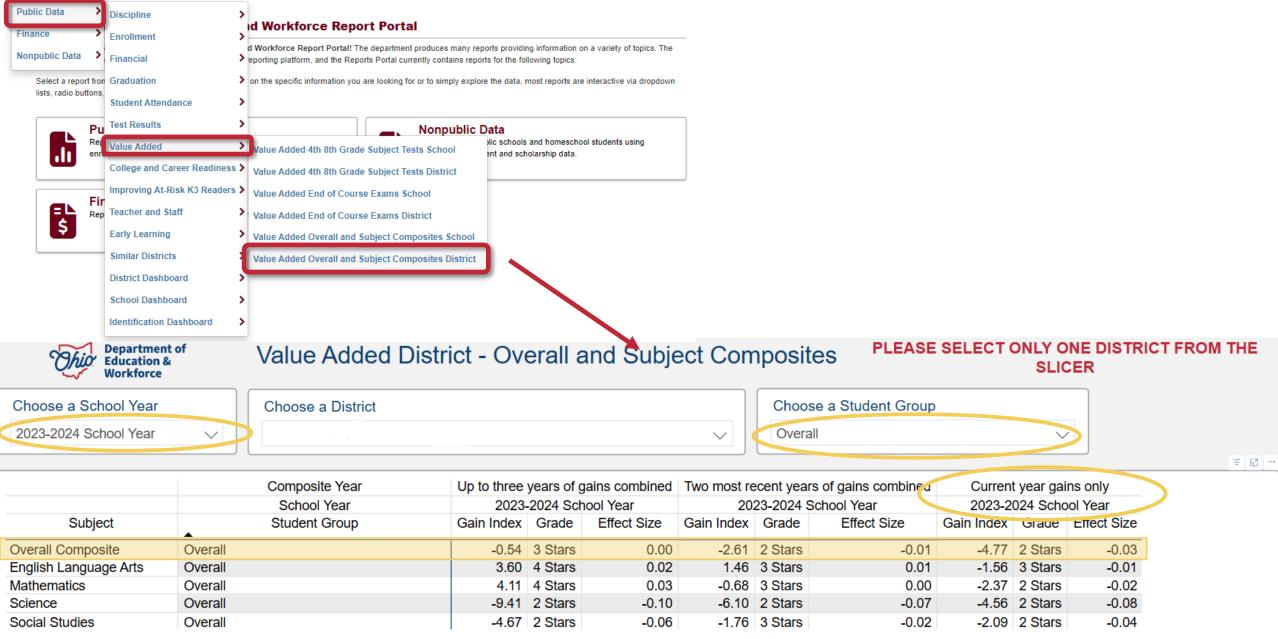
Math Growth



Home 🗸

(Yhio

f 🔰 🖸 🕲 🕅



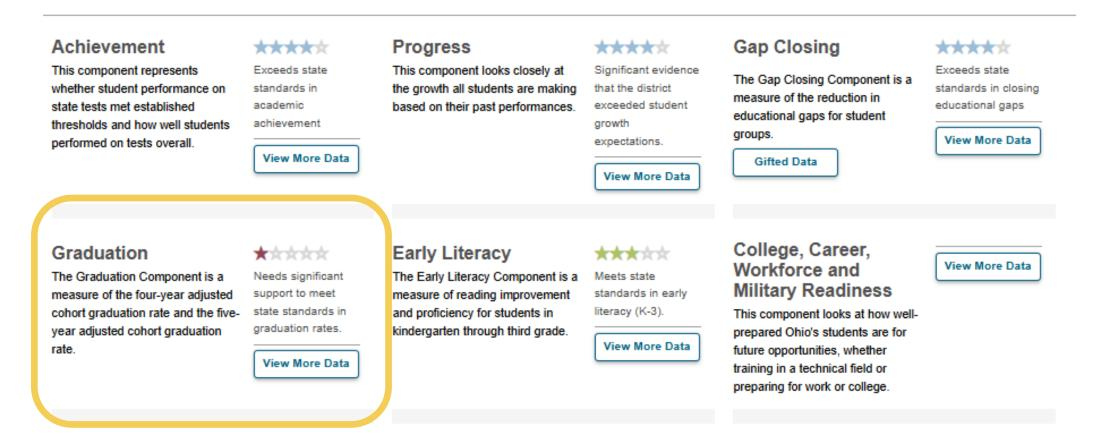
58

EXAMPLE 4





Districts and schools receive an overall rating of 1 to 5 stars in half-star increments. The overall rating is comprised of five rated components. The College, Career, Workforce and Military Readiness Component is report only and does not contribute to the overall rating on the 2024 Ohio School Report Cards.



Print

GRADUATION COMPONENT

Graduation Component

Graduation Component Details Comparison and Trends Non-Graduate Data

Graduation Component


The Graduation Component Rating is assigned based on the weighted graduation rate. The weighted graduation rate combines the four- and five-year graduation rates into a single rate. When a school or district has both a four- and five-year rate, the four-year rate is weighted at 60% and the five-year rate is weighted at 40%.

83.5%

Measure	Measure Percentage		Weight of Measure		Weighted Percentage
4-Year Graduation Rate	82.8%	х	60%	=	49.7%
5-Year Graduation Rate	84.6%	х	40%	=	33.8%
Weighted Graduation Rate					83.5%

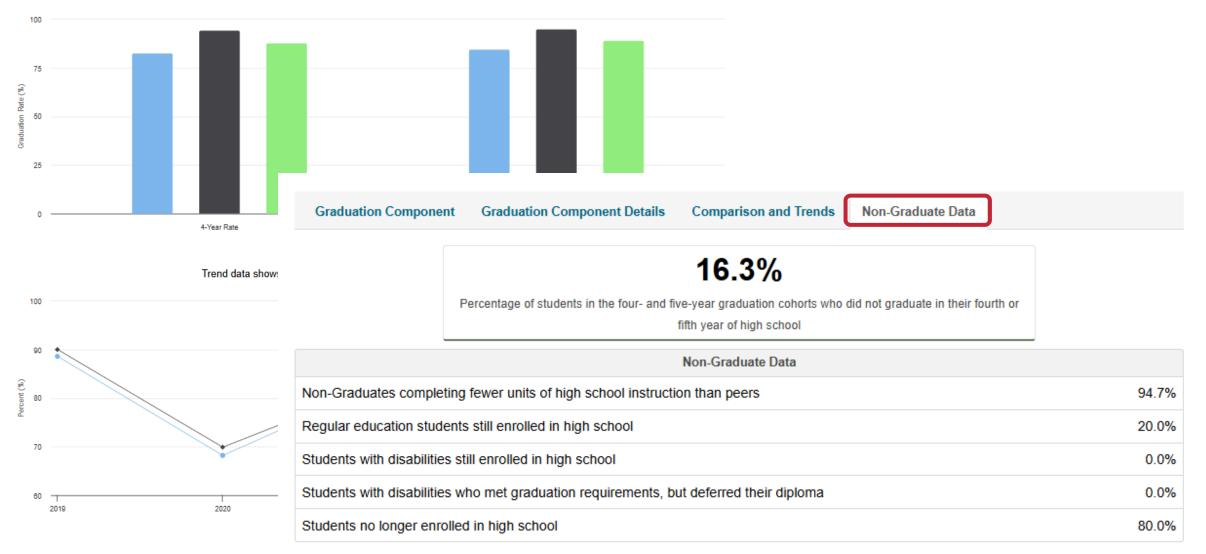
GRADUATION COMPONENT RATING						
Weighted Graduation Rate	Rating	Rating Description				
Greater than or equal to 96.5%	5 Stars	Significantly exceeds state standards in graduation rates				
Greater than or equal to 93.5% but less than 96.5%	4 Stars	Exceeds state standards in graduation rates				
Greater than or equal to 90% but less than 93.5%	3 Stars	Meets state standards in graduation rates				
Greater than or equal to 84% but less than 90%	2 Stars	Needs support to meet state standards in graduation rates				
Less than 84%	1 Star	Needs significant support to meet state standards in graduation rates				

Graduation Component Technical Documentation

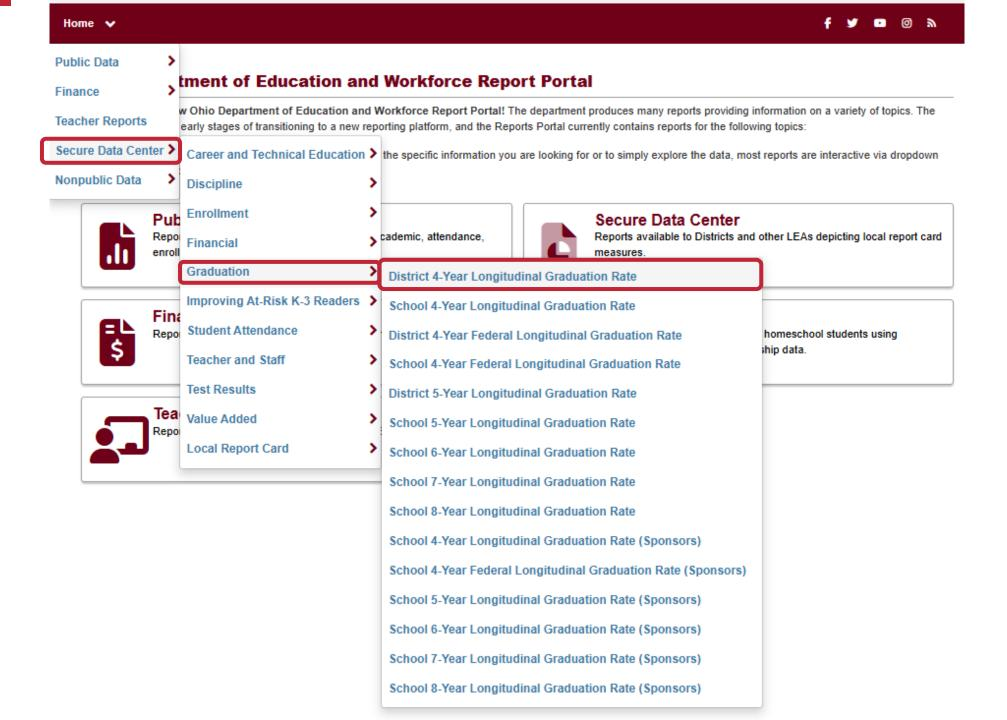




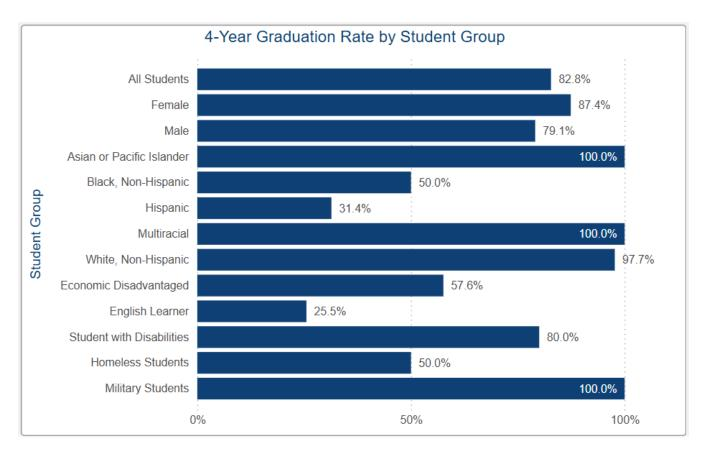








Student Group	Graduates	Non- Graduates	4-Year Graduation Rate
All Students	192	40	82.8%
Female	90	13	87.4%
Male	102	27	79.1%
Asian or Pacific Islander	2	0	100.0%
Black, Non-Hispanic	1	1	50.0%
Hispanic	16	35	31.4%
Multiracial	4	0	100.0%
White, Non-Hispanic	169	4	97.7%
Economic Disadvantaged	38	28	57.6%
English Learner	12	35	25.5%
Student with Disabilities	20	5	80.0%
Homeless Students	3	3	50.0%
Military Students	1	0	100.0%





EXAMPLE 5





Districts and schools receive an overall rating of 1 to 5 stars in half-star increments. The overall rating is comprised of five rated components. The College, Career, Workforce and Military Readiness Component is report only and does not contribute to the overall rating on the 2024 Ohio School Report Cards.

Achievement This component represents whether student performance on state tests met established thresholds and how well students performed on tests overall.	Exceeds state standards in academic achievement	Progress This component looks closely at the growth all students are making based on their past performances.	Significant evidence that the district exceeded student growth expectations by a larger magnitude.	Gap Closing The Gap Closing Component is a measure of the reduction in educational gaps for student groups. Gifted Data	Significantly exceeds state standards in closing educational gaps
Graduation The Graduation Component is a measure of the four-year adjusted cohort graduation rate and the five- year adjusted cohort graduation rate.	Significantly exceeds state standards in graduation rates	Early Literacy The Early Literacy Component is a measure of reading improvement and proficiency for students in kindergarten through third grade.	Meets state standards in early literacy (K-3).	College, Career, Workforce and Military Readiness This component looks at how well- prepared Ohio's students are for future opportunities, whether training in a technical field or preparing for work or college.	View More Data

Print



Districts and schools receive an overall rating of 1 to 5 stars in half-star i comprised of five rated components. The College, Career, Workforce an is report only and does not contribute to the overall rating on the 2024 O

NOTE: CCWMR Rating Scale has **NOT** been determined yet

Achievement

This component represents whether student performance on state tests met established thresholds and how well students performed on tests overall.

Exceeds state standards in academic achievement

Progress

This component looks closely at the growth all students are making based on their past performances.

Significant evidence that the district exceeded student growth expectations by a larger magnitude.

Gap Closing

The Gap Closing Component is a measure of the reduction in educational gaps for student groups.

Significantly exceeds state standards in closing educational gaps

Graduation

The Graduation Component is a measure of the four-year adjusted cohort graduation rate and the fiveyear adjusted cohort graduation rate.

Significantly exceeds state standards in graduation rates

Early Literacy

The Early Literacy Component is a measure of reading improvement and proficiency for students in kindergarten through third grade.

Meets state

standards in early literacy (K-3).

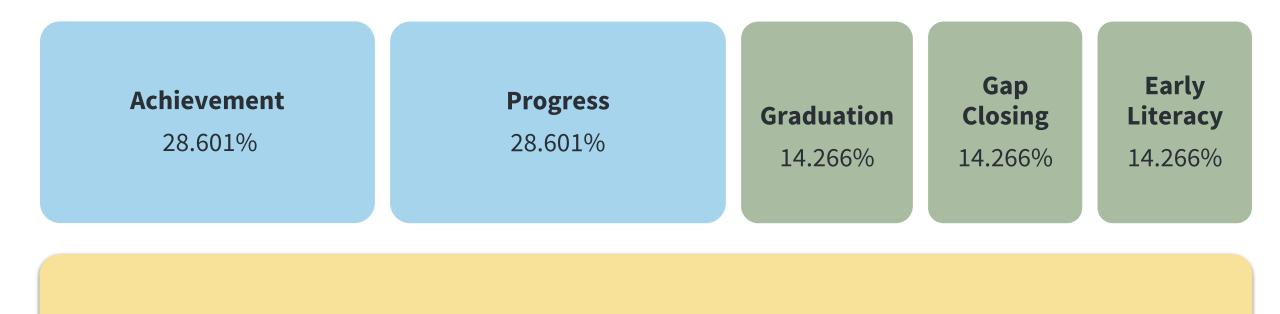
College, Career, Workforce and Military Readiness

This component looks at how wellprepared Ohio's students are for future opportunities, whether training in a technical field or preparing for work or college.

Students who are Ready.....

42.4%

Current Weight Distribution



Overall Rating



Component	Star Rating	Points Earned	Weight	Weighted Points		Current Rating without CCWMR		t Rating	
Achievement	5 Stars	4.75	28.6%	1.359				CCWMR	
Progress	4 Stars	4	28.6%	1.144					ļ
Gap Closing	5 Stars	4.25	14.3%		OVERALL RATING SCALE AND DESCRIPTIONS				
Graduation	5 Stars	4.25	14.3%		than or 4.125		Rating 5 Stars	Rating Description Significantly exceeds state standa	
Early Literacy	5 Stars	4.5	14.3%		Greater than or equal to 3.625 but less than 4.125		4.5 Stars	Exceeds state standards	
CCWMR		Ν	١R		than or it less th	equal to an 3.625	4 Stars	Exceeds state standards	
					than or equal to ut less than 3.125 3.5 Stars Meets state standards		Meets state standards		
						equal to 3 Stars Meets state standards			
						an or equal to ess than 2.125 2.5 Stars Needs support to meet s standards		Needs support to meet stat standards	te
Ove	rall Poir	nts 4.357			than or equal to it less than 1.625 2 Stars Needs support to meet standards		Needs support to meet stat standards	te	
					eater than or equal to 1.5 Stars Needs sig		Needs significant support to r state standards	neet	
				Les			Needs significant support to r state standards	neet	



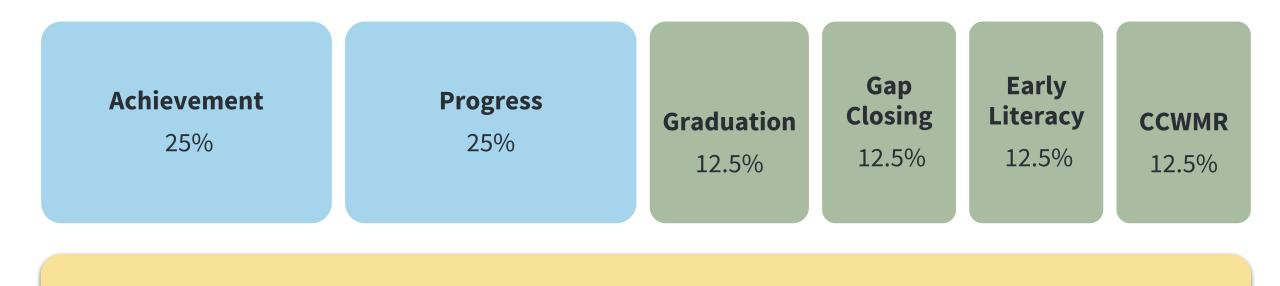
Legislative Requirements for College, Career, Workforce, and Military Readiness (CCWRM)

ORC Section 3302.03(D)(3)(g)(ii)

- Equal weight **Achievement** and **Progress**
- Equal weight Early Literacy, Gap Closing, Graduation, and CCWMR
 - One-half the weight of **Achievement**



Future Weight Distribution



Overall Rating





Districts and schools receive an overall rating of 1 to 5 stars in half-sta comprised of five rated components. The College, Career, Workforce a is report only and does not contribute to the overall rating on the 2024

NOTE: CCWMR Rating Scale has **NOT** been determined yet

Achievement

This component represents whether student performance on state tests met established thresholds and how well students performed on tests overall.

Exceeds state standards in academic achievement

Progress

This component looks closely at the growth all students are making based on their past performances.

Significant evidence that the district exceeded student growth expectations by a larger magnitude.

Gap Closing

The Gap Closing Component is a measure of the reduction in educational gaps for student groups.

Significantly exceeds state standards in closing educational gaps

Graduation

The Graduation Component is a measure of the four-year adjusted cohort graduation rate and the fiveyear adjusted cohort graduation rate.

Significantly exceeds state standards in graduation rates

Early Literacy

The Early Literacy Component is a measure of reading improvement and proficiency for students in kindergarten through third grade.

Meets state

standards in early literacy (K-3).

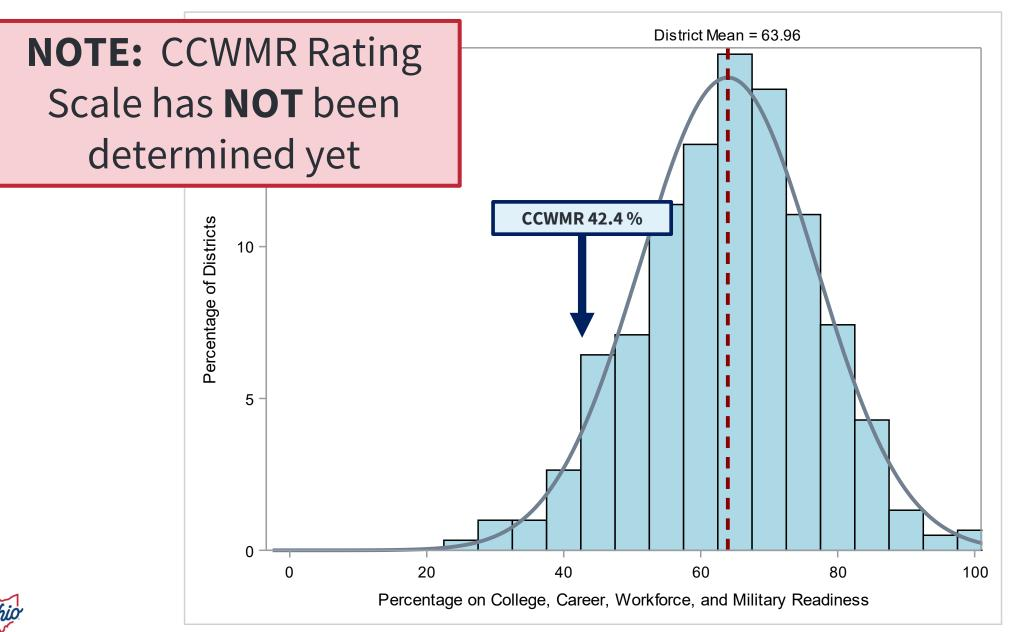
College, Career, Workforce and Military Readiness

This component looks at how wellprepared Ohio's students are for future opportunities, whether training in a technical field or preparing for work or college.

Students who are Ready



2023-2024 DISTRICT DISTRIBUTION



POOR PERFORMANCE ON CCWMR

NOTE: CCWMR Rating Scale has **NOT** been determined yet

Significantly

exceeds state

standards in

academic

achievement

Significantly

exceeds state

standards in

graduation rates

Print This Page

Significantly

exceeds state

standards in closing

educational gaps

standards

comprised of five rated components. The College, Career, Workforce and Military Readiness Component is report only and does not contribute to the overall rating on the 2024 Ohio School Report Cards.

Significant evidence

that the district

exceeded student

growth expectations.

Achievement

This component represents whether student performance on state tests met established thresholds and how well students performed on tests overall.

Graduation

The Graduation Component is a measure of the four-year adjusted cohort graduation rate and the fiveyear adjusted cohort graduation rate. This component looks closely at the growth all students are making based on their past performances.

Progress

Early Literacy
The Early Literacy Component is a
measure of reading improvement
and proficiency for students in
kindergarten through third grade.

Gap Closing The Gap Closing Component is a measure of the reduction in educational gaps for student groups.

College, Career, Workforce and Military Readiness This component looks at how wellprepared Ohio's students are for future opportunities, whether training in a technical field or preparing for work or college.

Component Rating	Points
	5
5 Star	4.75
5 5 6 6	4.5
	4.25
	4
4 Star	3.75
4 500	3.5
	3.25
	3
3 Star	2.75
5 5101	2.5
	2.25
	2
2 Star	1.75
2 5(0)	1.5
	1.25
	1
1 Star	0.75
1 5(d)	0.5
	0

forn	or Perf	Poo	ed Points	Weig	Weight	Points Earned	Star Rating	Component
		1.188		25.0%	4.75	5 Stars	Achievement	
	CC	1.000		25.0%	4	4 Stars	Progress	
		0.531		12.5%	4.25	5 Stars	Gap Closing	
	ALL RATING SC DESCRIPTION	OVER/			12.5%	4.25	5 Stars	Graduation
	Rating	ed	Points Earne	[
Signific	5 Stars	Greater than or equal to			12.5%	4.5	5 Stars	Early Literacy
E	4.5 Stars	Greater than or equal to 4.5 Stars			12.5%	1	1 Star	CCWMR
			3.625 but less tha					
E	4 Stars	•	Greater than or e 3.125 but less tha					
	3.5 Stars	•	Greater than or e 2.625 but less tha			L		
	3 Stars	•	Greater than or e 2.125 but less tha					
Ne	2.5 Stars		Greater than or e 1.625 but less tha		38	oints 3.93	verall P	0
Ne	2 Stars	•	Greater than or e 1.125 but less tha					
Needs	1.5 Stars		Greater than or e 0.563 but less tha					
Needs	1 Star	63	Less than 0.5					- 1

Performance on **CCWMR**

Rating Description

Significantly exceeds state standards

Exceeds state standards

Exceeds state standards

Meets state standards

Meets state standards

Needs support to meet state

standards Needs support to meet state

standards Needs significant support to meet

state standards Needs significant support to meet

state standards



CONTACT

ACCOUNTABILITY GENERAL CONTACT

accountability@education.ohio.gov

ACCOUNTABILITY OFFICE HOURS

The Office of Accountability is dedicated to help answer questions and provide trainings around Ohio's Report Cards for district staff members. Bookings are available on **Tuesdays**, **Wednesdays and Fridays from 9 am - 3 pm weekly**.

Report Card Work Sessions





OHIO.ORG