A Framework to Support the Essential Components of Reading Instruction

> Ohio's Literacy Academy February 19, 2020

Meet Your Trainers

Beth Rice Regional Early Literacy Specialist, Region 15

Elizabeth Fessel Regional Early Literacy Specialist, Region 13

Intended Outcomes



Examine the essential components of core instruction in the early and conventional strands that contribute to positive outcomes.



Explore tools to examine core instructional practices.



Explore tools to examine instructional resources.



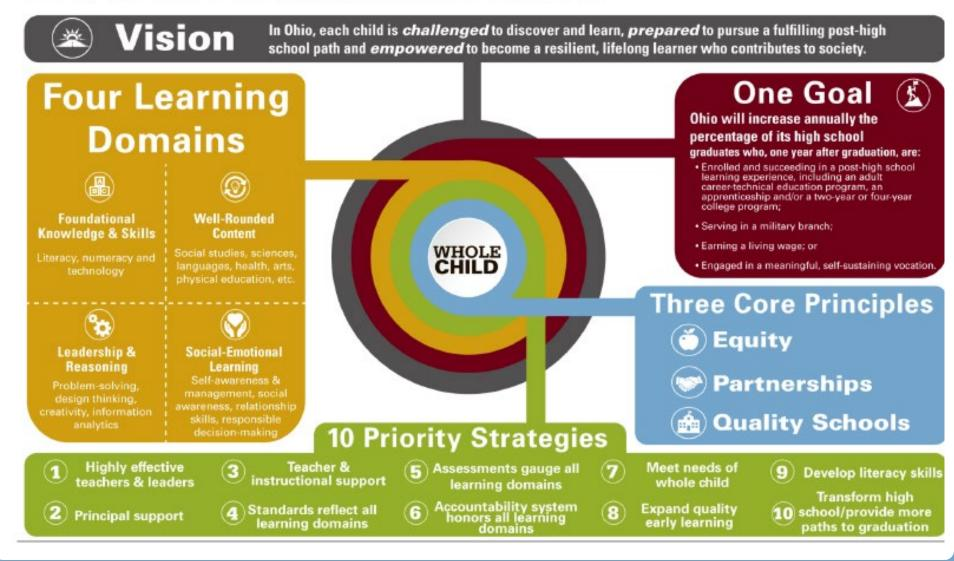
Explore tools to examine systems that support effective reading instruction.

"Underdeveloped literacy skills are the number one reason why students are retained, assigned to special education, given long-term remedial services, and why they fail to graduate from high school."

> From Results Now: How We Can Achieve Unprecedented Improvements in Teaching and Learning, Mike Schmoker, 2006

#Each**Child**Our**Future**

In Ohio, each child is challenged, prepared and empowered.





Department of Education

The purpose of Ohio's Plan to **Raise Literacy** Achievement is to use literacy acquisition and achievement as a lever for sustainable school improvement.

OHIO'S PLAN TO RAISE LITERACY ACHIEVEMENT

Each**Child**Our**Future**





Language and Literacy Development Continuum

ALL learners, no matter the complexity of their disability, have the potential to grow their skills and knowledge in language and literacy.

Connecting the Dots



Shanahan's Literacy Improvement Pyramid

=

MIBLSI Reading Tiered Fidelity Inventory (RTFI)



RTFI Companion Documents



Tier 1 Coaching Prompts



Theoretical Models/Tools

In R-TFI: "School-Wide Reading Model"

- Multi-tiered structures encompassing:
 - systems to address the continuum of reading needs across the student body,
 - (2) evidence-based practices focused on the big ideas of reading designed to improve reading outcomes for all students, and
 - (3) data use and analysis.

Note: EVERY item on the RTFI is part of a "schoolwide reading model"

Multi-Tiered System of Support for Literacy Instruction

Literacy Improvement Pathway

				-				
Assessment		Targeted Interventions		Far	amilies Mo		tivation	
	Profession Developme			Instructional Materials				
	Amount of Instruction		What to Teach			lity of uction		
			Leade	rship				
		Eaui+	v Each	and E	(0R)			

Equity – Each and Every Learner Everyday!

Adapted from Shanahan's Literacy Improvement Pyramid

Changing Emphasis of the Subskills of the Five Components of Reading

(Adapted from Michigan's Integrated Behavior and Learning Support Initiative, 2017)

Component	K 1:		st	2nd	3rd	4th	5th and Beyond
Phonemic Awareness	Blend & Segment		Phoneme Analysis: Addition, Deletion & Substitution; Spelling Dictation				
Phonics	nics Sounds/Basic Phonics		Advanced Phonics & Multisyllabic			Multisyllabic & Word Study	
Fluency	Sounds and Words		Words & Connected Text			Connected Text	
Vocabulary	Speaking & Listening			Listening, Reading	g & Writing	Reading & Writing	
Comprehension	Speaking & Listening			Listening, Reading	ling & Writing Reading & Writing		9

Leadership



Food For Thought

 "Place a good practice in a bad system, and the system will win every time"

Adapted from S. Sarason

• Every system is perfectly designed to get the results it gets.

W. Edwards Deming

District (central office) knowledge/skill in the following:

- Processes to select effective strategies (programs, practices, activities) aligned to the SVR to ensure what will be selected will result in improved outcomes
- Components of word recognition and language comprehension and the changing emphasis (Appendix I) at each grade level served
- Fidelity assessments used to determine effective use of strategies
- Student outcome data collected and analyzed to determine successes and challenges

Simple View of Reading: District-Level Practice Building Leadership Teams knowledge/skill in the following:

- The components of word recognition and language comprehension and the changing emphasis (Appendix I) at each grade level served
- How fidelity and outcomes will be measured
- How to analyze aggregated student outcome data based on the components of the SVR to determine success and barriers across grade levels and schoolwide
- Impact on resources (teacher time, staffing) that may effect resources allocated to other school priorities
- School leaders need to know "look-fors" to know if explicit instruction in the components of the SVR are happening in the classroom setting

Simple View of Reading: Building-Level Practice

<u>1. Establishing and Conveying Vision</u>

•Creating, articulating, stewarding shared mission and vision

- Implementing vision by setting goals and performance expectations
- Modeling aspirational/ethical practices
- •Communicating the state of the vision
- •Promoting data use for continual improvement
- Tending to accountability

Hitt & Tucker, 2016

Leadership: Domain One

2. Building Professional Capacity

- Selecting faculty and staff
- Individualizing learning opportunities
- Building trusting relationships
- Providing opportunities to learn
- Protecting teachers from distraction
- Creating communities of practice
- Engendering responsibility for learning

Hitt & Tucker, 2016

Leadership: Domain Two

3. Creating Supportive Organization for Learning

- Acquiring/allocating resources for mission
- Considering context to maximize organizational functioning
- Building collaborative processes for decision-making
- Sharing and distributing leadership
- Building on diversity
- Strengthening and optimizing school culture
- Maintaining high-performance expectations

Hitt & Tucker, 2016

Leadership: Domain Three

4. Facilitating High-Quality Learning Experiences

- Maintain safety and orderliness
- Personalizing the environment to reflect student backgrounds
- Developing and monitoring curriculum program
- Developing and monitoring instructional program
- Developing and monitoring assessment program

Hitt & Tucker, 2016

Leadership: Domain Four

5. Connecting with External Partners

- Building productive relationships with families and communities
- Engaging families in collaborative processes
- Anchoring schools in the community

Hitt & Tucker, 2016

Leadership: Domain Five

Explore the Tools to Examine Leadership



Pathway to a School-wide Reading Model

Ohio's	MIBLSI R-TFI	MIBLSI R-TFI Companion	Tier 1 Coaching Questions	Theoretical Models	Next Steps
Literacy Pathway Three Stops with the largest impact on literacy	Corresponding Items	Items		and Other Tools	What will you commit to action from this learning
Amount of Instruction	Item 1.7 (Adequate time) Your Score	1.7 Tackling the Schoolwide Reading Schedule	 1.7 How many minutes should be devoted to an uninterrupted reading block? 1.7 Why 90 minutes? Is this enough? 1.7 Currently, how much time is devoted in our Tier 1 reading block to teach Phonemic Awareness? 1.7 Is time a barrier for our district/building? 1.7 Is time a barrier for our district/building? 1.7 Is time a barrier for our district/building? 1.7 Is time a barrier to reading time to devote to reading instruction, how will time be found? How can we assist in removing barriers in terms of time? 1.7 Is there other barriers we need to address? 1.7 Is there "Bell to Bell" teaching in every classroom? 1.7 Are there interruptions such as classroom management concerns, disrupting teaching and learning? 2.7 Is there an such with excessive student absences? 	Changing Emphasis of Reading Language & Literacy Development Continuum Reading block schedule	
What to Teach	Item 1.6 (Selection procedure) Your Score Item 1.8 (Developed School-wide Reading Plan) Your Score Item 1.9 (TBT uses Grade-level Instructional Plans) Your Score Item 1.12 (Written guidelines for core reading program) Your Score	1.6 Effective Innovation Review and Selection Process 1.6 Core Reading Curriculum Review Process 1.6 A Consumer's Guide to Analyzing a Core Reading program Grade K-3: A Critical Elements Analysis August 2006, University of Oregon 1.8 School-wide Reading Plan Example 1.9 Grade-Level Instructional Plan Example 1.9 Grade-Level Instructional Plan through TBTs example 1.12 Foundational Reading Skills Heggerty Phonemic Awareness Curriculum (Skill)	 1.6 What is the agreed upon procedure to select evidence-based reading materials for Tier 1 Core reading instruction? 1.8 Does a School-wide Reading Plan exist? 1.9 Do TBTs use agreed upon instructional plans? 1.12 What are the agreed upon written guidelines for core reading instruction? 1.8 & 1.9 Are the agreed upon written guidelines for core reading instruction? 1.8 & 1.9 Are the 5 Big ideas of Reading (foundational skills) covered in every classroom? 1.12 Are the academic content standards taught? Extended standards? Are we supporting all learners to grow in their language and literacy skills? 1.12 For phonemic awareness, are we explicitly teaching one subskill at a time? 1.12 How do theoretical models (e.g. Simple View; Scarborough's Reading Rope etc.) align with what we are observing in all our classrooms? 1.16 & 1.12 How have the models been used in the development of curriculum, purchasing of materials, instructional practices and assessment practices? 1.16 & 1.12 In selecting materials and/or programs, are opportunities provided for PD and on-going technical assistance? 	 Phonemic Awareness Development <u>Levels</u>. (Umbrella; Hourglass; & Ehri's Phases graphics) Changing Emphasis of the Big Ideas of Reading Language and Literacy Development Continuum Simple View of Reading Scarborough's Reading Rope 	



orting Reference Documents: Ohio Department of Education, Ohio's Literacy Pathway; Dr. Timothy Shanahan, Literacy Pyramid; and MIBLSI Reading Tiered Fidelity Invent "Note: It is understood that the Leadership is foundational of a strong literacy model and Ohio's Literacy Pathway is mindful of diverse learners throughout each stop along the journey.



Case Study Application: Leadership

Which Leadership tools would you utilize in this scenario?



ປາຂວາມາວິຫາຂ.com

What to Teach



Early Literacy

- Phonological Awareness and Memory
- Alphabet Knowledge
- Rapid Automatic Naming
- Writing Letters and Name
- Concepts of Print/ Print Knowledge
- Oral Language

Conventional Literacy

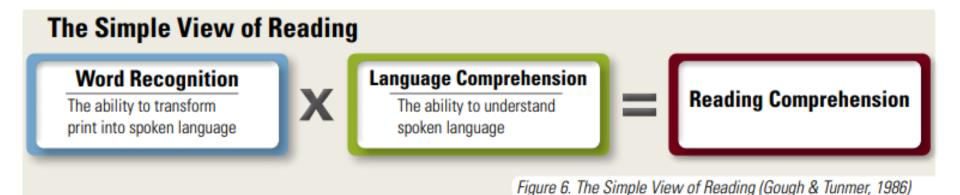
- Phonological and Phonemic Awareness
- Decoding (Phonics, Advanced Phonics)
- Fluency
- Vocabulary
- Comprehension

Components of Literacy

Changing Emphasis of the Subskills of the Five Components of Reading

(Adapted from Michigan's Integrated Behavior and Learning Support Initiative, 2017)

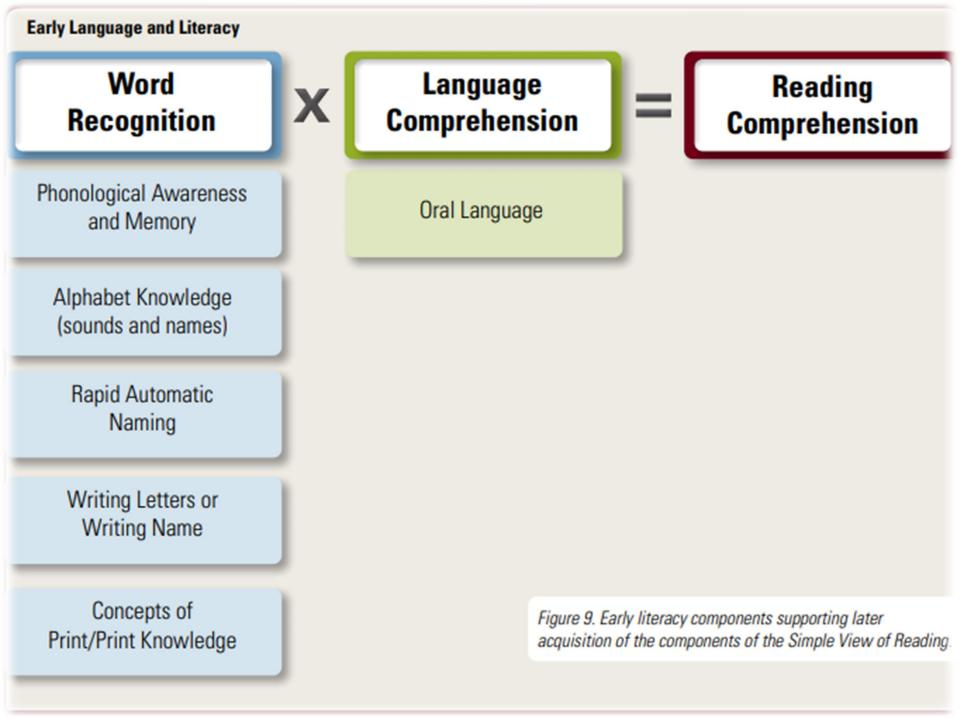
Component	K 1:		st	2nd	3rd	4th	5th and Beyond
Phonemic Awareness	Blend & Segment		Phoneme Analysis: Addition, Deletion & Substitution; Spelling Dictation				
Phonics	nics Sounds/Basic Phonics		Advanced Phonics & Multisyllabic			Multisyllabic & Word Study	
Fluency	Sounds and Words		Words & Connected Text			Connected Text	
Vocabulary	Speaking & Listening			Listening, Reading	g & Writing	Reading & Writing	
Comprehension	Speaking & Listening			Listening, Reading	ling & Writing Reading & Writing		9

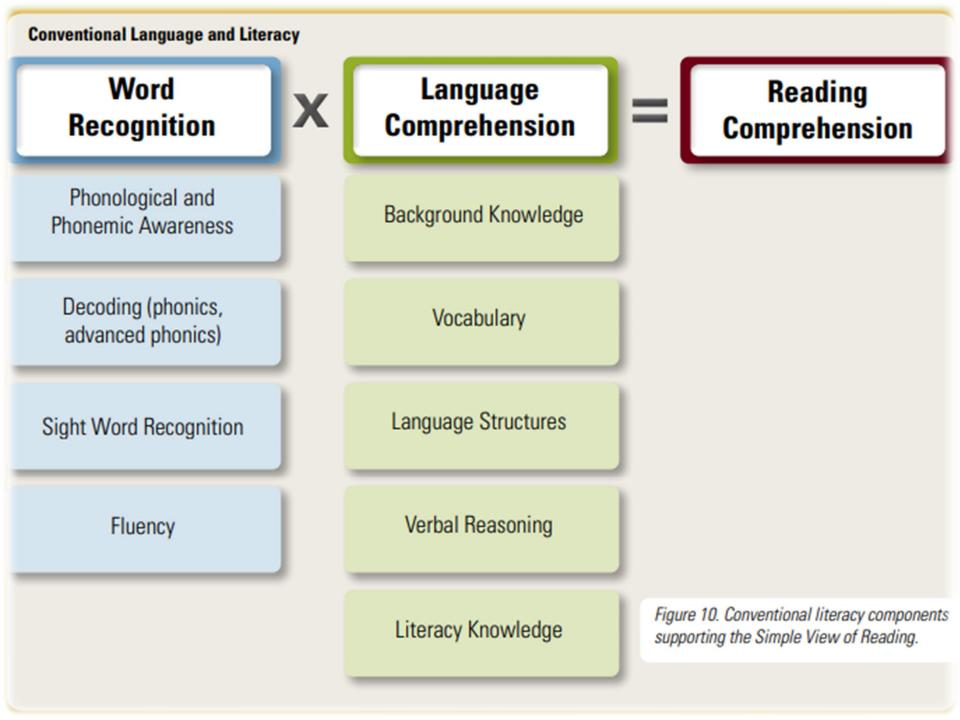


Simple View of Reading

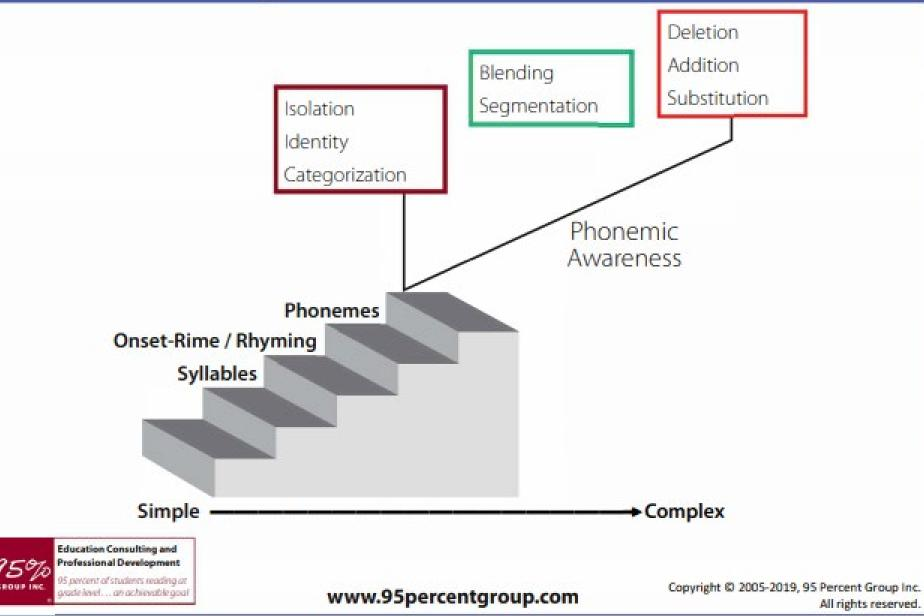
THE MANY STRANDS THAT ARE WOVEN INTO SKILLED READING LANGUAGE COMPREHENSION BACKGROUND KNOWLEDGE (facts, concepts, etc.) SKILLED READING: VOCABULARY increasingly (breadth, precision, links, etc.) Fluent execution and strategic coordination of word LANGUAGE STRUCTURES recognition and text (syntax, semantics, etc.) comprehension. VERBAL REASONING (inference, metaphor, etc.) LITERACY KNOWLEDGE (print concepts, genres, etc.) WORD RECOGNITION PHONOLOGICAL AWARENESS Guuna increasingly (syllables, phonemes, etc.) automatic DECODING (alphabetic principle, spelling-sound correspondences) SIGHT RECOGNITION (of familiar words)

From Scarborough's "Rope" Model in *Handbook of Early Literacy Research*, Volume 1, Susan B. Neuman and David K. Dickinson, 2001.





95 Percent Group's Basic Phonological Awareness Continuum



Phonological Awareness Checklist

At our school site, we:

1. Provide brief daily practice

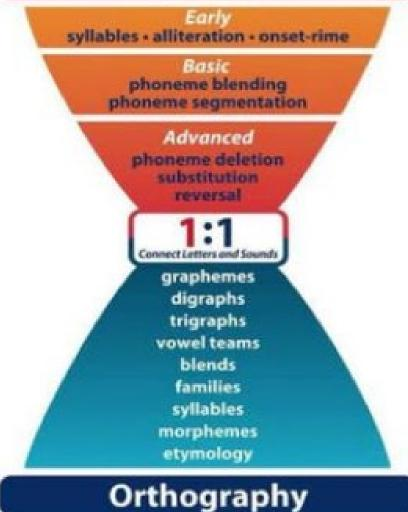
2. Model the sounds

3.Provide explicit and systematic phonological awareness instruction

4.Use concrete materials and hand motions when initially teaching the skill

5.Teach the entire progression of phonological awareness skills





Tolman's Hourglass Figure · drcaroltolman@gmail.com

www.drcaroltolman.com

Phonics Checklist

At our school site, we:

1.Follow a logical scope and sequence for phonics instruction (sequential)

2. Explicitly teach phonics skills including decoding multisyllabic words

- 3. Provide systematic phonics instruction
- 4. Provide many opportunities for practice including:
 - phoneme-grapheme mapping
 - writing words, phrases, and sentences
 - reading decodable text

5. Teach syllable types and morphology

Common	Academic	Content-Specific
(Tier 1)	(Tier 2)	(Tier 3)
Basic words used often in everyday conversation	More complex, frequently occurring words in academic settings	Highly specialized words that are related to a specific discipline

Beck, 2013

3 Levels (Tiers) of Vocabulary

Vocabulary Instructional Routine

Step 1: Introduce the word's pronunciation.

Step 2: Introduce the word's meaning.

Step 3: Illustrate the word with examples.

(and non-examples when helpful)

Step 4: Check students' understanding.

Anita Archer, 2011

Vocabulary Checklist



At our school site, we:

1.Use high quality classroom language.

2. Consistently use academic vocabulary.

3.Read narrative and informative readalouds in the primary grades.


4. Promote wide independent reading.

5. Teach word learning strategies: context clues, morphemes [prefixes, suffixes, base words], resources [dictionary, thesaurus, on-line]

6. Explicitly teach critical vocabulary terms.

Anita Archer, 2020

Fluency Checklist



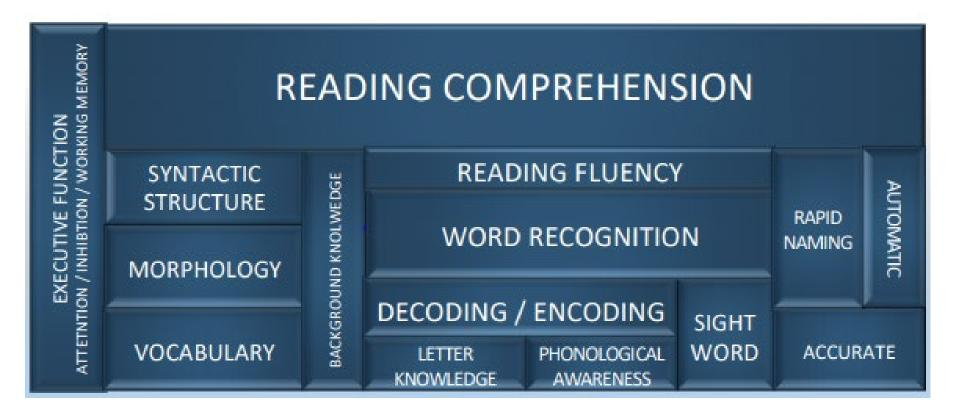
At our school site, we:

1.Teach foundation skills to ALL students to mastery. (Print skills, phonemic awareness, letter-sound associations, decoding, sight words, fluency)

2.Provide extensive reading practice: Echo reading, Choral reading, Partner reading, Phrase reading

3. Focus on building accuracy, automaticity, and expression.

4. Focus K-1 fluency on automatically naming letters and sounds, blending and segmenting3, 4, and 5 phoneme words orally, decoding cvc words and reading decodable text.

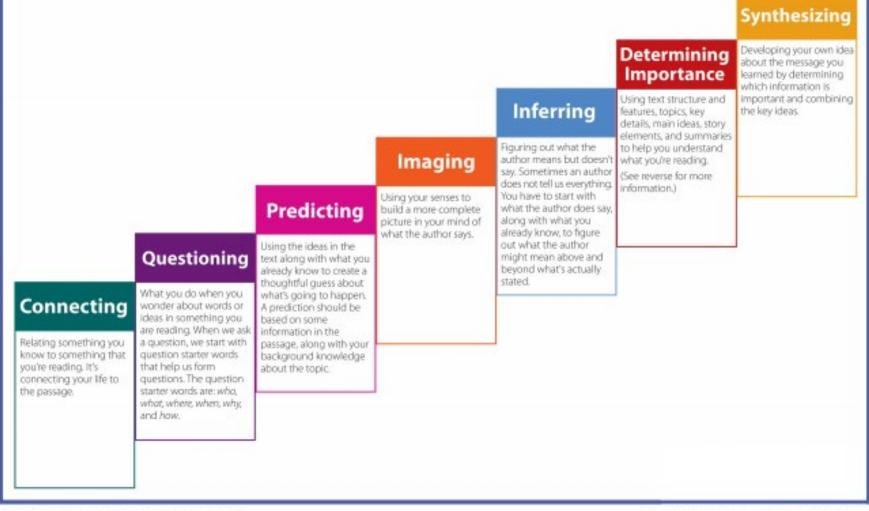


The Foundation On Which Comprehension Is Built

Timothy Odegard, Plain Talk 2020



Comprehension Process Continuum, Elementary Version



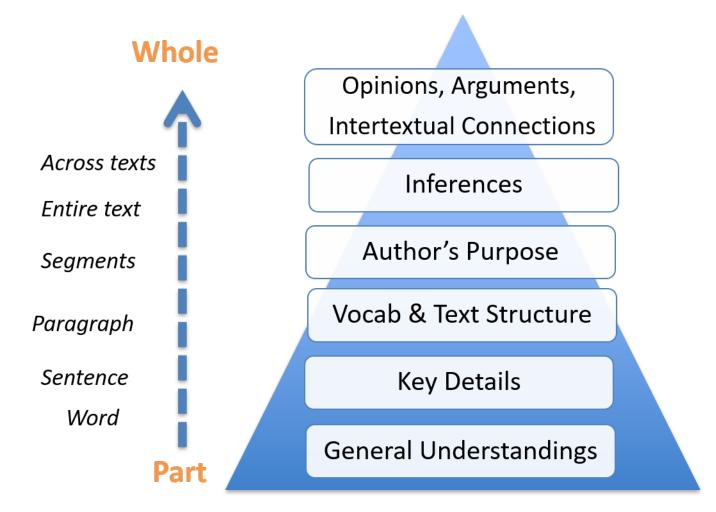
Copyright © 2014, 95 Percent Group Inc. All rights reserved.

95%

GROUP INC.

Comprehension Process Continuum (WEB DOWNLOAD) www.95percentgroup.com

Progression of Text-dependent Questions



Comprehension Checklist

At our school site, we:

1.Ask questions on **critical content** as we read books to students.

2.Ask **text-dependent questions** as students are reading text.

3.Have students **generate questions** on passages.

4. Teach text features, both narrative and informative.

5.Use **retrieval practice** procedures to review content.

6.Have students **write in response to passages**.

Anita Archer, 2020

Writing



Writing—the ability to communicate one's ideas effectively through written/printed words



Writing is important in its own right



Emphasis is on the value that writing has to reading achievement

Writing About Text

Modeling

Summarizing

Analysis/Critique

Synthesis

Writing Checklist

At our school site, we:

1.Handwriting is incorporated in the early grades

2. Tie word and spelling writing to the phonics lessons

3.Write in response to text

4. Connect language development to writing

5.Incorporate daily options for writing short and longer writing pieces

6.Have a scope and sequence of foundational skill development

Explore the Tools to Examine What to Teach



Pathway to a School-wide Reading Model

Ohio's	MIBLSI R-TFI	MIBLSI R-TFI Companion	Tier 1 Coaching Questions	Theoretical Models	Next Steps
Literacy Pathway Three Stops with the largest impact on literacy	Corresponding Items	Items		and Other Tools	What will you commit to action from this learning
Amount of Instruction	Item 1.7 (Adequate time) Your Score	1.7 Tackling the Schoolwide Reading Schedule	 1.7 How many minutes should be devoted to an uninterrupted reading block? 1.7 Why 90 minutes? Is this enough? 1.7 Currently, how much time is devoted in our Tier 1 reading block to teach Phonemic Awareness? 1.7 Is time a barrier for our district/building? 1.7 Is time a barrier for our district/building? 1.7 Is time a barrier for our district/building? 1.7 Is time a barrier to reading time to devote to reading instruction, how will time be found? How can we assist in removing barriers in terms of time? 1.7 Is there other barriers we need to address? 1.7 Is there "Bell to Bell" teaching in every classroom? 1.7 Are there interruptions such as classroom management concerns, disrupting teaching and learning? 2.7 Is there an such with excessive student absences? 	Changing Emphasis of Reading Language & Literacy Development Continuum Reading block schedule	
What to Teach	Item 1.6 (Selection procedure) Your Score Item 1.8 (Developed School-wide Reading Plan) Your Score Item 1.9 (TBT uses Grade-level Instructional Plans) Your Score Item 1.12 (Written guidelines for core reading program) Your Score	1.6 Effective Innovation Review and Selection Process 1.6 Core Reading Curriculum Review Process 1.6 A Consumer's Guide to Analyzing a Core Reading program Grade K-3: A Critical Elements Analysis August 2006, University of Oregon 1.8 School-wide Reading Plan Example 1.9 Grade-Level Instructional Plan Example 1.9 Grade-Level Instructional Plan through TBTs example 1.12 Foundational Reading Skills Heggerty Phonemic Awareness Curriculum (Skill)	 1.6 What is the agreed upon procedure to select evidence-based reading materials for Tier 1 Core reading instruction? 1.8 Does a School-wide Reading Plan exist? 1.9 Do TBTs use agreed upon instructional plans? 1.12 What are the agreed upon written guidelines for core reading instruction? 1.8 & 1.9 Are the agreed upon written guidelines for core reading instruction? 1.8 & 1.9 Are the 5 Big ideas of Reading (foundational skills) covered in every classroom? 1.12 Are the academic content standards taught? Extended standards? Are we supporting all learners to grow in their language and literacy skills? 1.12 For phonemic awareness, are we explicitly teaching one subskill at a time? 1.12 How do theoretical models (e.g. Simple View; Scarborough's Reading Rope etc.) align with what we are observing in all our classrooms? 1.16 & 1.12 How have the models been used in the development of curriculum, purchasing of materials, instructional practices and assessment practices? 1.16 & 1.12 In selecting materials and/or programs, are opportunities provided for PD and on-going technical assistance? 	 Phonemic Awareness Development <u>Levels</u>. (Umbrella; Hourglass; & Ehri's Phases graphics) Changing Emphasis of the Big Ideas of Reading Language and Literacy Development Continuum Simple View of Reading Scarborough's Reading Rope 	



orting Reference Documents: Ohio Department of Education, Ohio's Literacy Pathway; Dr. Timothy Shanahan, Literacy Pyramid; and MIBLSI Reading Tiered Fidelity Invent "Note: It is understood that the Leadership is foundational of a strong literacy model and Ohio's Literacy Pathway is mindful of diverse learners throughout each stop along the journey.



Case Study Application

Which What to Teach tools would you utilize in this scenario?



Amount of Instruction





Why Amount of Instruction?

Research suggests that amount of instruction is the single most important alterable determinant of learning

Systems Support of Amount of Instruction

- District leaders should communicate to building leadership and ensure all schools have schedules that allocate at least 90 minutes of core reading instruction daily.
- District leaders should communicate to building leadership and ensure all students are **receiving** at least 90 minutes of core reading instruction daily

Explore the Tools to Examine Amount of Instruction



Pathway to a School-wide Reading Model

Ohio's	MIBLSI R-TFI	MIBLSI R-TFI Companion	Tier 1 Coaching Questions	Theoretical Models	Next Steps
Literacy Pathway Three Stops with the largest impact on literacy	Corresponding Items	Items		and Other Tools	What will you commit ta action from this learning:
Amount of Instruction	Item 1.7 (Adequate time) Your Score	1.7 Tackling the Schoolwide Reading Schedule	 1.7 How many minutes should be devoted to an uninterrupted reading block? 1.7 Why 90 minutes? Is this enough? 1.7 Currently, how much time is devoted in our Tier 1 reading block to teach Phonemic Awareness? 1.7 Is time a barrier for our district/building? 1.7 If we do not have enough time to devote to reading instruction, how will time be found? How can we assist in removing barriers in terms of time? 1.7 Are there other barriers we need to address? 1.7 Is there "Bell to Bell" teaching in every classroom? 1.7 Are there interruptions such as classroom management concerns, disrupting teaching and learning? 	Changing Emphasis of Reading Language & Literacy Development Continuum Reading block schedule	
What to Teach	Item 1.6 (Selection procedure) Your Score Item 1.8 (Developed School-wide Reading Plan) Your Score Item 1.9 (TBT uses Grade-level Instructional Plans) Your Score Item 1.12 (Written guidelines for core reading program) Your Score	1.6 Effective Innovation Review and Selection Process 1.6 Core Reading Curriculum Review Process 1.6 A Consumer's Guide to Analyzing a Core Reading program Grade K-3: A Critical Elements Analysis August 2006, University of Oregon 1.8 School-wide Reading Plan Example 1.9 Grade-Level Instructional Plan Example 1.9 Grade-Level Instructional Plan through TBTs example 1.12 Foundational Reading Skills Heggerty Phonemic Awareness Curriculum (Skill)	 1.7 Is there an issue with excessive student absences? 1.6 What is the agreed upon procedure to select evidence-based reading materials for Tier 1 Core reading instruction? 1.8 Does a School-wide Reading Plan exist? 1.9 Do TBTs use agreed upon instructional plans? 1.12 What are the agreed upon written guidelines for core reading instruction? 1.8 & 1.9 Are the 5 Big ideas of Reading (foundational skills) covered in every classroom? 1.12 Are the academic content standards taught? Extended standards? Are we supporting all learners to grow in their language and literacy skills? 1.12 How do theoretical models (e.g. Simple View; Scarborough's Reading Rope etc.) align with what we are observing in all our classrooms? 1.16 & 1.12 How have the models been used in the development of curriculum, purchasing of materials, instructional practices and assessment practices? 1.16 & 1.12 In selecting materials and/or programs, are opportunities provided for PD and on-going technical assistance? 	 Phonemic Awareness Development <u>Levels</u>. (Umbrella; Hourglass; & Ehri's Phases graphics) Changing Emphasis of the Big Ideas of Reading Language and Literacy Development Continuum Simple View of Reading Scarborough's Reading Rope 	



orting Reference Documents: Ohio Department of Education, Ohio's Literacy Pathway; Dr. Timothy Shanahan, Literacy Pyramid; and MIBLSI Reading Tiered Fidelity Invent "Note: It is understood that the Leadership is foundational of a strong literacy model and Ohio's Literacy Pathway is mindful of diverse learners throughout each stop along the journey.



Case Study Application: Amount of Instruction

Which Amount of Instruction tools would you utilize in this scenario?




ประเทรร์แกะ.com

Quality of Instruction




Elements of Explicit Instruction



- Focus instruction on critical content
- Sequence skills logically
- Break down complex skills and strategies into smaller instructional units
- Design organized and focused lessons
- Begin lesson with a clear statement of the lesson's goals and your expectations
- Review prior skills and knowledge before beginning instruction
- Provide step-by-step demonstrations
- Use clear and concise language:

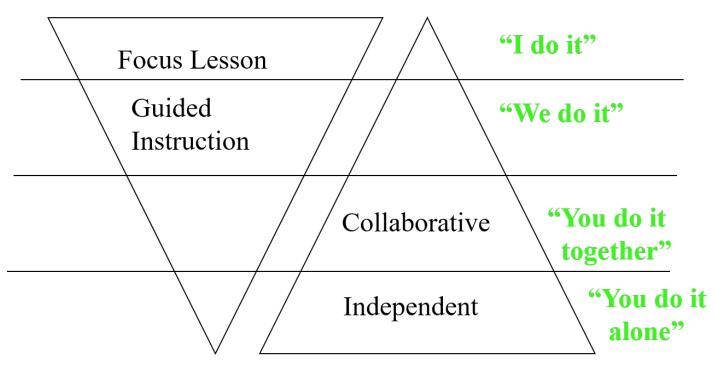
Elements of Explicit Instruction (continued)



- Provide an adequate range of examples and nonexamples
- Provide guided and supported practice
- Require frequent responses
- Monitor student performance closely
- Provide immediate affirmative and corrective feedback
- Deliver the lesson at a brisk pace
- Help students organize knowledge
- Provide distributed and cumulative practice

A Structure for Instruction that Works

TEACHER RESPONSIBILITY



STUDENT RESPONSIBILITY

Fisher & Fry, www.fisherandfrey.com

Explore the Tools to Examine Quality of Instruction



Pathway to a School-wide Reading Model

Ohio's	MIBLSI R-TFI	MIBLSI R-TFI Companion	Tier 1 Coaching Questions	Theoretical Models	Next Steps
Literacy Pathway Three Stops with the largest impact on literacy	Corresponding Items	Items		and Other Tools	What will you commit to action from this learning
Amount of Instruction	Item 1.7 (Adequate time) Your Score	1.7 Tackling the Schoolwide Reading Schedule	 1.7 How many minutes should be devoted to an uninterrupted reading block? 1.7 Why 90 minutes? Is this enough? 1.7 Currently, how much time is devoted in our Tier 1 reading block to teach Phonemic Awareness? 1.7 Is time a barrier for our district/building? 1.7 Is time a barrier for our district/building? 1.7 If we do not have enough time to devote to reading instruction, how will time be found? How can we assist in removing barriers in terms of time? 1.7 Are there other barriers we need to address? 1.7 Is there "Bell to Bell" teaching in every classroom? 1.7 Are there interruptions such as classroom management concerns, disrupting teaching and learning? 	Changing Emphasis of Reading Language & Literacy Development Continuum Reading block schedule	
What to Teach	Item 1.6 (Selection procedure) Your Score Item 1.8 (Developed School-wide Reading Plan) Your Score Item 1.9 (TBT uses Grade-level Instructional Plans) Your Score Item 1.12 (Written guidelines for core reading program) Your Score	 1.6 Effective Innovation Review and Selection Process 1.6 Core Reading Curriculum Review Process 1.6 A Consumer's Guide to Analyzing a Core Reading program Grade K-3: A Critical Elements Analysis August 2006, University of Oregon 1.8 School-wide Reading Plan Example 1.9 Grade-Level Instructional Plan Example 1.9 Grade-Level Instructional Plan through TBTs example 1.12 Foundational Reading Skills Heggerty Phonemic Awareness Curriculum (Skill) 	 1.7 Is there an issue with excessive student absences? 1.6 What is the agreed upon procedure to select evidence-based reading materials for Tier 1 Core reading instruction? 1.8 Does a School-wide Reading Plan exist? 1.9 Do TBTs use agreed upon instructional plans? 1.12 What are the agreed upon written guidelines for core reading instruction? 1.8 & 1.9 Are the 5 Big ideas of Reading (foundational skills) covered in every classroom? 1.12 Are the academic content standards taught? Extended standards? Are we supporting all learners to grow in their language and literacy skills? 1.12 How do theoretical models (e.g. Simple View; Scarborough's Reading Rope etc.) align with what we are observing in all our classrooms? 1.16 & 1.12 How have the models been used in the development of curriculum, purchasing of materials, instructional practices and assessment practices? 1.16 & 1.12 In selecting materials and/or programs, are opportunities provided for PD and on-going technical assistance? 	 Phonemic Awareness Development Levels. (Umbrella; Hourglass; & Ehri's Phases graphics) Changing Emphasis of the Big Ideas of Reading Language and Literacy Development Continuum Simple View of Reading Scarborough's Reading Rope 	



orting Reference Documents: Ohio Department of Education, Ohio's Literacy Pathway; Dr. Timothy Shanahan, Literacy Pyramid; and MIBLSI Reading Tiered Fidelity Invent "Note: It is understood that the Leadership is foundational of a strong literacy model and Ohio's Literacy Pathway is mindful of diverse learners throughout each stop along the journey.



Case Study Application: Quality of Instruction

Which Quality of Instruction tools would you utilize in this scenario?




ປາແບບາວງານແອງ

Instructional Materials



Instructional Material Critical Elements



Critical Elements to Review

- Alignment to Big Ideas of Reading
- Explicit instructional routines
- Extension and remediation supports
- English Language Learner supports
- District resources to purchase program components (short and long term)
- Availability of professional learning to understand the program components and from high-quality implementers for on-going technical assistance

Instructional Material Pre-Corrects

Core Reading Curriculum Pre-Corrects

- The perfect program does not exist
- The data will drive what program elements need to be considered over others
- Core reading programs include more than what is necessary
- Choosing the program is only half the battle
- All program publishers will reference curriculum standards and research but not all programs are created equal

Phonemic Awareness Red Flags

- Program does not distinguish between phonemic awareness and phonics
- Lessons and tasks include letters
- Students are prompted to respond with letter names, not sounds



More Phonemic Awareness Red Flags

- Program only teaches rhyming and matching initial consonant sounds in words
- Program teaches a letter a week and incidentally tells children that the letter makes a certain sound
- Instructs teachers to avoid breaking words into their parts



Phonics Basic Decoding Red Flags

- Program does not distinguish between phonemic awareness and phonics
- Not enough opportunities for practice
- Program moves too quickly without time for students to master skill
- Does not use decodable texts and instead uses leveled texts

Phonics Decoding Red Flags

- Phonics instruction ends before longer, more complex words are included
- Program provides practice in patterns not yet taught
- Teacher-made mini lessons to address student errors

Phonics Advanced Decoding Red Flags

- Phonics instruction ends before multisyllabic words are included
- Not enough opportunity for practice
- Word study does not include a systematic scope and sequence

Vocabulary Red Flags

- Using the dictionary to look up words
- Copying words or definitions multiple times
- Teacher not using/modeling rich language in conversations and instruction with students



Comprehension Red Flags

- Teacher modeling (thinking aloud) is the primary instructional strategy
- Instruction is all activity oriented
- Not enough time for students to orally process comprehension
- Focus only individual pieces of literature, as opposed to the process of comprehending text
- Students are asked to read too many texts in a short period of time

Fluency Red Flags

- Focus is on speed of reading (as opposed to accuracy, automaticity, and expression)
- Uses fluency-building activities as comprehensive reading instruction
- Instruction focuses on the "words read per minute" measure
- Reading passages too early in the curriculum in kindergarten and first grade

Explore the Tools to Examine Instructional Materials



Pathway to a School-wide Reading Model

Ohio's	MIBLSI R-TFI	MIBLSI R-TFI Companion	Tier 1 Coaching Questions	Theoretical Models	Next Steps
Literacy Pathway Three Stops with the largest impact on literacy	Corresponding Items	Items		and Other Tools	What will you commit to action from this learning
Amount of Instruction	Item 1.7 (Adequate time) Your Score	1.7 Tackling the Schoolwide Reading Schedule	 1.7 How many minutes should be devoted to an uninterrupted reading block? 1.7 Why 90 minutes? Is this enough? 1.7 Currently, how much time is devoted in our Tier 1 reading block to teach Phonemic Awareness? 1.7 Is time a barrier for our district/building? 1.7 If we do not have enough time to devote to reading instruction, how will time be found? How can we assist in removing barriers in terms of time? 1.7 Are there other barriers we need to address? 1.7 Is there "Bell to Bell" teaching in every classroom? 1.7 Are there interruptions such as classroom management concerns, disrupting teaching and learning? 	Changing Emphasis of Reading Language & Literacy Development Continuum Reading block schedule	
What to Teach	Item 1.6 (Selection procedure) Your Score Item 1.8 (Developed School-wide Reading Plan) Your Score Item 1.9 (TBT uses Grade-level Instructional Plans) Your Score Item 1.12 (Written guidelines for core reading program) Your Score	1.6 Effective Innovation Review and Selection Process 1.6 Core Reading Curriculum Review Process 1.6 A Consumer's Guide to Analyzing a Core Reading program Grade K-3: A Critical Elements Analysis August 2005, University of Oregon 1.8 School-wide Reading Plan Example 1.9 Grade-Level Instructional Plan Example 1.9 Grade-Level Instructional Plan through TBTs example 1.12 Foundational Reading Skills Heggerty Phonemic Awareness Curriculum (Skill)	 1.7 Is there an issue with excessive student absences? 1.6 What is the agreed upon procedure to select evidence-based reading materials for Tier 1 Core reading instruction? 1.8 Does a School-wide Reading Plan exist? 1.9 Do TBTs use agreed upon instructional plans? 1.12 What are the agreed upon written guidelines for core reading instruction? 1.8 & 1.9 Are the 5 Big ideas of Reading (foundational skills) covered in every classroom? 1.12 Are the acdemic content standards taught? Extended standards? Are we supporting all learners to grow in their language and literacy skills? 1.12 For phonemic awareness, are we explicitly teaching one subskill at a time? 1.12 How do theoretical models (e.g. Simple View; Scarborough's Reading Rope etc.) align with what we are observing in all our classrooms? 1.16 & 1.12 How have the models been used in the development of curriculum, purchasing of materials, instructional practices and assessment practices? 1.16 & 1.12 In selecting materials and/or programs, are opportunities provided for PD and on-going technical assistance? 	 Phonemic Awareness Development Levels. [Umbrella; Hourglass; & Ehri's Phases graphics] Changing Emphasis of the Big Ideas of Reading Language and Literacy Development Continuum Simple View of Reading Scarborough's Reading Rope 	



orting Reference Documents: Ohio Department of Education, Ohio's Literacy Pathway; Dr. Timothy Shanahan, Literacy Pyramid; and MIBLSI Reading Tiered Fidelity Inven "Note: It is understood that the Leadership is foundational of a strong literacy model and Ohio's Literacy Pathway is mindful of diverse learners throughout each stop along the journey.



Case Study Application: Instructional Materials

Which Instructional Material tools would you utilize in this scenario?



Assessment



Changing Emphasis of the Five Components

Component	PreK	К		1 st	2 nd	3 rd	4 th	5 th & Beyond
<u>PHONEMIC</u> <u>AWARENESS</u>	<u>Rhyming,</u> <u>Alliteration,</u> <u>Blending &</u> <u>Segmenting</u>	Blend & Segment FSF PSF		<u>Phonen</u>	noneme Analysis: Addition, Deletion & Substitution; Spelling Dictation			
PHONICS		Sounds & Ba Phonics NWF	'		Multisyllabic & Word Study			
FLUENCY		Sounds & Words Words & Connected Text DORF WCPM			Connec	ted Text		
VOCABULARY	Speaking & Listening	Speaking/Listening		Listening, Rea Writing	-		& Writing \ <mark>ZE</mark>	
COMPREHENSION	Speaking & Listening	Speaking/Listening		ng	Listening Rea Writing	-		& Writing \ <mark>ZE</mark>

Root Cause Analysis

 Because they did not receive adequate or enough instruction in Kindergarten in phonemic awareness
 Because the Kindergarten teachers were only incidentally teaching phonemic awareness skills.
· Descuse the K too show slid not reactive training on the
 Because the K teachers did not receive training on the evidence-based curriculum the district adopted two years ago for phonological awareness.
 Because when the curriculum was adopted, a reading specialist was trained to train on the curriculum, but she has since left the district

Explore the Tools to Examine Assessment



Pathway to a School-wide Reading Model

Ohio's	MIBLSI R-TFI	MIBLSI R-TFI Companion	Tier 1 Coaching Questions	Theoretical Models	Next Steps
Literacy Pathway Three Stops with the largest impact on literacy	Corresponding Items	Items		and Other Tools	What will you commit to action from this learning
Amount of Instruction	Item 1.7 (Adequate time) Your Score	1.7 Tackling the Schoolwide Reading Schedule	 1.7 How many minutes should be devoted to an uninterrupted reading block? 1.7 Why 90 minutes? Is this enough? 1.7 Currently, how much time is devoted in our Tier 1 reading block to teach Phonemic Awareness? 1.7 Is time a barrier for our district/building? 1.7 Is time a barrier for our district/building? 1.7 Is time a barrier for our district/building? 1.7 Is time a barrier to reading time to devote to reading instruction, how will time be found? How can we assist in removing barriers in terms of time? 1.7 Is there other barriers we need to address? 1.7 Is there "Bell to Bell" teaching in every classroom? 1.7 Are there interruptions such as classroom management concerns, disrupting teaching and learning? 2.7 Is there an such with excessive student absences? 	Changing Emphasis of Reading Language & Literacy Development Continuum Reading block schedule	
What to Teach	Item 1.6 (Selection procedure) Your Score Item 1.8 (Developed School-wide Reading Plan) Your Score Item 1.9 (TBT uses Grade-level Instructional Plans) Your Score Item 1.12 (Written guidelines for core reading program) Your Score	1.6 Effective Innovation Review and Selection Process 1.6 Core Reading Curriculum Review Process 1.6 A Consumer's Guide to Analyzing a Core Reading program Grade K-3: A Critical Elements Analysis August 2006, University of Oregon 1.8 School-wide Reading Plan Example 1.9 Grade-Level Instructional Plan Example 1.9 Grade-Level Instructional Plan through TBTs example 1.12 Foundational Reading Skills Heggerty Phonemic Awareness Curriculum (Skill)	 1.6 What is the agreed upon procedure to select evidence-based reading materials for Tier 1 Core reading instruction? 1.8 Does a School-wide Reading Plan exist? 1.9 Do TBTs use agreed upon instructional plans? 1.12 What are the agreed upon written guidelines for core reading instruction? 1.8 & 1.9 Are the agreed upon written guidelines for core reading instruction? 1.8 & 1.9 Are the 5 Big ideas of Reading (foundational skills) covered in every classroom? 1.12 Are the academic content standards taught? Extended standards? Are we supporting all learners to grow in their language and literacy skills? 1.12 For phonemic awareness, are we explicitly teaching one subskill at a time? 1.12 How do theoretical models (e.g. Simple View; Scarborough's Reading Rope etc.) align with what we are observing in all our classrooms? 1.16 & 1.12 How have the models been used in the development of curriculum, purchasing of materials, instructional practices and assessment practices? 1.16 & 1.12 In selecting materials and/or programs, are opportunities provided for PD and on-going technical assistance? 	 Phonemic Awareness Development <u>Levels</u>. (Umbrella; Hourglass; & Ehri's Phases graphics) Changing Emphasis of the Big Ideas of Reading Language and Literacy Development Continuum Simple View of Reading Scarborough's Reading Rope 	



orting Reference Documents: Ohio Department of Education, Ohio's Literacy Pathway; Dr. Timothy Shanahan, Literacy Pyramid; and MIBLSI Reading Tiered Fidelity Invert "Note: It is understood that the Leadership is foundational of a strong literacy model and Ohio's Literacy Pathway is mindful of diverse learners throughout each stop along the journey.



Case Study Application: Assessment

Which Assessment tools would you utilize in this scenario?



ประเทรร์แกะ.com

Areas Addressed Within Tier 2 & 3 ofthe RTFI



Leadership



Professional Development



Assessment



Targeted Interventions



Families



Acknowledgments

• 95% Group

- MIBLSI
- Doug Fisher & Nancy Fry
- Tim Shanahan
- Timothy Odegard
- Dr. Carol Tolman
- Anita Archer
- Mike Schmoker
- REL Southwest



Beth Rice brice@sst15.org

Elizabeth Fessel elizabeth.fessel@hcesc.org