WELCOME TO THE 2024 SUMMER SUMMIT!

BE ON THE LOOKOUT FOR OUR COMMUNICATION THROUGHOUT THE SUMMER

BI-WEEKLY ITEMS OF

Special Summer Food Service Program (SFSP) Items of Interest – Week of November 27-December 1:

INTEREST

Ohio Ed Updates <updates@subscription.education.ohio.gov>

(EMAIL FROM OHIO ED

CRRS SPLASH PAGE



Summer Food Service Program (SFSP) Message Board

Updated: June 13, 2022



incements

Register Now! 2024 Summer Summit: Celebrate the Plate: Registration is open for the annual Summer Summit gathering. This event brings together past and future summer program sponsors, along with community partners, for a day of specialized training and networking to elevate the administration and delivery of the summer meal programs so that every Ohio child can access a healthy summer meal.

- When: February 5, 2024
- Time: 9:00 a.m. 3:30 p.m.
- Where: Quest Conference Center; 9200 Worthington Road Suite 400 Westerville, OH 43082

visit the registration page to register for the event and view the sessions offered.



MEAL COUNTING AND CLAIMING

Taking accurate point of service meal counts.

RICHARD WATSON

Education Program Specialist

D: 614.204.0624

Richard.Watson@education.ohio.gov





WHAT CAN BE CLAIMED










Meal Pattern

Eligible Child

On Site

Approved Meals and Times

POINT OF SERVICE



Meals MUST be counted at the Point of Service!!!

Meals claimed by delivery slips, subtracting the amount of leftover meals, or using attendance sheets will be disallowed.





PAPER MEAL COUNT FORM

MANAGING THE MEAL SERVICE

SUMMER FOOD SERVICE PROGRAM

Sample Daily Meal Count Form

Site	Site Name:Meal Type														Гуре (circle) : В L SN SU									
Addı	ress:											Telephone:												
Supe	erviso	r's Na	me: _									[Deliver	y Tim	e:		Da	ite:	/_	/				
Mea	ls rec	eived/	prepa	red	+	Meals	availa	able fr	om pre	evious o	day	=.		_ (Tot	al mea	als ava	ilable)			[1]			
First	t Meal	s Serv	ed to	Childre	en (cro	ss off r	numbe	er as e	ach ch	ild rece	eives a ı	meal):												
ر س	2	<i>~</i> .	<i>.</i>	<i>_</i>	-6	7	8	9	10	11	12	13	14	15	16	17	18	19	20					
21	22	23	24	25	26	27	28	29	30	31	32	33	34	35	36	37	38	39	40					
41	42	43	44	45	46	47	48	49	50	51	52	53	54	55	56	57	58	59	60					
61	62	63	64	65	66	67	68	69	70	71	72	73	74	75	76	77	78	79	80					
81	82	83	84	85	86	87	88	89	90	91	92	93	94	95	96	97	98	99	100					
101	102	103	104	105	106	107	108	109	110	111	112	113	114	115	116	117	118	119	120					
121	122	123	124	125	126	127	128	129	130	131	132	133	134	135	136	137	138	139	140					
141	142	143	144	145	146	147	148	149	150															

SUMMER FOOD SERVICE PROGRAM

Sample Daily Meal Count Form

atent		6		1.	252	0.	1/								_	000000				
						Par					Meal 1	Type (ci	ircle):							
Addr	055:	23	6	Par	K.	Stre	et								Teleph	one:_	21	0 - 5	555-1	12/2
Supe	rrvisor	's Na	me:	Sue	2 5	mit	h						Deliver	y Tim	e:/0	:00	an	ate: 6	0 120	2024
Mea	ls rece	ived/	ргера	red 50	ó.	Meals	avaita	able fr	om pre	rvious	day ([1]
First	Meat	s Serv	red to i	Chilidre	en (cre	ss off r	numbe	er as e	ach ch	ild rec	eives a	meal):								
2	×	x	N	8	do	1	8	1	25	w	18	K	11	15	W	N	18	18	26	
											M								w	
											82					57	58	59	60	
61	62	63	64	65	66	67	68	69	70	71	72	23	74	75	76	77	78	79	80	
81	82	83	84	85	86	87	88	89	90	91	92	93	94	95	96	97	98	99	100	
101	102	103	104	105	106	107	108	109	110	111	112	113	114	115	116	117	118	119	120	
121	122	123	124	125	126	127	128	129	130	131	137	133	134	135	136	137	138	139	140	
141	142	143	166	145	146	147	148	149	150											100
															Total F	irst M	leals -	+	56	[2]
			served			10								Tota	al Sec	and h	deals	+	Ø	[3]
_			5 6 o Prop					_						100	11 300	Olio I	10013			8.75
			5 6									-	Total	Progr	am A	dult N	Meals	+	Ø	[4]
			5 6									Tota	l non-	-Prog	ram /	Adult	Meal	s +	Ø	[5]
													тот	TAL M	EALS	SERVI	ED =		56	[6]
							. 1	lotal d	lamage	ed/inc	omplet	e/othe	r non-	reimt	oursat	ile me	als +			[7]
													-	Total	leftov	er me	als +		Ø	[8]
										Tota	at of ite	ms;				+ Item [9			8] = equal to ite	[9] em [1])
											e meals	were	served	E.						
-						9 10					5 ccurate	2								
							- HINGE			arra a					,					
	50	ul		Son	it	5								-	120	12	24	1		
Sig	inatur	0											Dat	to.						

LET'S PRACTICE!

SUMMER FOOD SERVICE PROGRAM

Sample Daily Meal Count Form

Site	Name		- UNS	shin	e f	ow	K				Meal	Type (c	ircle)	(B)	L S	in s	ŭ				
Add	ress.	2	36	Pa	ck	Str	ee f								Teleph	ione Q	2/6	-5	55-10	212	
Sup	erviso	er's Na	me:_	Su	5	nif	h						Delive	ry Tim	9.	00 a	M_Da	te:_[0121	120	24
Mea	ls rec	eived	/prepa	red	+	Meals	availa	able fr	om pr	evious c	fay			_ (To	tal me	als avi	silable	}			[1]
Firs	t Meal	s Serv	ved to	Childre	n (cre	ss off i	numbe	er as e	ach c	hild rece	ives a	meal):									
1	2	3	4	5	6	7	8	9	10	11	12	13	14	15	16	17	18	19	20		
21	22	23	2.4	25	26	27	28	29	30	31	32	33	34	35	36	37	38	39	40		
41	42	43	44	45	46	47	48	49	50	51	52	53	54	55	58	57	58	59	60		
61	62	63	64	65	66	67	68	69	70	71	72	73	74	75	76	77	78	79	80		
81	82	83	84	85	84	87	88	89	90	91	92	93	94	95	76	97	98	99	100		
101	102	103	104	105	106	107	108	109	110	111	112	113	114	115	116	117	118	119	120		
121	122	123	124	125	126 146	127	128	129	130	131	132	133	134	135	136	137	138	139	160		
		1744		142	1.40	197	140	142	130					9	Total F	irst M	eals+		91		[2]
Second 1		eats s	erved	to chile		10								Tota	ıl Sec	and M	eals		7		[3]
			Progr			10							atal I		am A	-0.000			2		0.00
-			non-P				_		-				otati	rogr	am A	autt M	ieats	*	-1		[4]
			5 6									Total	non-	Prog	ram A	dult !	Meals	+	Ø		[5]
													TOT	AL M	EALS !	SERVE	D =		100	0	[6]
							Te	otal da	amage	ed/inco	mplete	other	non-	reimb	ursab	le me	als +				[7]
													-	Total I	eftove	r mea	ls+				[8]
										Total	of iter	ns:			[6]	em [9]			B] = equal to it	[9 em [1]	
Num	ber of	additi	ional c	hildren	reque	esting	a mea	l after	all av	railable i	meals	were s	erved:								
	1000							-	-	4 15											
By s							nform	ation	is true	and acc	urate:						,				
-	n	u	0	m	N	Z								(0/0	21,	di	234	1		
Sign	lure												Date	e		-					

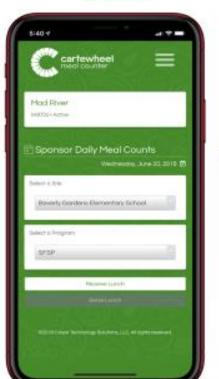
LET'S PRACTICE!

CARTWHEEL MEAL COUNTER

Typical SFSP Workflow



1. Count




2. Manage



3. Claim

The Reporting States		Tomas and a	
th Report Lawren	- ;		
th have beginned		-	o luin

BLOCK CLAIMING



Question and Review Block Claims







Sample Multi-Day Meal Count Form

5.00	Nam	-			_						Meu	Types	0.520	det-		L 1	N.	- 5	N/		
Art	Delts														Total	-					
Sup	el/to	or wh	iew.									_	miles	vie	-		_	hor		-	
De	10 m	esch.	en 12	De 14	med	ier.	ine:	2013	0												
100	ar de		ma	Act no	ocial)	Law.	d hea	and the	201												
				T	Sicilia receiv	ber st matrix					Limbe Years pe			nalia.	ile.				Total Medi Asidoble	-	91
600	omple	1.704	adec	-		760	55			- 2	12					100	100	200	790		
	at the	4	_							-							-			=	
	ab.			+				_	-	+	_					-	-	-	-	-	
Section	KA.		17.7154	1	40,00	0.40	1-0			1	100		180								
CN	dies	intro	and to	965, 0	/T ++1	riber e	16 da	it ma	dista	g lice	united t	igray	sind.	Na' e	ni Pri	helen					
	1			,		+			16	+1	10	10.	14	19		12	in.	74	-		
n	. 19	in	40	14	111	11	10	#8	-	91	-10.	10	100	**	-	- 10			4 40		
wt.	40		44	41	-	47	78	-	10	61	ш	10	34	30	100	12	18		1. 10		
	46		-	40	-	20			10.	21	111	74	10	10	174	-	-				
	0.1	+		41	-	43	-	-	40	-	47	40	-	-		40	-		100		
			-				-	-	٠.		Orda			45		600					23
										1000	-		-			1	-	_			
	Me	er Typ	100			mber vs. kos		120	dram	-4	Fetal Number of Children Served					ON-1		SK			
			Box	Sec.				TX		- 27	1.50					770				15.5	
		di Siri	5	-	-			18.		_					_	- 1					
	LAS Sec	per per	_	_	-		_	校	_	_					_	-				_	
	Lice							IX.													
	200	100		- 0	9.5			100	Sale	40	S. Oak	1333		1.00	- 1	San.	1.50		37.59.8	- 17	140
	Mes	el Pyl	4		(8)		Sherra.	gedic	score	Second	Whee's	WE-19	-	in the		601	44.6	elo	ver receip	-19	-
	(Lea	USE S	Shop	bOxx.	E											4				=:::	
		et des	6		-																
	200																				
	1509					_	_	_		_		_		_		_		_			_
											Total	of ter	me:						autotion expand		35
No.	100	de	Mary	all co	and the second	196.0	ektio	100	art of	er er	140000	e/tres	Mi A	e turn	. 10-	afe or		-		2000	
			5 4					-						-	-			-			
ly a	quiny		mer. 11									No.	et die	***	(aer	NTT 8	nd the	100	ew referen	ejon t	109
500	-														100	w.c					
-8	-	-													-	-					

COUNTING NON-CONGREGATE **MEALS**



HELPFUL TIPS!

- Train! Train! Train!
- Double check for accuracy
- Note unallowable meals BEFORE submitting claims
- If errors are discovered after the claim is submitted, you may adjust the claim



QUESTIONS?

EDUCATION.OHIO.GOV









Department of Education & Workforce

EDUCATION.OHIO.GOV