

Ohio's Diagnostic Assessments

GRADE 1 MATHEMATICS

Student Booklet SCREENER




Office of Curriculum and Assessment Copyright ©2013 by the Ohio Department of Education. All rights reserved.




Go to the next page

1. Here is a sun.



Here are clouds.



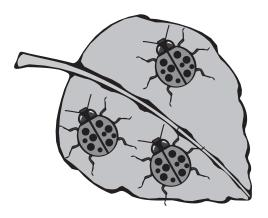
Circle the picture that shows the sun behind the clouds.

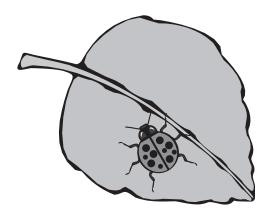






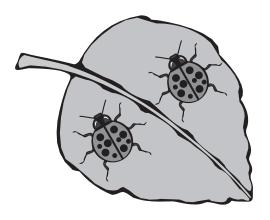
2. Here are two leaves with ladybugs on them.

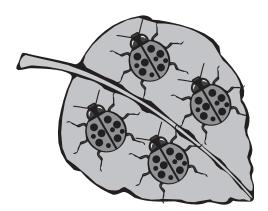




Circle the leaf with fewer ladybugs.


Here are two more leaves with ladybugs on them.






Circle the leaf with fewer ladybugs.

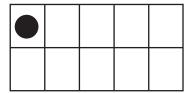
3.





How many toy cars are shown above? _____


4. Circle the group of blocks that shows the number 11.

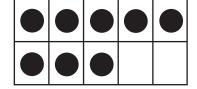















5. Circle the group that has the fewer coins.





Circle the group that has the fewer coins.





6. Circle the row of paper clips that is shorter.





| 7. | Kara has five stickers. Paco has three stickers. How many st do they have altogether? | | | | | |
|----|--|------------------------|--|--|--|--|
| | They now have | _ stickers altogether. | | | | |
| | Show your work. | | | | | |
| | | | | | | |
| | | | | | | |
| | | | | | | |
| | | | | | | |
| | | | | | | |
| | | | | | | |
| | | | | | | |

