

Ohio's Diagnostic Assessments

GRADE 2 MATHEMATICS

Student Booklet SCREENER

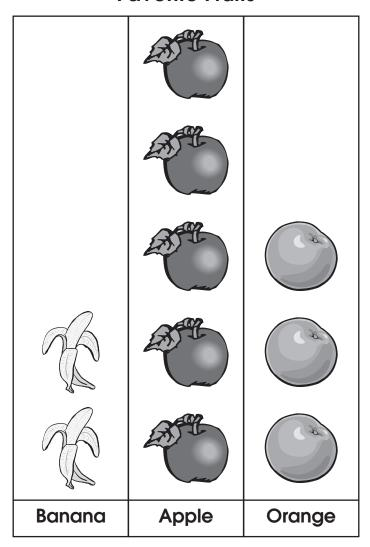


Office of Curriculum and Assessment Copyright ©2013 by the Ohio Department of Education. All rights reserved.




Go to the next page

Favorite Fruits



1. Circle the fruit that most students picked.







Banana

Apple

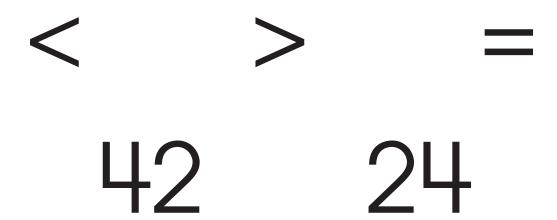
Orange

- 2. How many students chose banana as their favorite fruit?
- 3. How many students chose apple as their favorite fruit?
- 4. How many more children picked apples than oranges?

5. How many children in all put a picture of their favorite fruit on this chart?




6. Use one of these symbols to compare 42 and 24.




7. Circle the number that has more tens.

42 38

8. There are 11 fish in this fish tank.



Hank adds these 5 fish to the tank:




A. Write an equation that shows your thinking.

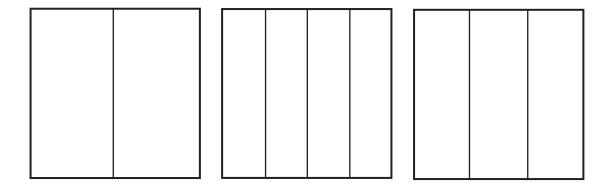
B. What will be the total number of fish in the tank?

9.	Henry needs to score 10 points to win a game. He has already scored 4 points.
	How many more points does Henry need?
	Show your thinking using pictures or an equation here.
	Henry needs more points.

10. Put an X on all of the triangles.



11. Put an X on the figure that is divided into 2 equal shares.



12.	Zora bought 12 apples. She needs 7 apples to bake a pie.
	How many apples will she have left after she bakes a pie?
	Show your thinking using pictures or an equation.
	Zora will have apples left.

	05						
13.	Start with 95 and count to	101.	Write	these	numbers	on the	lines



14. Here is a chart with some missing numbers. Fill in the missing numbers.

1	2	3	4	5	6	7	8	9	10
11	12	13	14	15	16	17	18	19	20
21	22	23	24	25	26	27	28	29	30
31	32	33	34	35	36	37	38	39	40
41	42	43	44	45	46	47	48	49	50
51	52	53	54	55	56	57	58	59	60
61	62	63	64	65	66	67	68	69	70
71	72	73	74	75	76	77	78	79	

